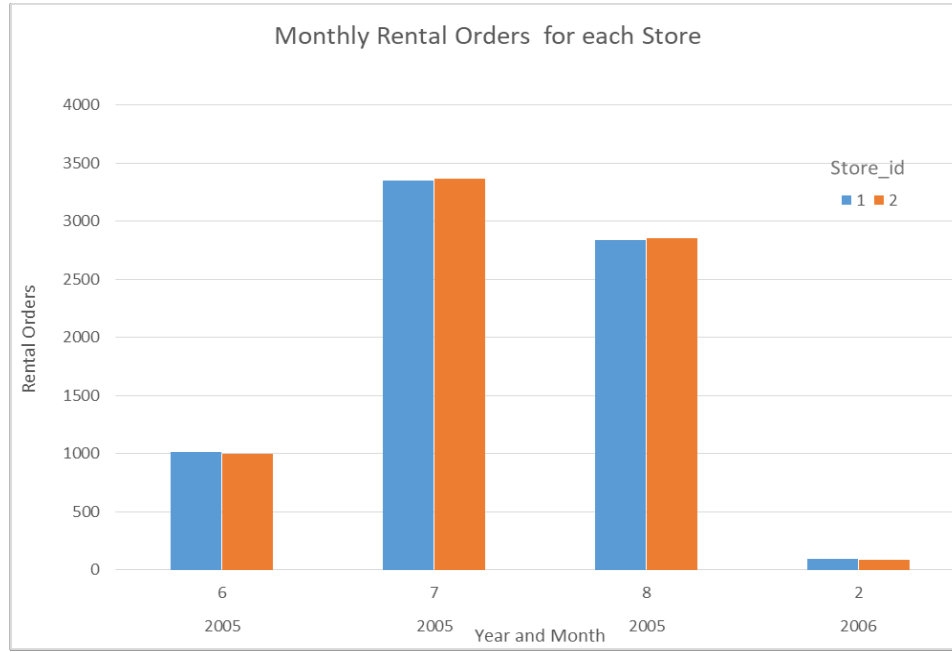


# Q1 Set#1: What is the preferred movie for families?

film_title	category_name	rental_count
Scalawag Duck	Music	32
Juggler Hardly	Animation	32
Zorro Ark	Comedy	31
Timberland Sky	Classics	31
Network Peak	Family	31
Rush Goodfellas	Family	31
Apache Divine	Family	31
Robbers loon	Children	31

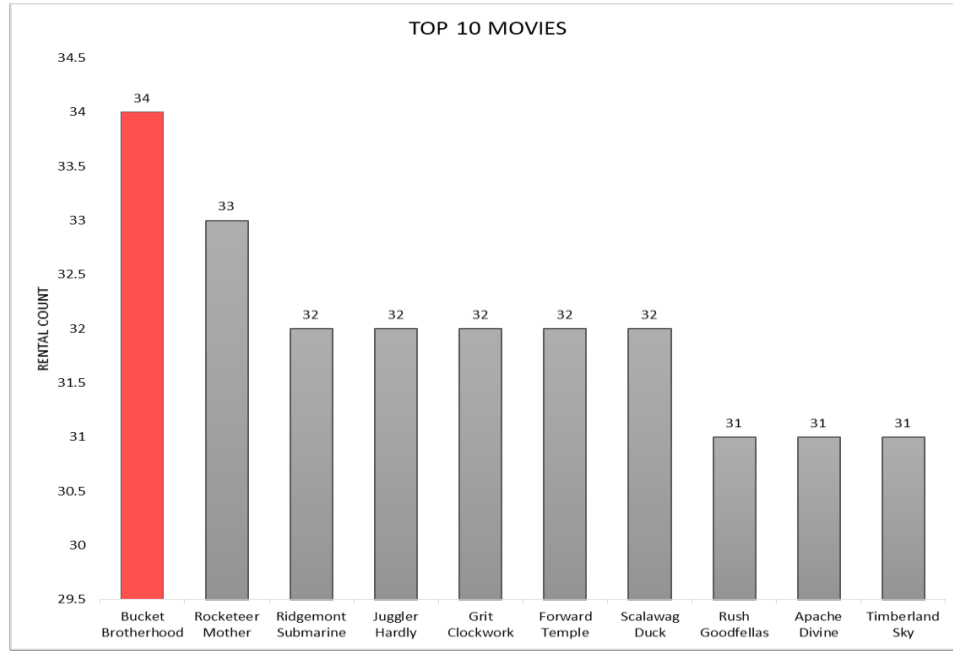
From the next table ordered in descending order we can observe there is two preferred movies have the same rental count which are situated in Music and Animation Film Categories.

# Q1 Set#2: What were the monthly rental orders per store?



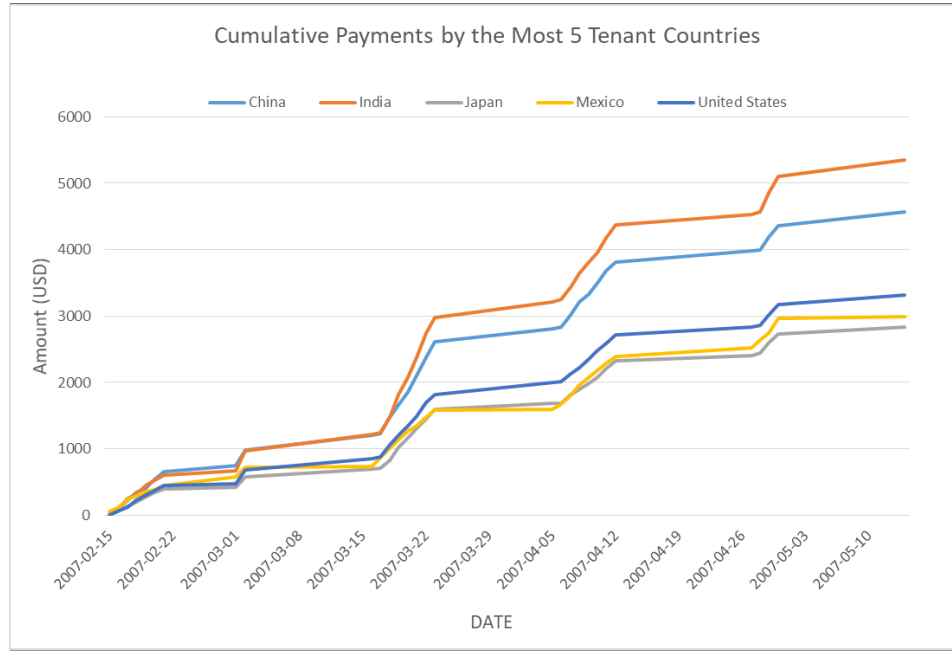
The both stores almost had received the same rental orders during each month of work.

# Q3: What are the TOP 10 Movies?



We can see “Bucket Brotherhood” is the top rented movie, also we can see all the top 10 movies are rented more than 30 times.

# Q4: What are the cumulative amounts paid by customers in the most 5 tenant countries?



It looks those countries Approximately have the same behavior in renting films during the time, And we can notice the higher cumulative payments come from customers in India and China due to their populations.