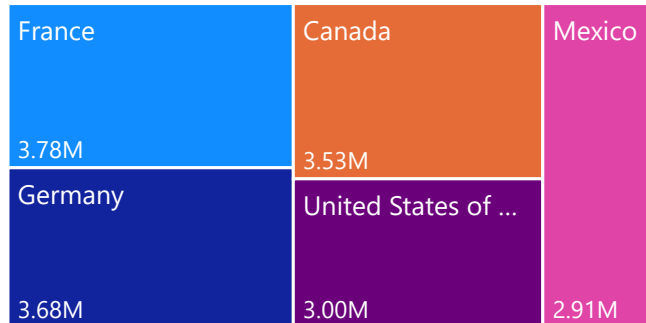


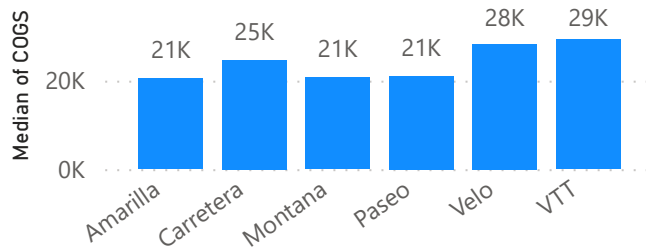
16.89M

Profit

Profit by Country

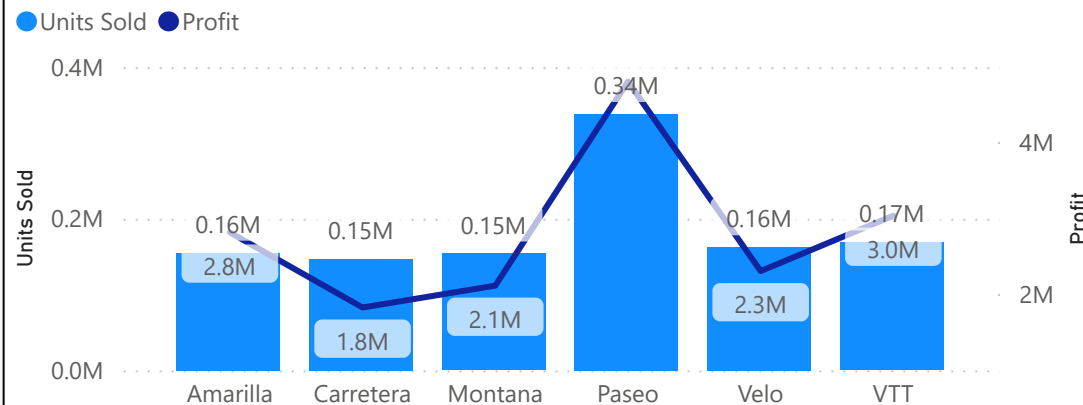


Median of COGS by Product

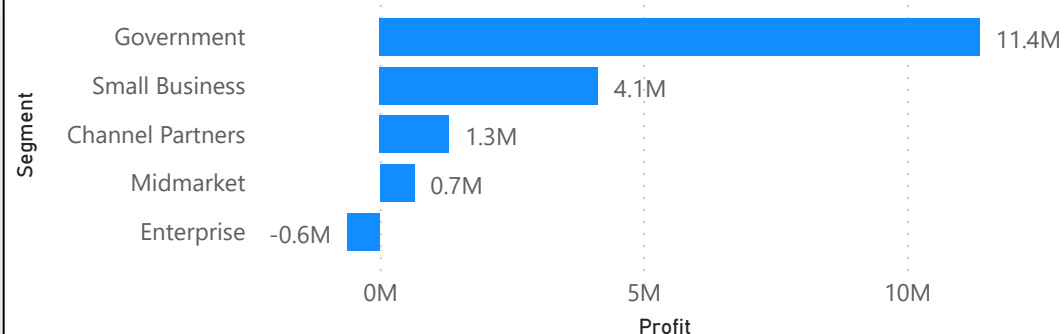


Financial Data Analysis

Units Sold and Profit by Product



Profit by Segment



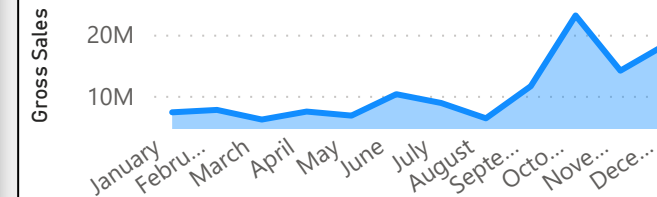
1.13M

Units Sold

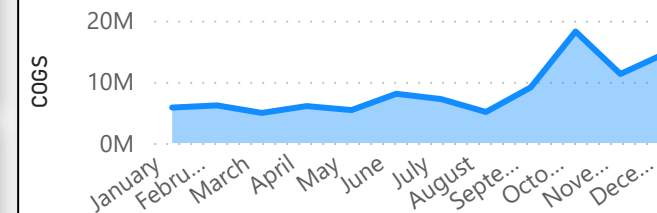
127.93M

Gross Sales

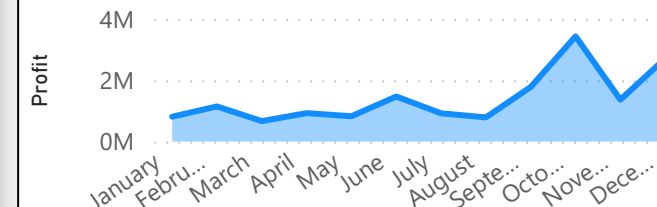
Gross Sales by Month



COGS by Month



Profit by Month



Product	January	February	March	April	May	June	July	August	September	October	November	December	Total
Amarilla	-35,162.55	623,275.00	139,179.00	66,134.40	-32,255.50	126,849.03	26,787.54	106,916.40	635,721.23	682,620.89	75,846.75	398,191.87	2,814,104.06
Carretera	58,392.40	62,347.92	381,527.00	24,140.18	39,864.60	190,785.75	60,198.00	-46,515.31	53,872.32	315,991.72	49,675.27	636,525.04	1,826,804.89
Montana	293,968.40	7,220.82	35,667.90	337,205.50	353,733.16	115,545.32	44,378.65	162,685.90	364,726.62	266,049.36	55,395.43	78,177.82	2,114,754.88
Paseo	391,609.34	91,362.40	47,876.05	160,125.30	403,172.83	622,671.81	433,175.49	64,795.98	222,557.12	323,605.99	1,106,605.22	929,880.43	4,797,437.95
Velo	33,366.28	-20,943.75	55,917.36	89,802.30	23,387.31	385,862.35	333,606.00	71,311.45	11,556.90	1,079,709.31	85,740.28	156,676.68	2,305,992.47
VTT	71,854.82	385,285.00	9,699.56	252,576.90	40,737.66	32,039.56	25,720.00	431,872.00	498,301.08	771,803.75	-3,160.45	517,878.14	3,034,608.02
Total	814,028.68	1,148,547.39	669,866.87	929,984.57	828,640.06	1,473,753.82	923,865.68	791,066.42	1,786,735.27	3,439,781.02	1,370,102.50	2,717,329.98	16,893,702.26