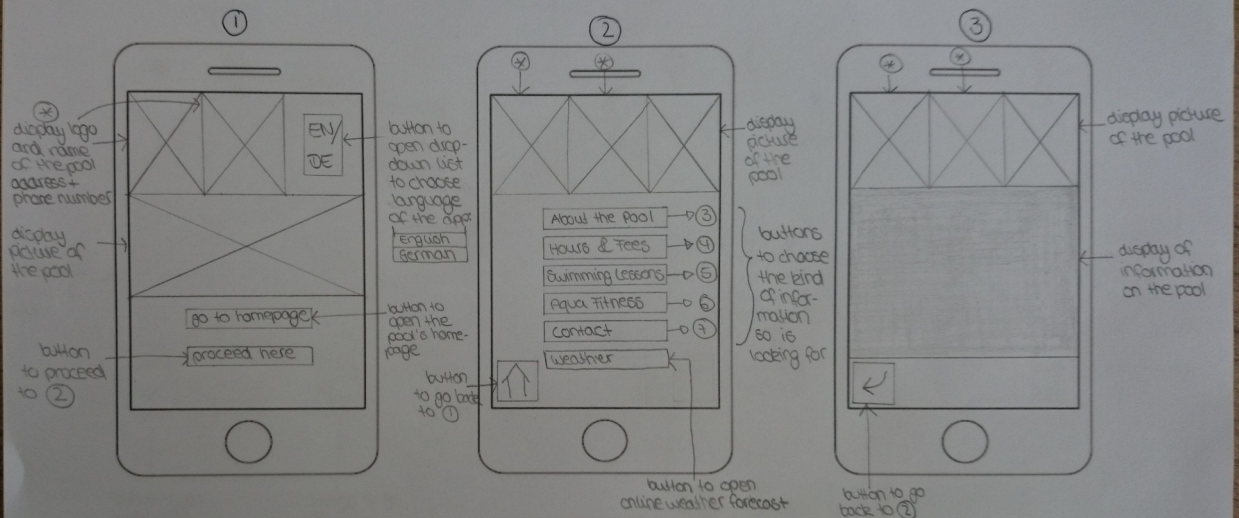


Swimming-Pool-App



Notes:

horizontal layer layout
needed layout (vertical layer layout)

→ start screen when the application is opened -

- user can proceed to the app 2
- user can go to the homepage

Notes:

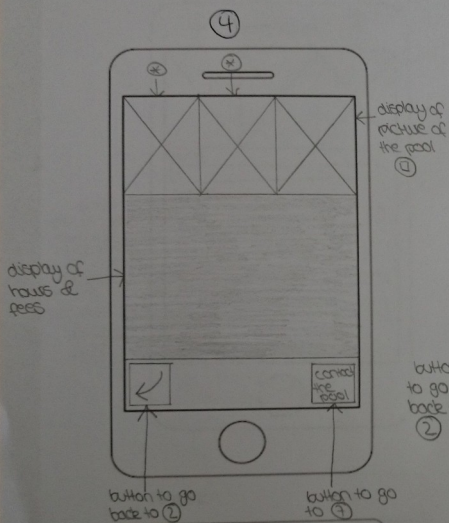
relative layer layout

→ navigation → user chooses what information/service he is looking for

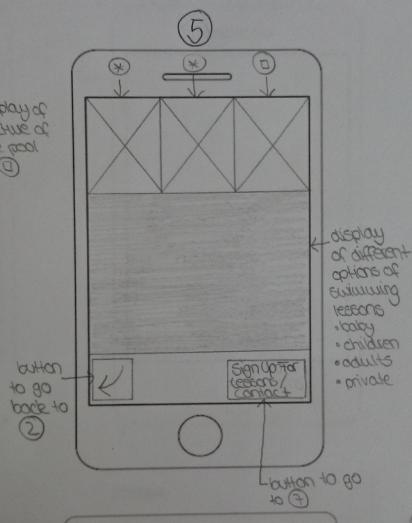
Notes:

horizontal layer layout
needed layout (vertical layer layout)

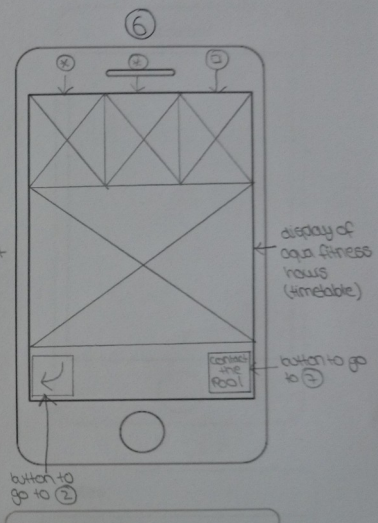
→ information on the pool



Notes:
 horizontal layer layout
 vertical layout (vertical layer layout)
 → information on hours & fees



Notes:
 → information on swimming lessons



Notes:
 → timetable of aqua fitness is displayed

drop-down list

- swimming lessons
- Aquafitness
- Hauls & Ties
- Feedback
- other

button to go back to ②

Notes:



contact form

→ this screen is linked to a mail server

Notes:

Notes: