

Wholesaler Customer  
Analysis

Sheet 1

Milk  
2,550,357

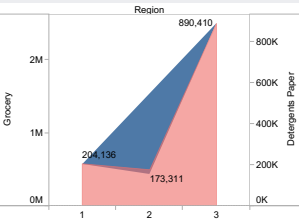
Sheet 2

Grocery  
3,498,562

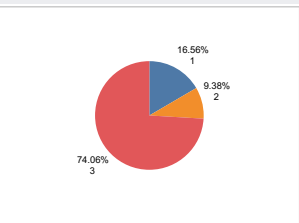
Sheet 3

Fresh  
5,280,131

Sheet 4



Sheet 6



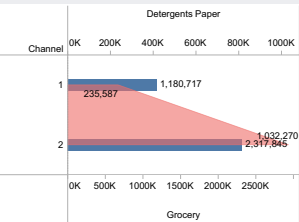
Region



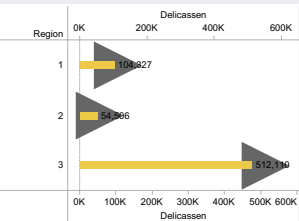
Milk

2,550,357

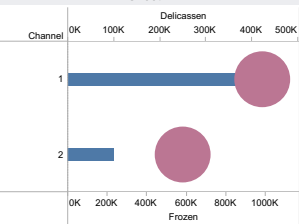
Sheet 5



Sheet 8



Sheet 7



Sheet 9

