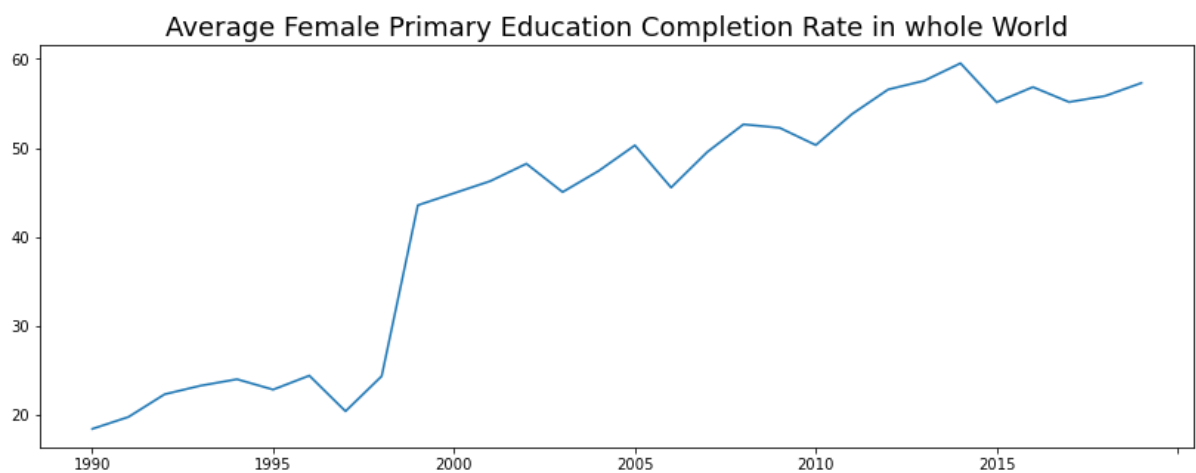


Name: Muhammad Tufail

ID 22014806

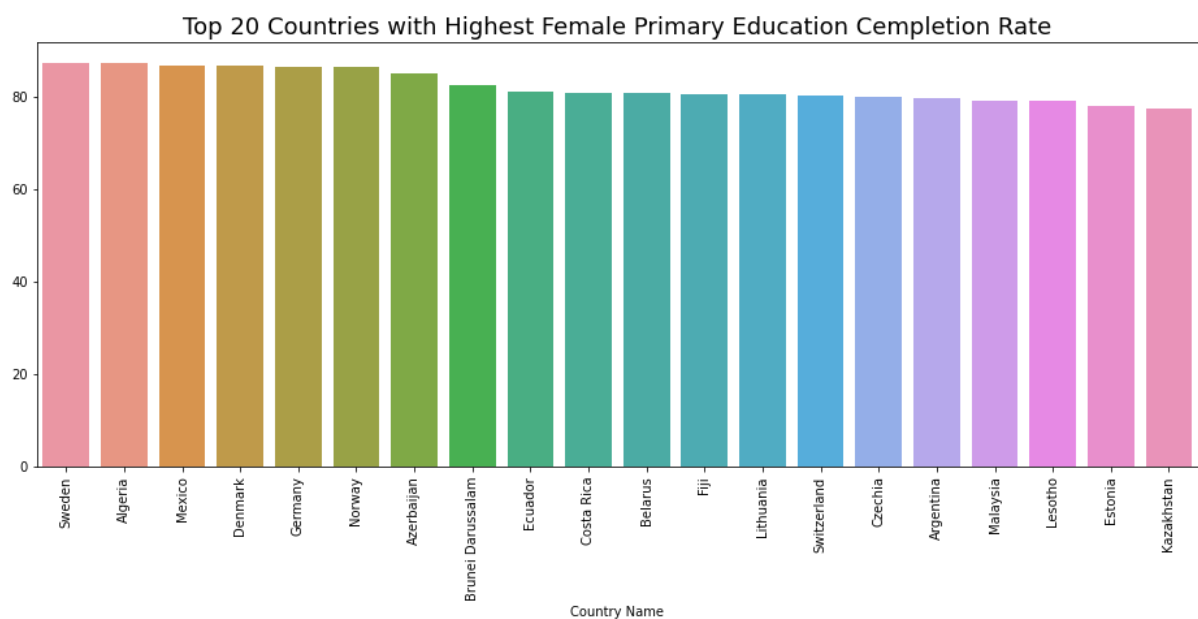
Female Education Analysis

Plot 1: Average Female Primary Education Completion Rate



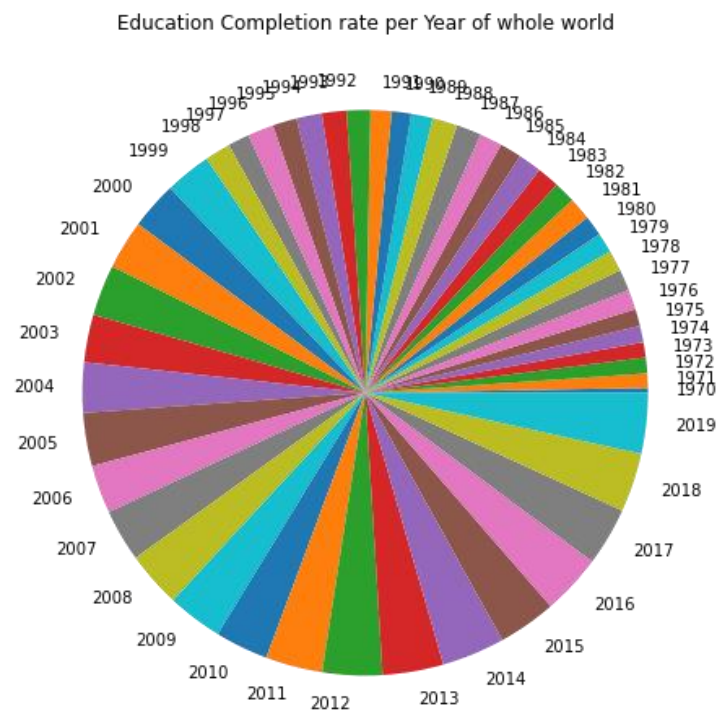
This plot is for the completion rate primary education of females in the whole world from 1990 to 2019. From this plot we can see that there was no concentration on the female education in 1990 but as the time moves the importance of female education has increased and the completion rate of females in primary education for the whole world's females has reached to 60% by 2019.

Plot 2. Top 20 Countries



This plot is for the top 20 countries with highest female primary education completion rate from 1990 to 2019 and we can see that we Sweden, Algeria and Mexico are the top three countries where the completion rate of primary education for females is more than 80%.

Plot 3. Completion rate Per year



This is a pie plot that starts from the middle of right side from 1970 and ends at 2019. This plot is for the average completion rate of primary education of females for all of the countries for duration of 1972 to 2019. The same thing is being comprehend by this plot that the completion rate is increasing year by year.

GitHub repository link:

<https://github.com/mtufli/Assignment-1-Visualisation>