

Team Wafflers Finance Manager

By: Muhammad Zaman and Aryan Chandra

Table of contents

01.

Resources Used

02.

Technology Used

03.


○ Design Process

04.

Demo

05.

Future
Improvements



Resources Used



01



Resources Used

- Previous Labs
 - Stack Overflow
 - GitHub
- 



Technology Used



02


Market share

LAMP Stack

CS Titan Web Server

Personal Computers

Visual Studio Code



<https://www.gsoft.com/post/lamp-stack-the-power-of-open-source-in-web-development>
<https://www.google.com/url?sa=i&url=https%3A%2F%2Ftwitter.com%2Fcode&psiq=AOvVaw03I2rHvfaVi22w9CHvH3JP&ust=1699200150777000&source=images&cd=vfe&opi=89978449&ved=0CBiQjRxgFwoTCNCQ9fzbqoIDFOAAAAAdAAAAABAE>

Design Process



03





Design Process

- Lo-Fi diagram
- Simplistic UI
- Easy to use
- Practical



○

Budget Management

Select Date Range:
Yearly

Credit Card Balance: \$1,000.00
Debit Card Balance: \$500.00

Wants

ID	Name	Date	Amount	Payment Method	Update	Delete
1	Game	2023-01-25	<input type="text" value="89.99"/>	Debit Card	<button>Update</button>	<button>Delete</button>

Needs


ID	Name	Date	Amount	Payment Method	Update	Delete
5	Snacks	2023-10-31	<input type="text" value="30.00"/>	Debit Card	<button>Update</button>	<button>Delete</button>

Expenses


ID	Name	Date	Amount	Payment Method	Update	Delete
3	Water Bill	2023-11-01	<input type="text" value="40.00"/>	Credit Card	<button>Update</button>	<button>Delete</button>

Graphs

×



Demo



04

Future Improvements



05



Future Improvements



Balance

Have balance
update after
each transaction

Dynamic Graphs

Have the graphs
pull from the
tables

Thanks!

Any Questions?

Contact: mtzamanpk@gmail.com or
aryanchandra2002@hotmail.com

CREDITS: This presentation template was
created by **Slidesgo**, including icons by **Flaticon**
and infographics & images by **Freepik**

