

Revenue

NR: 86868

87817

MTD: 87817

Qunatity

NQ: 156

157

MTD: 157

ADS Sales

Spent: 2,121.47

7,679.01

ROAS: 3.62

ACOS:27.63%

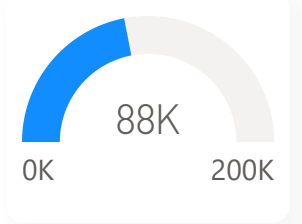
TACOS: 2.42%

Payout

58,341.00

Disbursement

43,180.95



filters

Locations

All

Month

April

Year

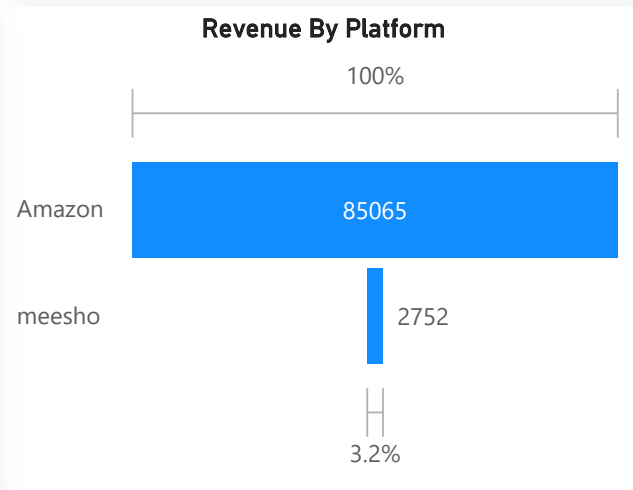
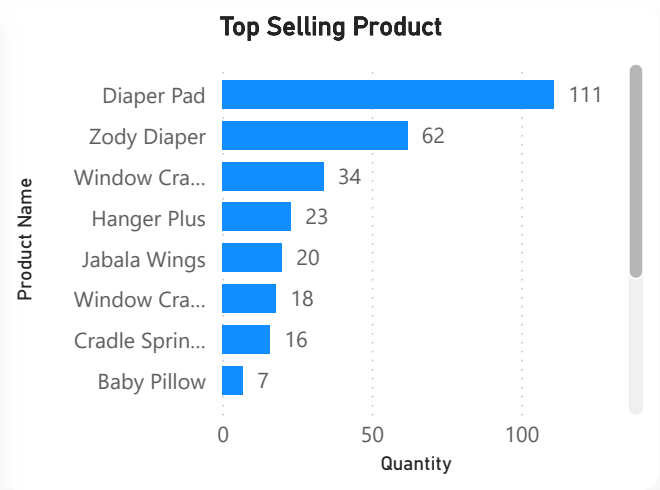
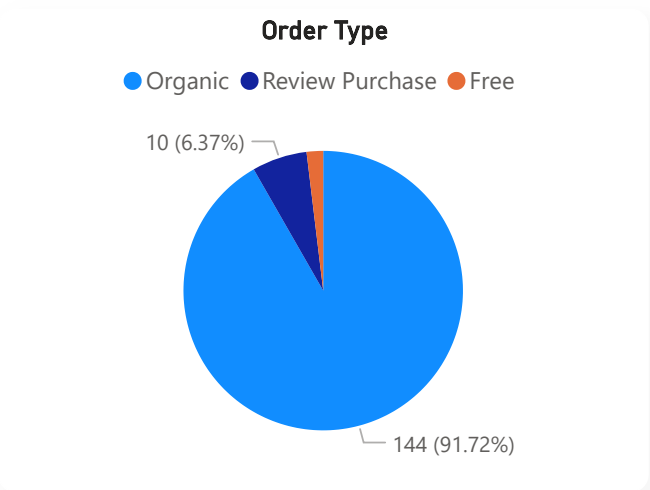
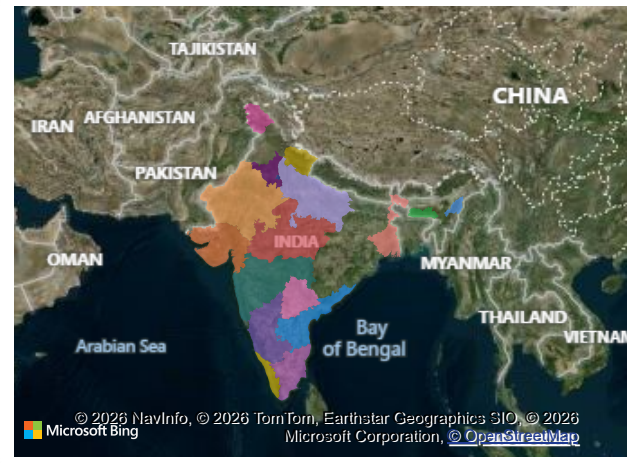
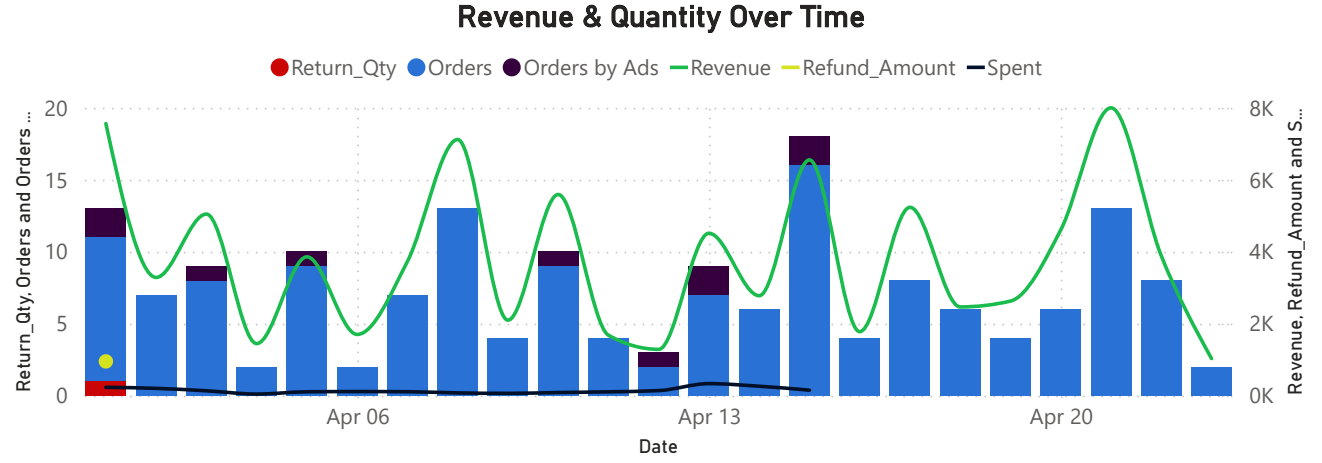
All

Platforms

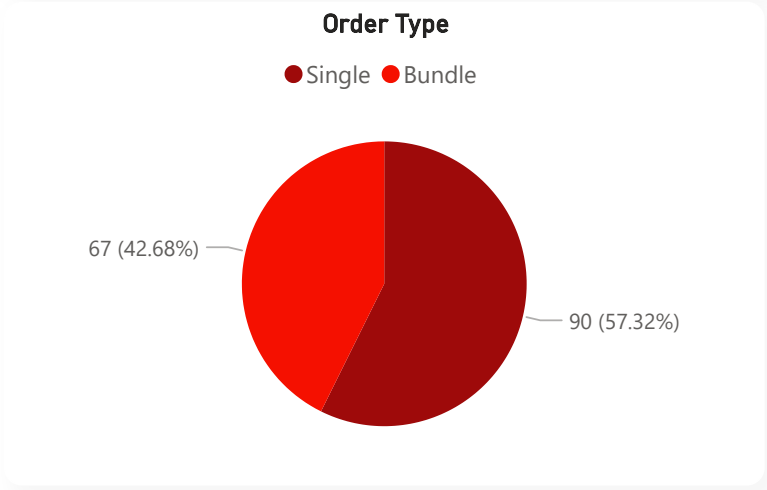
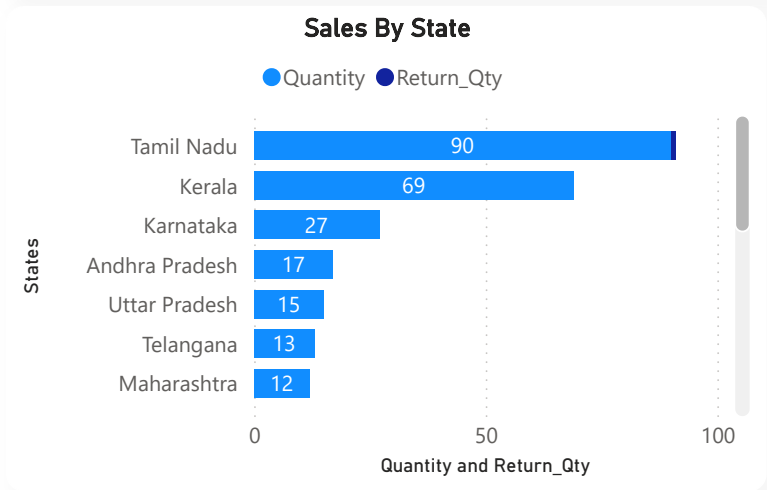
Multiple selections

Product-ID

All



Platforms	Gross_Rev	Avg_Rev	Net_Rev	Gross_Qty	Avg_Qty	Net_Qty	Return_Rev	Return_Qty	RRQ (%)	RRR (%)	Ad_Spent	Ad_Sales	Orders	RoAS	ACoS	TACoS	CPC	CTR
Amazon	85065	3,698.48	84116	150	6.52	149	949	1	0.33	1.12	2,121.47	7,679.01	10	3.62	27.63%	2.49%	79.77	8.15%
Flipkart															%			
meesho	2752	688.00	2752	7	1.75	7									%			
Whatsapp															%			
Total	87817	3,818.13	86868	157	6.83	156	949	1	0.32	1.08	2,121.47	7,679.01	10	3.62	27.63%	2.42%	79.77	8.15%



Ask a question about your data

Try one of these to get started

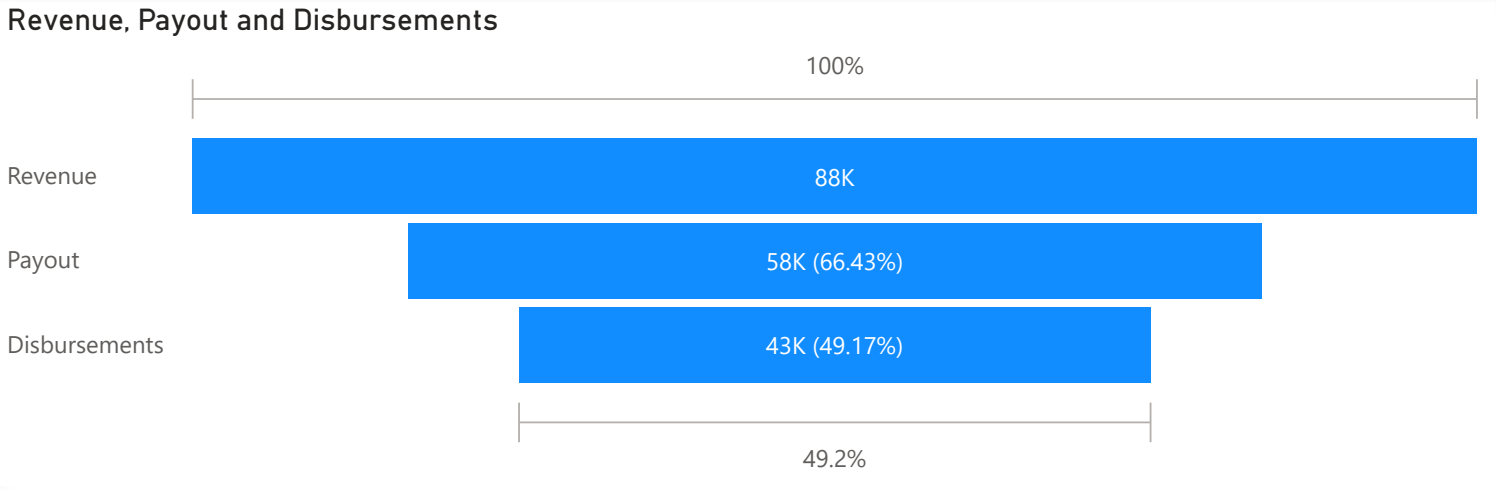
show me net revenue for the last year

show me net quantity for the last year

top product types by average net quantity

show me average revenue for the last year

Show all suggestions



2/1/2025



2/7/2025



Comparison Chart

2/8/2025



2/14/2025



Platforms

- ☐ Select all
- ☐ (Blank)
- ☐ Amazon
- ☐ Flipkart
- ☐ meesho
- ☐ Whatsapp

