

# Motors – Car Dealership and Classifieds Wordpress Plugin

---

Powered by StylemixThemes

[www.stylemixthemes.com](http://www.stylemixthemes.com)

## 1. Getting Started

- 1.1. Install Motors
- 1.2. Import the demo
- 1.3. Shortcodes
- 1.4. Automanager XML Import

## 2. Plugin Features

- 2.1. Setting and Options
- 2.2. Listing Category settings
- 2.3. Single Listing options

# Motors – Car Dealership and Classifieds Wordpress Plugin

Powered by StylemixThemes

[www.stylemixthemes.com](http://www.stylemixthemes.com)

## 1. Getting Started

This plugin allows you to build a classifieds listings or dealership listing website. Easily import your listings, set taxonomies, manage subscriptions, use our optimized search filter. Feel free to provide your feedback. If you need a ready theme for your business, you can purchase it here:

<http://stylemixthemes.com/demo/motorswp>.

### 1.1. Install Motors

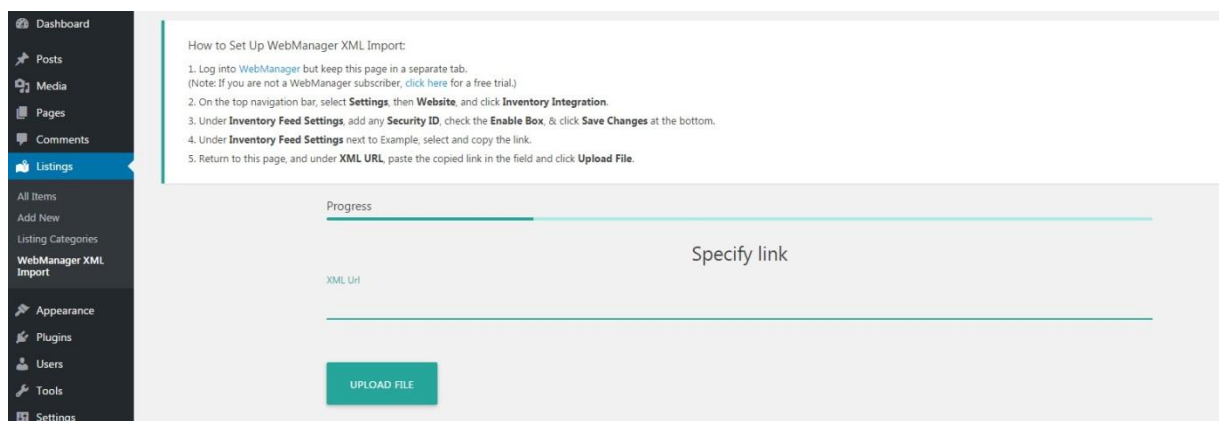
If you have web hosting and would like to install Motors, using the WordPress Admin is the most straightforward option, as it handles the file transfer without you needing to leave the Web browser. To install Motors:

1. **Log into** your WordPress Admin panel.
2. Go to: **Plugins > Add New**.
3. **Type** 'Motors' into the Search Plugins field and hit Enter. Once found, you can view details on the point release, rating and description.
4. **Click** Install Now. After clicking the link, you'll be asked to confirm this action.
5. **Click** Yes, and WordPress completes the installation.

### 1.2. Import the demo

If you want to import demo content, in plugin files you will find **dummy\_content** directory. There are two files: **listing\_categories.json** and **dummy-content.xml**. Firstly, go to **Listings -> Listing Categories** and on your top right side will be settings import, where you need to upload **listing\_categories.json**. After that, go to **Tools -> Import**, and via [Wordpress Importer](#) tool install **dummy-content.xml**.

Plugin includes 4 pages: Listing Inventory, Add a car Page, Compare Page, Single Listing page and author profile (private and public).



# Motors – Car Dealership and Classifieds Wordpress Plugin

Powered by StylemixThemes

[www.stylemixthemes.com](http://www.stylemixthemes.com)

## 1.3. Shortcodes

There are some shortcodes in order to create related pages for the plugin:

**Add a car page:**

```
[stm_add_a_car_page]
```

**Compare page:**

```
[stm_add_compare_page]
```

**Login page:**

```
[stm_add_login_page]
```

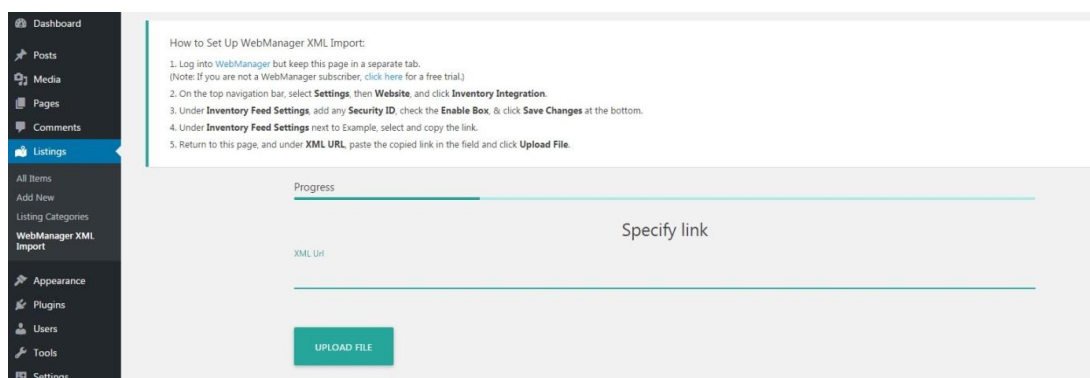
**Listing Inventory page:**

```
[stm_add_listing_inventory]
```

## 1.4. Automanager XML Import

How to Set Up [WebManager](#) XML Import:

1. Log into WebManager but keep this page in a separate tab. (Note: If you are not a WebManager subscriber, [click here](#) for a free trial.)
2. On the top navigation bar, select **Settings**, then **Website**, and click **Inventory Integration**.
3. Under **Inventory Feed Settings**, add any **Security ID**, check the **Enable Box**, & click **Save Changes** at the bottom.
4. Under **Inventory Feed Settings** next to Example, select and copy the link.
5. Return to this page, and under **XML URL**, paste the copied link in the field and click **Upload File**.



# Motors – Car Dealership and Classifieds Wordpress Plugin

Powered by StylemixThemes

[www.stylemixthemes.com](http://www.stylemixthemes.com)

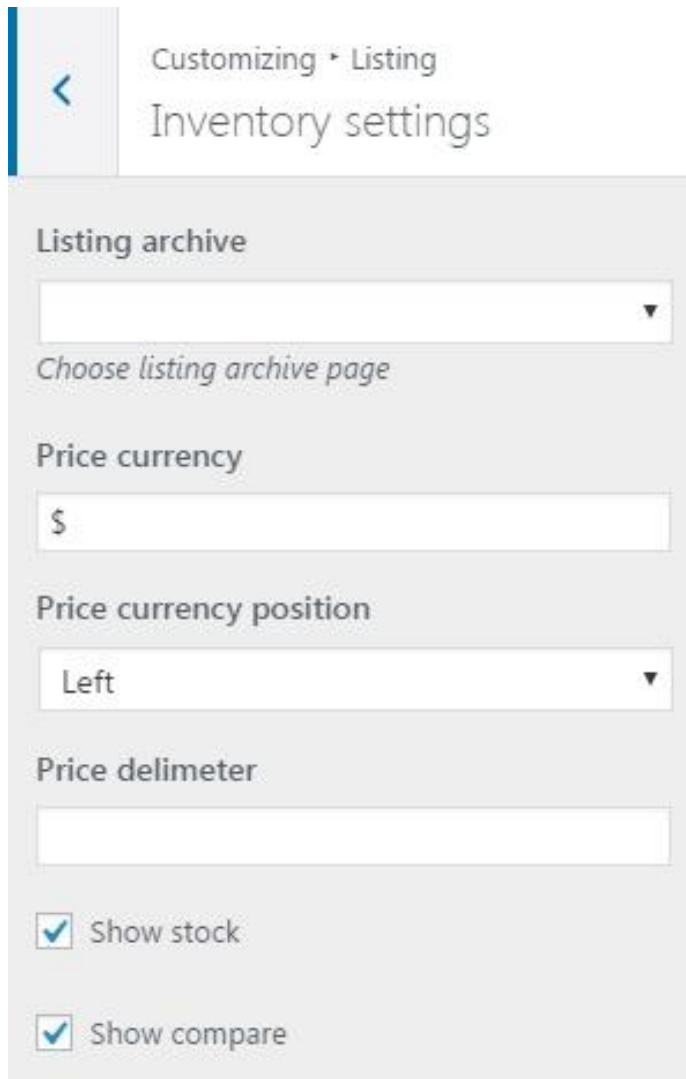
## 2. Plugin Features

### 2.1. Settings and Options

**WordPress Customize** allows you to setup the general settings of the plugin. In WordPress menu go to **Appearance > Customize -> Listing**. Here you can setup most important options of your plugin.

**Inventory settings:**

- **Listing archive:** Here you need to select main Inventory page.
- **Price currency & position:** You can price currency and position here.
- **Price delimiter:** Price delimiter will be used for thousands.



The screenshot shows the 'Inventory settings' panel in the WordPress Customizer. The breadcrumb trail at the top indicates 'Customizing > Listing'. The panel contains the following settings:

- Listing archive:** A dropdown menu with a downward arrow. Below it is the text 'Choose listing archive page'.
- Price currency:** A text input field containing the dollar sign '\$'.
- Price currency position:** A dropdown menu with 'Left' selected and a downward arrow.
- Price delimiter:** An empty text input field.
- Show stock:** A checkbox that is checked.
- Show compare:** A checkbox that is checked.

**Single Listing Settings:** Here you can select options in order to show/hide on Single Listing page.

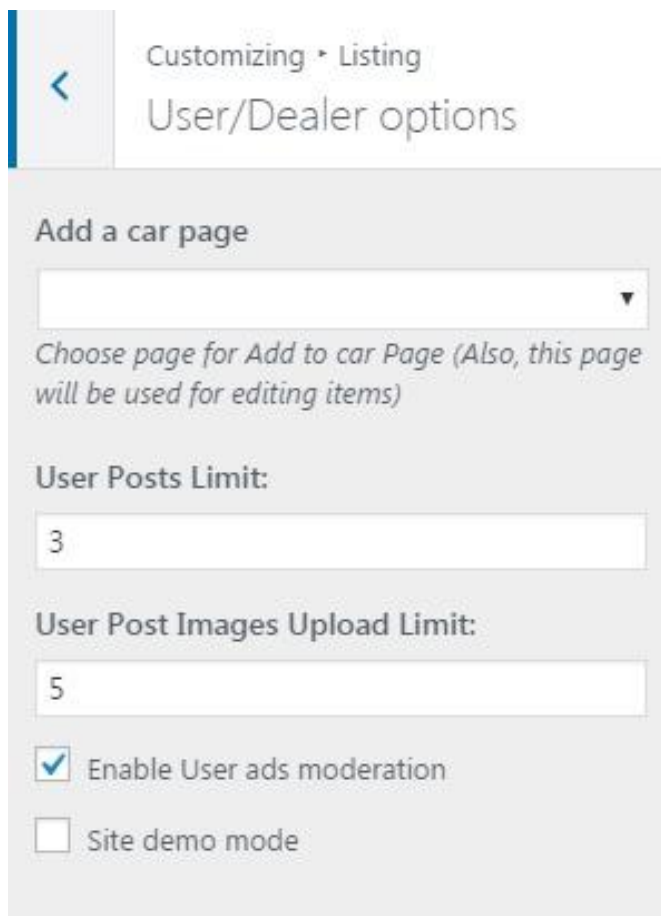
# Motors – Car Dealership and Classifieds Wordpress Plugin

Powered by StylemixThemes

[www.stylemixthemes.com](http://www.stylemixthemes.com)

## User/Dealer options:

- **Add a Listing page:** Choose page for Add to car Page (Also, this page will be used for editing items).
- **User post and Upload image Limits:** You can set your own amount for limiting User posts and uploading images count.
- **Enable User ads moderation:** This option allows to Admin moderating added Listings before publishing.



The screenshot shows the 'User/Dealer options' settings page. At the top, there is a breadcrumb trail: 'Customizing > Listing' followed by 'User/Dealer options'. The main settings area includes:

- Add a car page:** A dropdown menu with a downward arrow. Below it, a note reads: 'Choose page for Add to car Page (Also, this page will be used for editing items)'.
- User Posts Limit:** A text input field containing the number '3'.
- User Post Images Upload Limit:** A text input field containing the number '5'.
- ☒ **Enable User ads moderation**
- ☐ **Site demo mode**

## 3.2. Listing Category settings

You can modify or add your own filter options via **Listings -> Listing Categories**. Via editing a Listing Category you can set up filter option, visualization and other settings. In order to modify Listing taxonomies you need to go via **manage** icon.

# Motors – Car Dealership and Classifieds Wordpress Plugin

Powered by StylemixThemes


[www.stylemixthemes.com](http://www.stylemixthemes.com)

Vehicle listing Settings

SINGULAR	PLURAL	SLUG	NUMERIC	MANAGE	EDIT
Condition	Conditions	condition	No		
Body	Bodies	body	No		

Singular name

Plural name

Choose icon  
 [Change icon](#)

☐ Number field [Preview](#)

☐ Use on item grid view [Preview](#)

☐ Use on item list view [Preview](#)

☒ Use on single car page [Preview](#)

☐ Use on car filter

☐ Use in tabs [Preview](#)

☐ Use on car modern filter [Preview](#)

☒ Use images for this category

☐ Use on car filter as block with links [Preview](#)

☐ Use in footer search [Preview](#)

☐ Use this category in generated Listing Filter title [Preview](#)

Set parent taxonomy

☐ Use on listing archive as checkboxes [Preview](#)

☐ Show in admin column table [Preview](#)

[Save](#) [Delete](#)

Make	Makes	make	No		
Model	Models	serie	No		
Mileage	Mileages	mileage	Yes		
Fuel type	Fuel types	fuel	No		
Engine	Engines	engine	Yes		
Year	Years	ca-year	No		
Price	Prices	price	Yes		
Fuel consumption	Fuel consumptions	fuel-consumption	Yes		
Transmission	Transmission	transmission	No		
Drive	Drives	drive	No		
Fuel economy	Fuel economy	fuel-economy	Yes		
Exterior Color	Exterior Colors	exterior-color	No		
Interior Color	Interior Colors	interior-color	No		
Features	Features	features	No		

+ ADD NEW

And **manage** their default conditions/values:

Conditions

Popular Conditions

[New](#) [Used](#)

Add New Condition

Name

The name is how it appears on your site.

Slug

The "slug" is the URL-friendly version of the name. It is usually all lowercase and contains only letters, numbers, and hyphens.

Bulk Actions [Apply](#) 2 items

<input type="checkbox"/>	Name	Description	Slug	Count
<input type="checkbox"/>	New		new-cars	13
<input type="checkbox"/>	Used		used-cars	19

Bulk Actions [Apply](#) 2 items

<input type="checkbox"/>	Name	Description	Slug	Count
--------------------------	------	-------------	------	-------

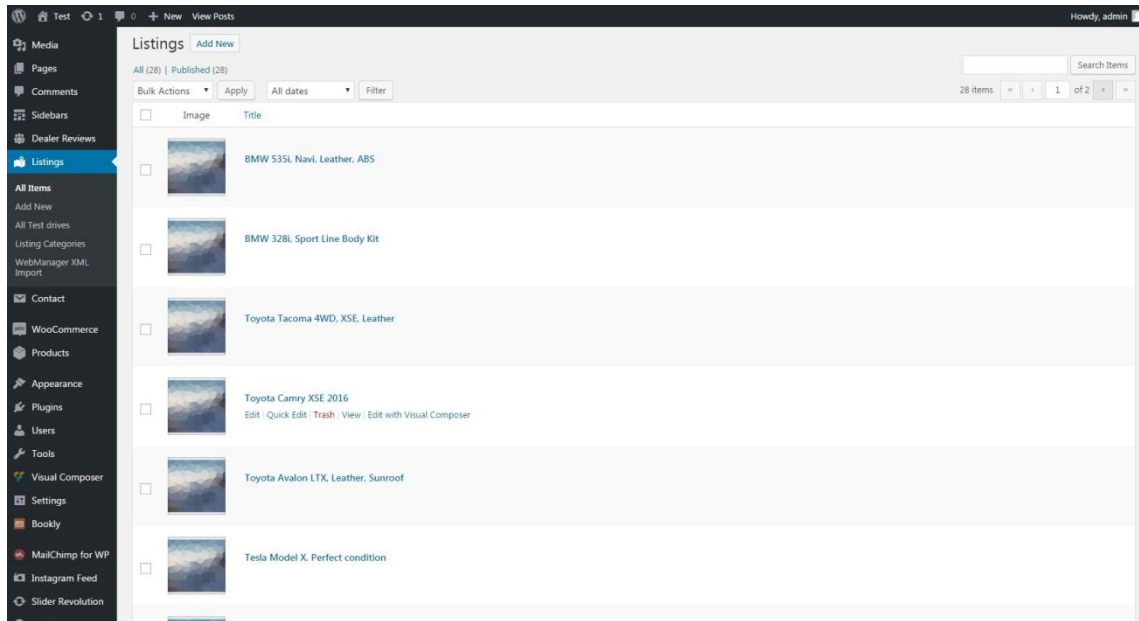
# Motors – Car Dealership and Classifieds Wordpress Plugin

Powered by StylemixThemes

[www.stylemixthemes.com](http://www.stylemixthemes.com)

## 3.2. Single Listing options

Plugin includes Custom Post Type to describe Listings via any element using default plugin templates offers you:



For each listing you can specify **description**, standard **Singe Listing Options** and customizable **Car Options**.

## Listing Manager

All car options are available under **Listing Manager** settings:

Here you can set up all needed settings for your Listing, starting from standard details to Listing Categories and video & image galleries.

**Details:** Here you can set up Static car options and see their position via **Preview** link.

# Motors – Car Dealership and Classifieds Wordpress Plugin

Powered by StylemixThemes

[www.stylemixthemes.com](http://www.stylemixthemes.com)

Car manager

Details

Options

Features

Prices

Specials

Images

Video

Stock number

653092

Preview

Car location

Unter den Linden, Berlin, Germany

VIN number

6YFBRHE6FP213

Preview

City MPG

15

Preview

Highway MPG

10

Preview

Registration date

01/1998

Only in classified layout

Certificate name

CARFAX 1-Owner

Only in classified layout Preview

Certificate 1 Link

http://www.carfax.com/guides/buying-used/what-to-consider/1-owner-cars

Certified 1 Logo

No image selected

Preview

Add image

Certificate 2 Link

Certified 2 Logo

No image selected

Preview

Add image

Brochure (.pdf)

No pdf selected

Preview

Add pdf

Created by

admin

Amount of Views

11

Visible for item author in classified layout

Reset counter

[illegible]

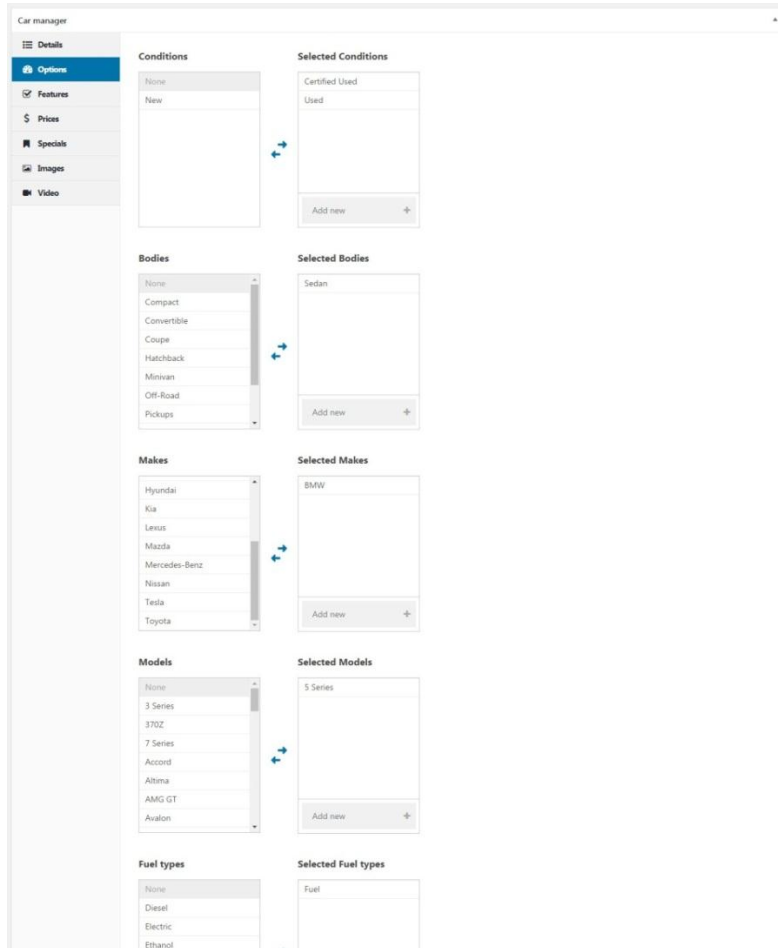


# Motors – Car Dealership and Classifieds Wordpress Plugin

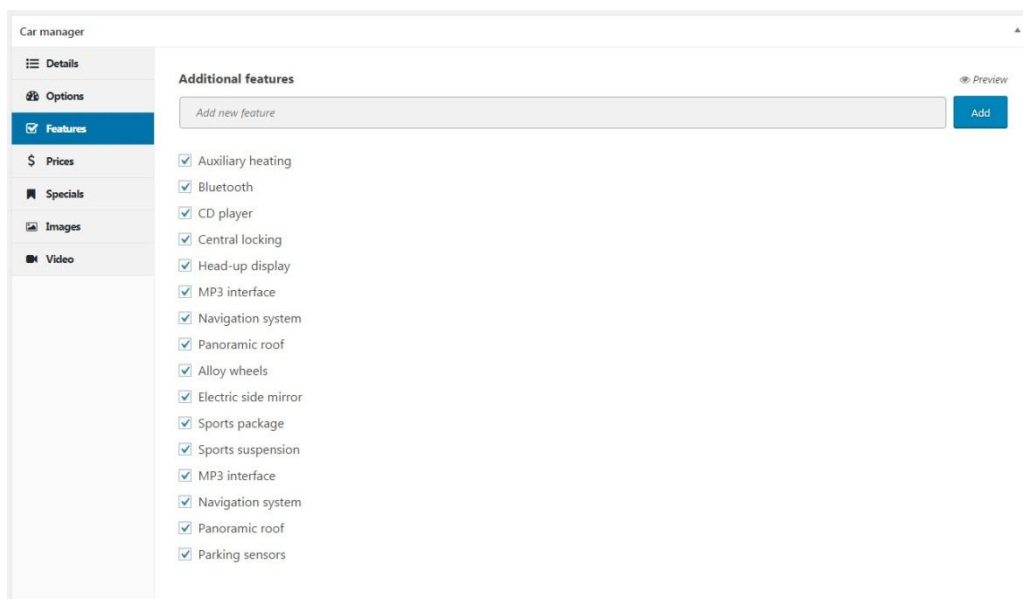
Powered by StylemixThemes

[www.stylemixthemes.com](http://www.stylemixthemes.com)

**Options:** You can set and add Listing Categories under this tab.



**Features:** Additional features for Single Car and Compare pages.



# Motors – Car Dealership and Classifieds Wordpress Plugin

Powered by StylemixThemes

[www.stylemixthemes.com](http://www.stylemixthemes.com)

**Prices:** All Price options can be set up here.

The screenshot shows the 'Prices' tab selected in the 'Car manager' sidebar. The main content area contains several input fields for pricing configuration:

- Price:** A text input field containing '45000' with a 'Preview' icon to its right.
- Sale Price:** An empty text input field with a 'Preview' icon to its right.
- Regular price label:** A text input field containing 'Our price'.
- Regular price description:** A text input field containing 'Included Taxes & Checkup'.
- Special price label:** An empty text input field.
- Instant savings label:** An empty text input field with a 'Preview' icon to its right.
- Custom label:** An empty text input field with a tooltip that says 'This text will appear instead of price' and a 'Preview' icon to its right.
- Car price form:** A checkbox that is currently unchecked, with a tooltip that says 'Enable/Disable 'Request a price' form'.

**Specials:** *Special car* for special offers carousel module and *Featured Listing* on Classified layout can be set up under this tab.

The screenshot shows the 'Specials' tab selected in the 'Car manager' sidebar. The main content area contains several options for configuring special offers:

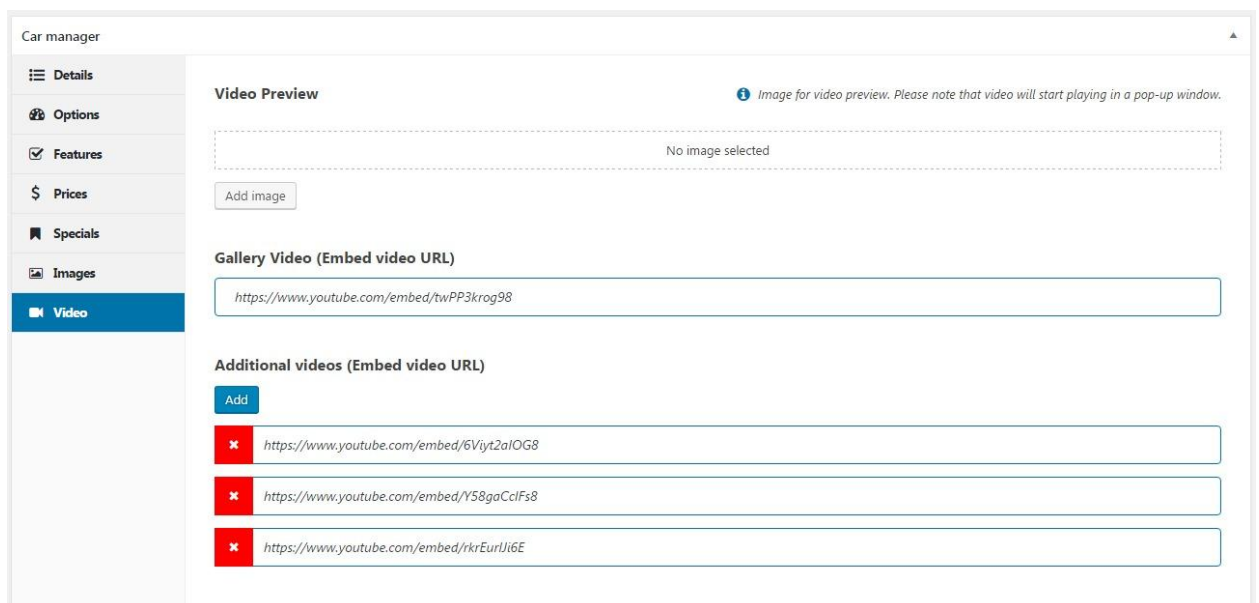
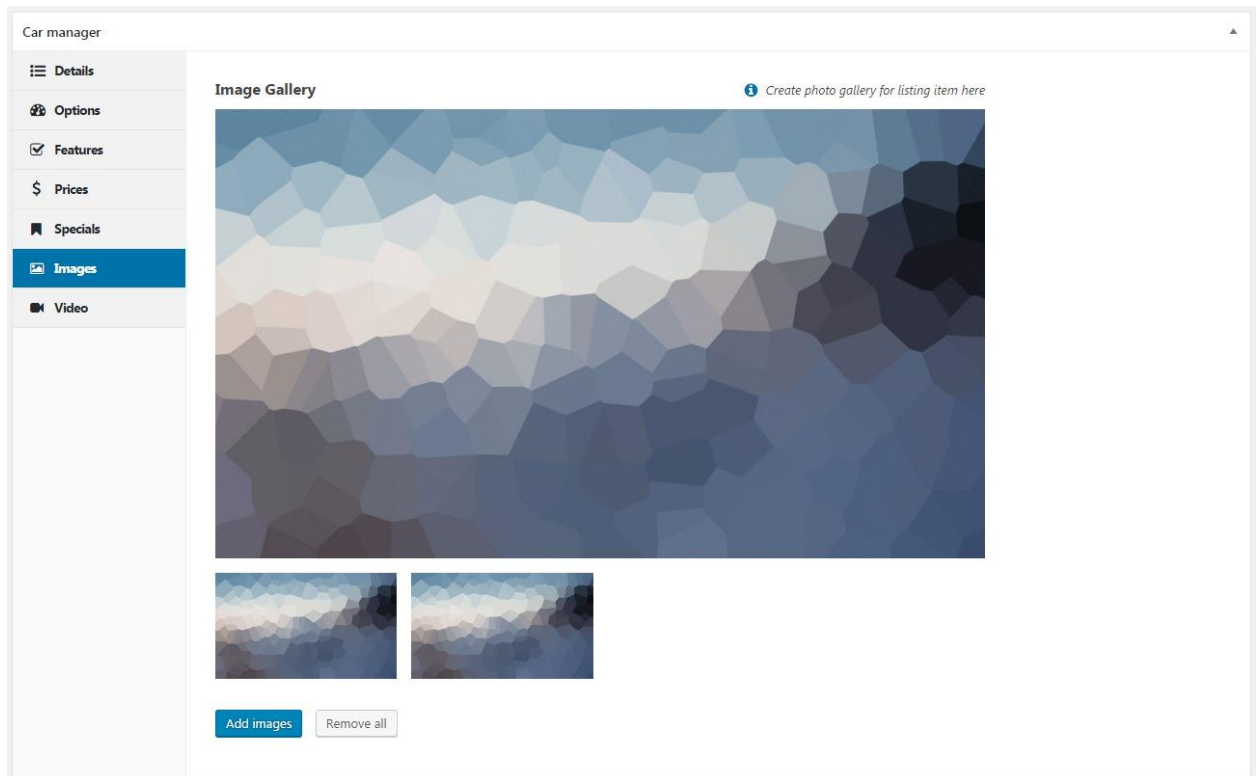
- Special offer:** A checkbox that is checked, with a tooltip that says 'Show this item in 'special offers carousel' module and Featured Listing on Classified layout'.
- Special offer text:** An empty text input field with a 'Preview' icon to its right.
- Special Offer Banner:** A section with a tooltip that says 'Banner will appear instead of car image under 'special offers carousel' module.' and a 'Preview' icon to its right. It includes a dashed box placeholder with the text 'No image selected' and an 'Add image' button below it.
- Enable badge:** A checkbox that is unchecked, with a 'Preview' icon to its right. Below it is a text input field containing 'Enter badge text'.
- Badge background color:** A section with a 'Select Color' button.

# Motors – Car Dealership and Classifieds Wordpress Plugin

Powered by StylemixThemes

[www.stylemixthemes.com](http://www.stylemixthemes.com)

**Images & Videos:** Here possible to set additional images and videos for the Listing.



**Again, thank you for using our plugin!**

If you have any questions that are beyond the scope of this document, feel free to pose them in the dedicated support forum at [www.stylemixthemes.com](http://www.stylemixthemes.com)