

←

FILTER BY CITY

All

▼

FILTER BY ROOM_TYPE

All▼

FILTER BY PROPERTIES

All▼

May 22

Jun 22

Jul 22

W 19

W 20

W 21

W 22

W 23

W 24

W 25

W 26

W 27

W 28

W 29

W 30

W 31

W 32

1.709bn

Revenue

↓ -81.74%

57.87%

Occupancy %

↑ 28.112%

2.53K

DSRN

↑ 0.00%

70.147%

Realisation %

↑ 0.636%

12.70K

ADR

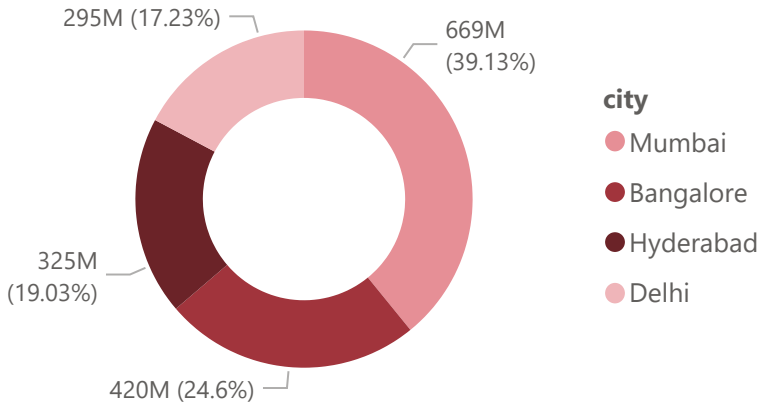
↓ -0.211%

7.35K

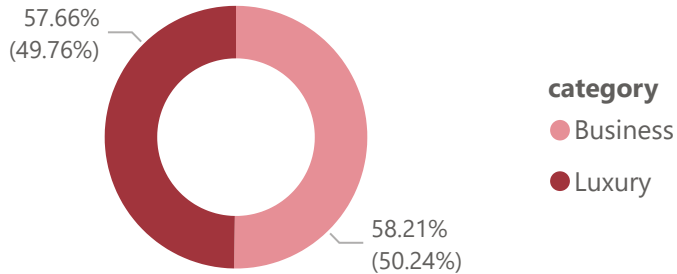
RevPAR

↑ 27.842%

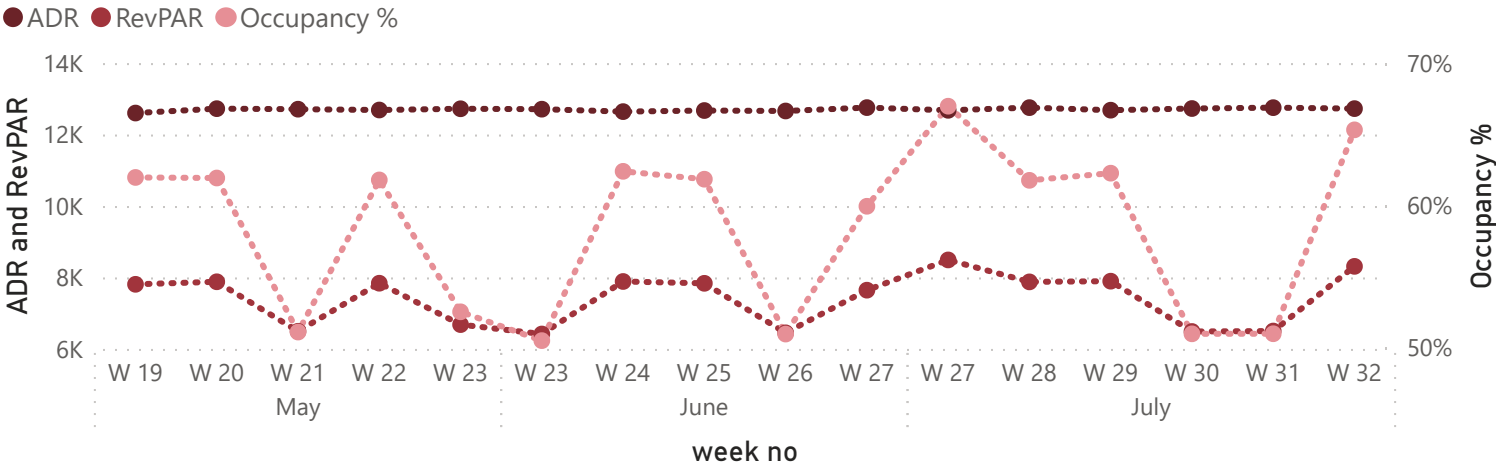
Revenue by city



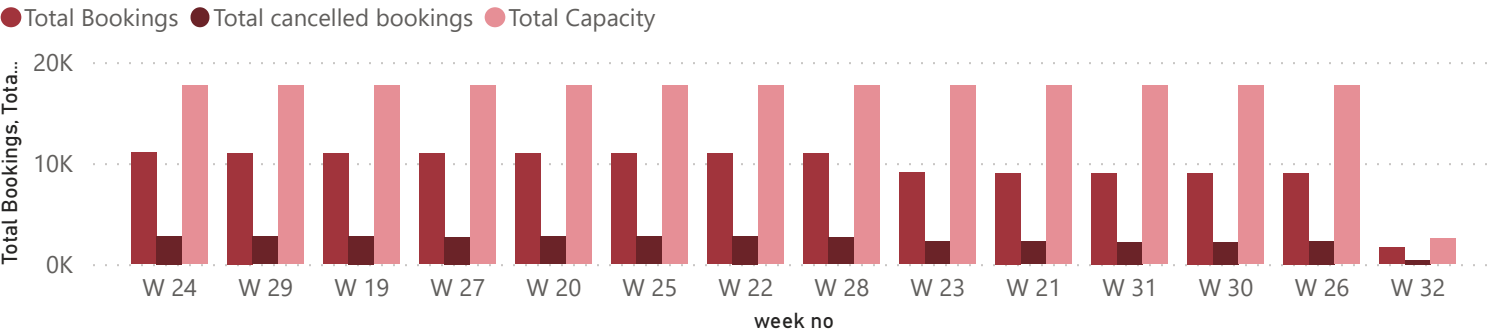
Occupancy % by category



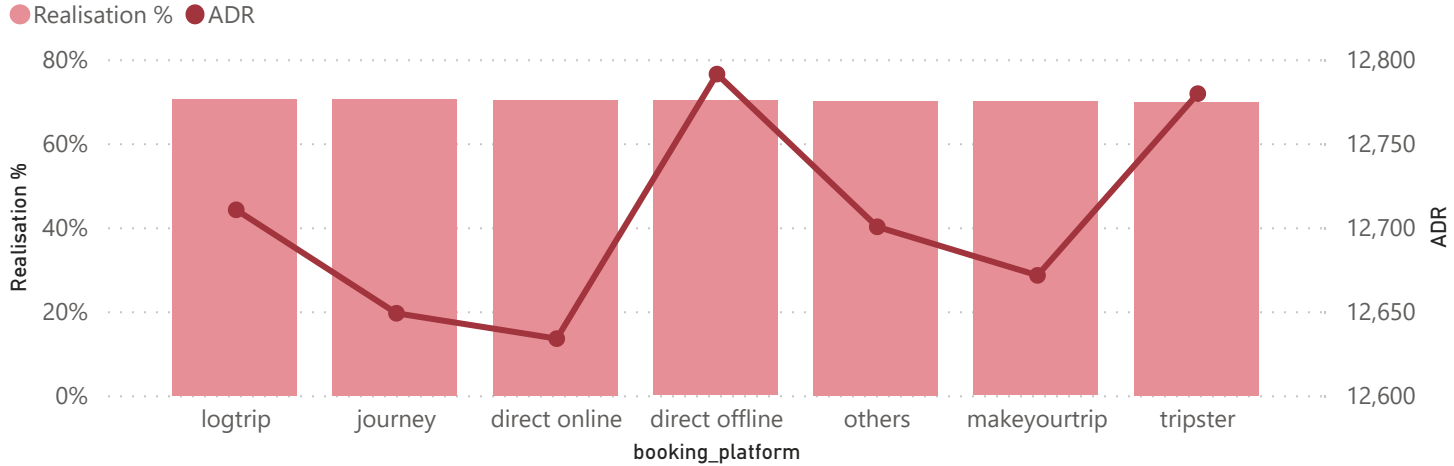
Trend by key Metrics



Bookings by Week number



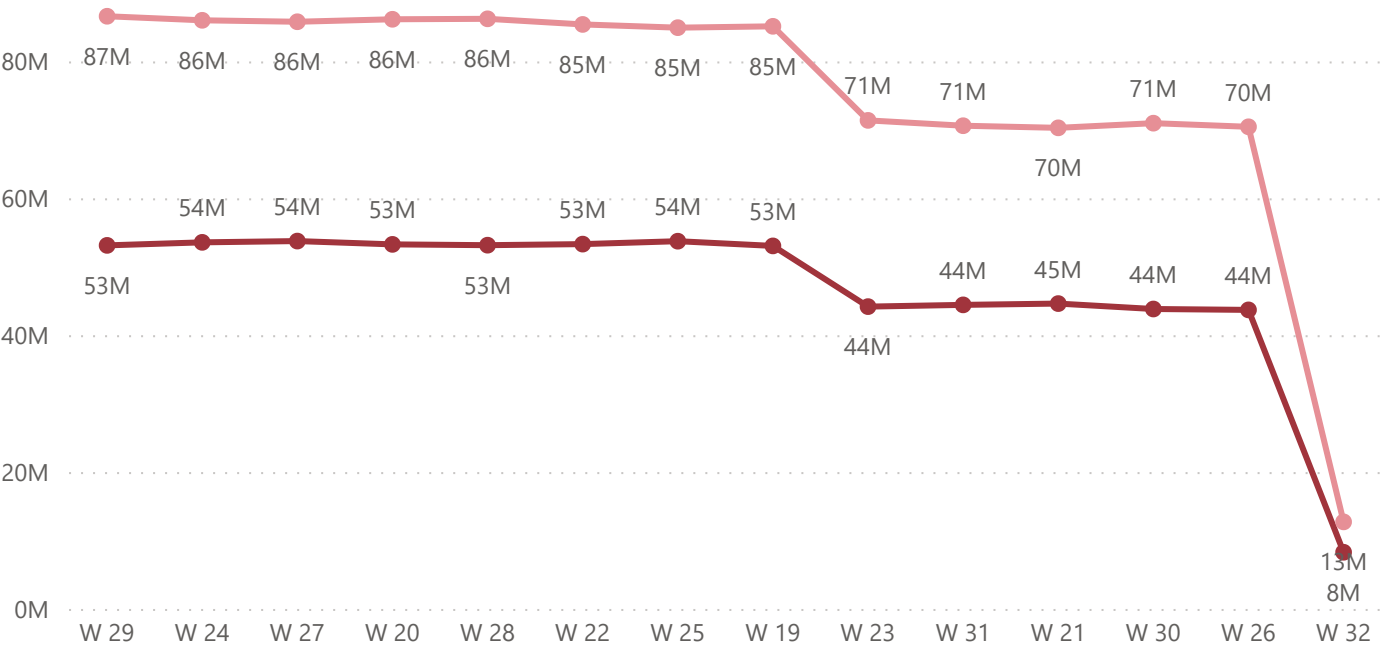
Realisation % and ADR by Platform



property_id	property_name	city	room_class	Revenue	Occupancy %	ADR	DBRN	Realisation %	DURN	DSRN	Cancellation %	RevPAR	Average Ratn
16558	Atliq Grands	Delhi	Elite	15M	65.53%	11,094	14	70.12%	10	22	24.92%	7,270	4.2
16558	Atliq Grands	Delhi	Premium	7M	64.70%	15,186	5	73.25%	4	8	22.51%	9,825	4.1
16558	Atliq Grands	Delhi	Presidential	5M	75.09%	24,257	2	74.63%	2	3	20.98%	18,215	4.1
16558	Atliq Grands	Delhi	Standard	9M	65.12%	7,930	12	67.67%	8	19	27.09%	5,165	4.3
16559	Atliq Exotica	Mumbai	Elite	33M	65.29%	13,533	27	70.94%	19	41	24.10%	8,836	4.3
16559	Atliq Exotica	Mumbai	Premium	35M	66.04%	18,254	21	70.51%	15	32	24.80%	12,054	4.3
16559	Atliq Exotica	Mumbai	Presidential	31M	65.93%	29,156	12	70.93%	8	18	23.24%	19,224	4.3
16559	Atliq Exotica	Mumbai	Standard	17M	66.37%	9,649	20	69.21%	14	30	25.99%	6,404	4.3
16560	Atliq City	Delhi	Elite	18M	53.23%	11,087	18	71.04%	13	34	23.86%	5,902	3.0
16560	Atliq City	Delhi	Premium	14M	53.46%	14,869	11	69.78%	7	20	25.39%	7,949	2.9
16560	Atliq City	Delhi	Presidential	8M	53.06%	24,222	4	73.67%	3	7	21.01%	12,852	2.9
16560	Atliq City	Delhi	Standard	13M	54.20%	7,980	18	71.68%	13	34	24.03%	4,325	3.0
16561	Atliq Blu	Delhi	Elite	16M	65.02%	11,052	16	69.93%	11	24	25.28%	7,186	4.2
16561	Atliq Blu	Delhi	Premium	19M	66.25%	14,966	14	69.59%	10	21	25.51%	9,915	4.3
16561	Atliq Blu	Delhi	Presidential	14M	65.38%	23,242	7	68.24%	4	10	28.07%	15,196	4.2
16561	Atliq Blu	Delhi	Standard	9M	66.00%	8,083	12	70.95%	8	18	24.61%	5,334	4.2
16562	Atliq Rav	Delhi	Elite	23M	53.18%	11,038	23	69.77%	16	43	25.56%	5,870	3.0
Total				1688M	57.79%	12,696	1,461	70.14%	1,025	2,528	24.84%	7,337	3.6

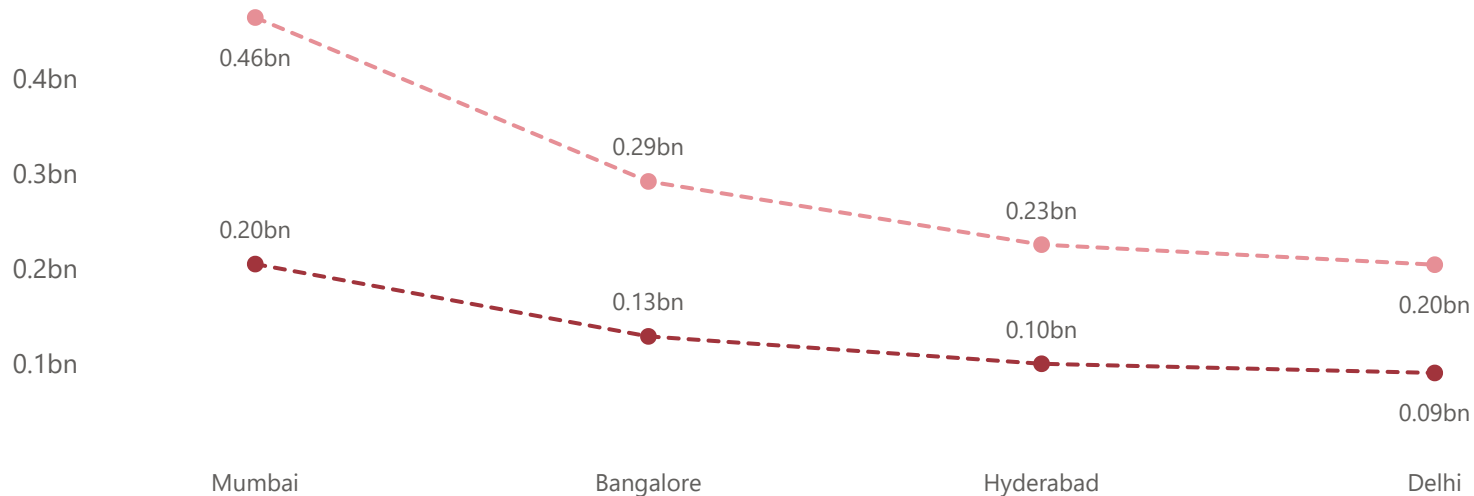
Revenue by week no and category

category ● Business ● Luxury



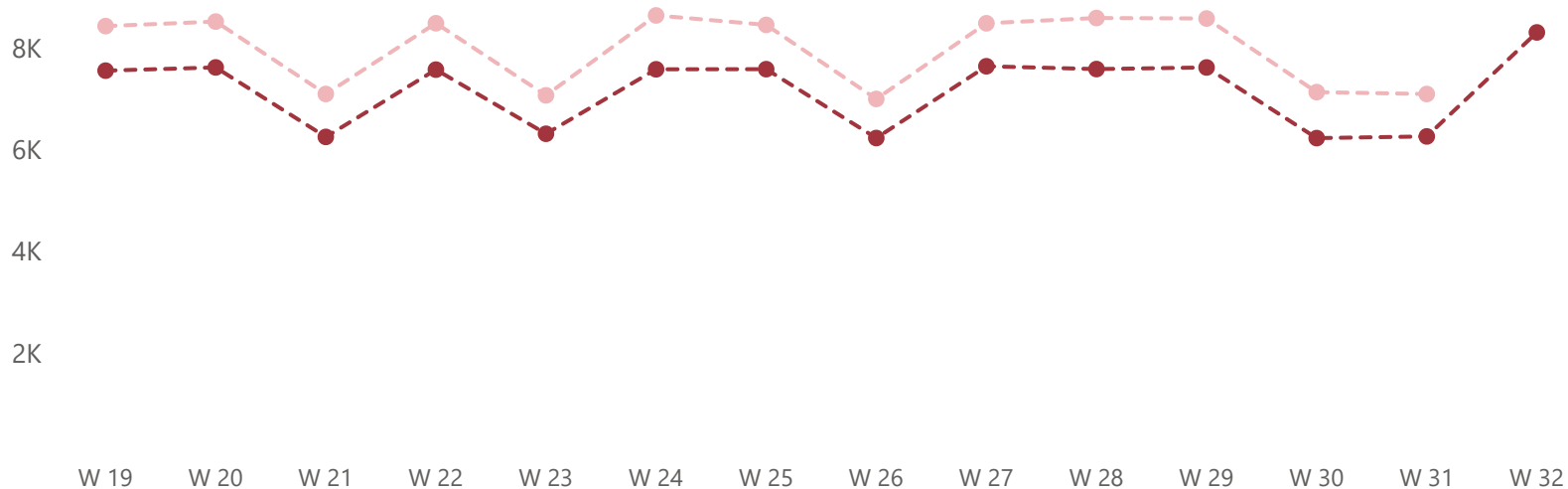
Revenue Trend by City

DAY_TYPE ● Weekday ● Weekend



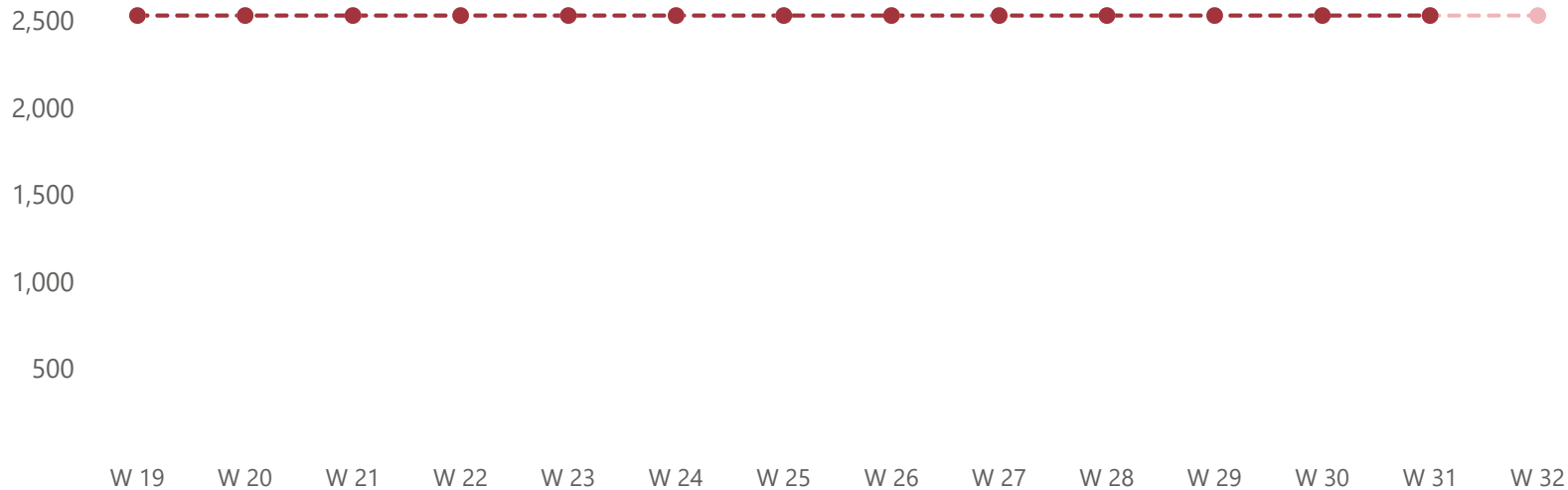
RevPAR by week no and DAY_TYPE

DAY_TYPE ● Weekday ● Weekend



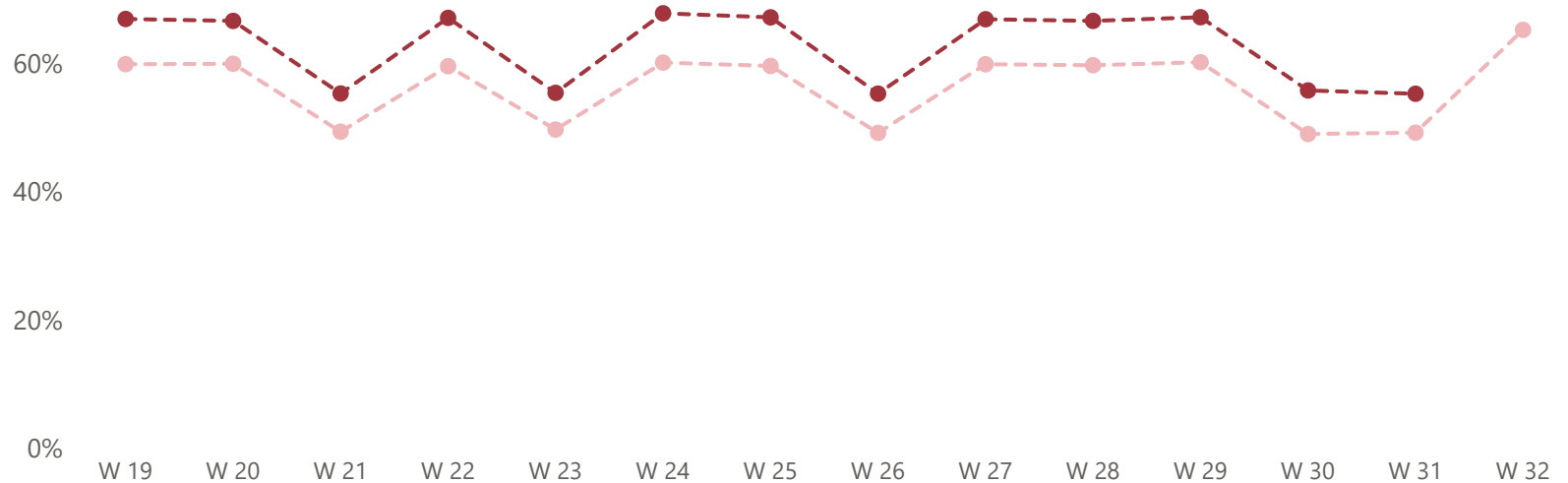
DSRN by week no and DAY_TYPE

DAY_TYPE ● Weekday ● Weekend



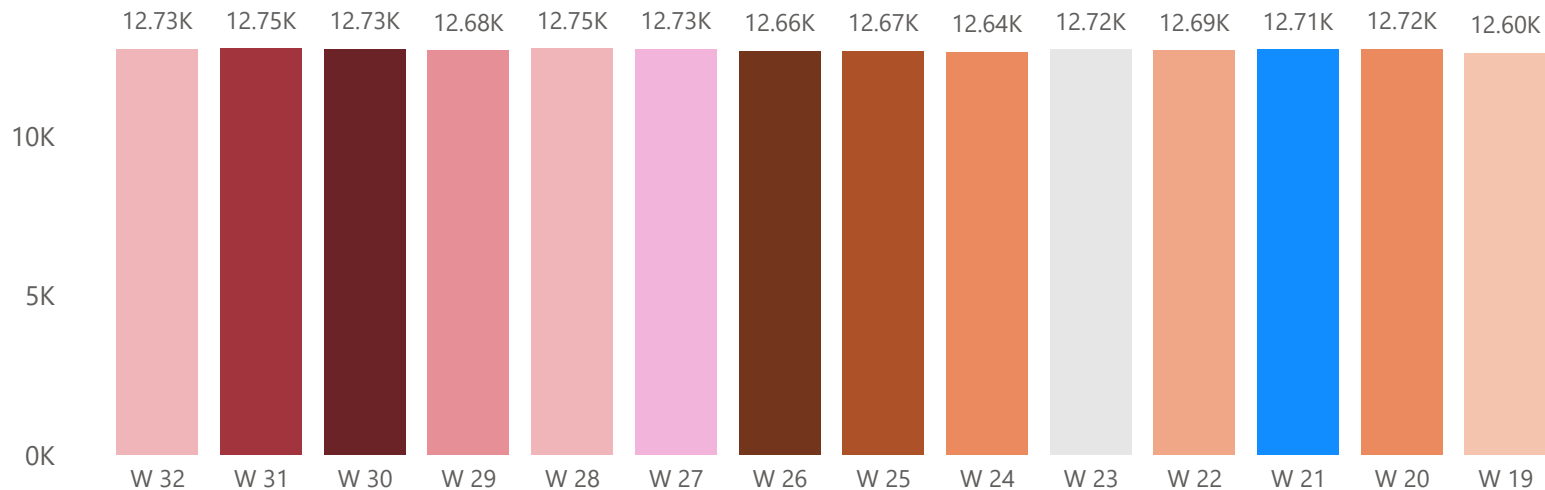
Occupancy % by week no and DAY_TYPE

DAY_TYPE ● Weekday ● Weekend



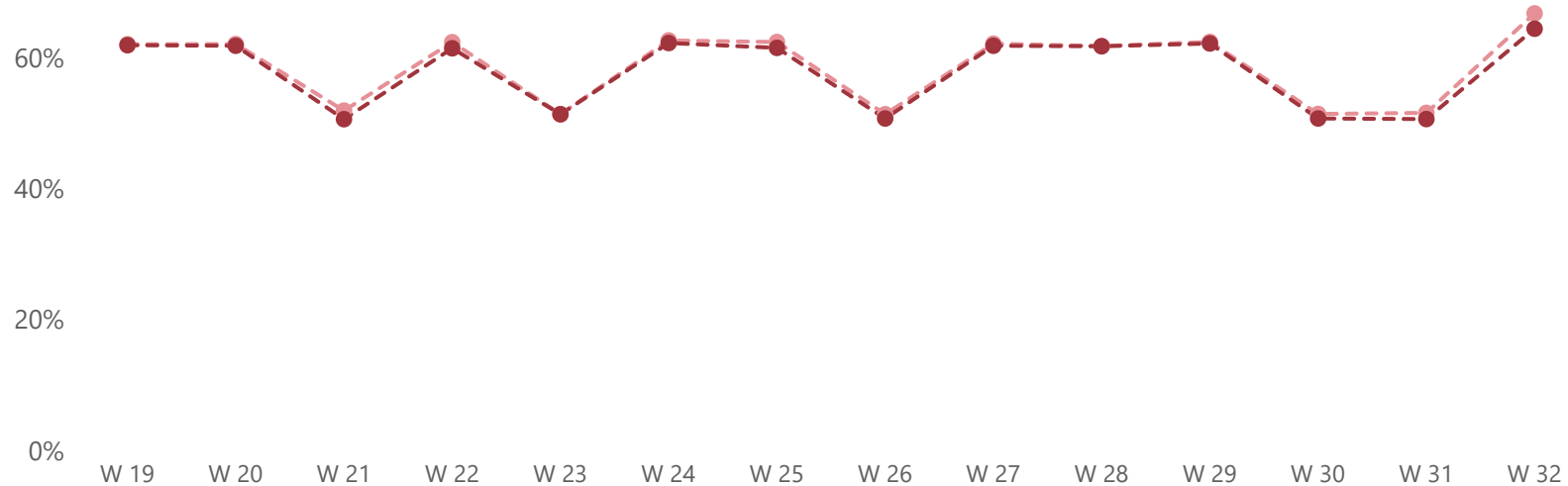
ADR by week no and week no

week no W 32 W 31 W 30 W 29 W 28 W 27 W 26 W 25 W 24 W 23 W 22 W 21 W 20 W 19



Occupancy % by week no and category

category ● Business ● Luxury



Realisation % by week no and DAY_TYPE

DAY_TYPE ● Weekday ● Weekend

