



Over View



Vehicle Type



Revenue



Cancellation



Ratings

149K
Total Booking

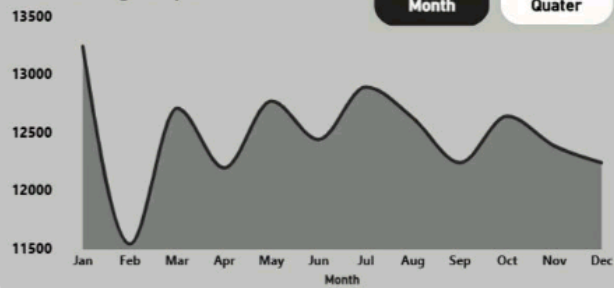
57K
Total Cancel

74M
Total Revenue

3M
Total Distance

21.67
Avg Distance

Total Booking Complete



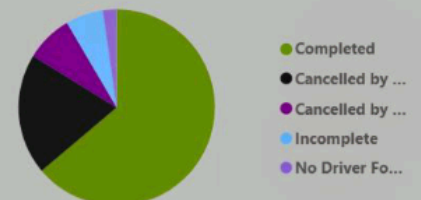
Total Revenue by Vehicle Type



Total Revenue Per Month



Booking Status Breakdown





Over View



Vehicle Type



Revenue



Cancellation



Ratings

Uber

Auto



Completed

Ride Which Complete
Successfully .



Cancelled

Ride Which Cancel
By any reason

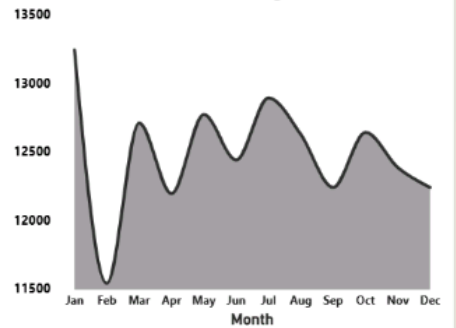


Incomplete

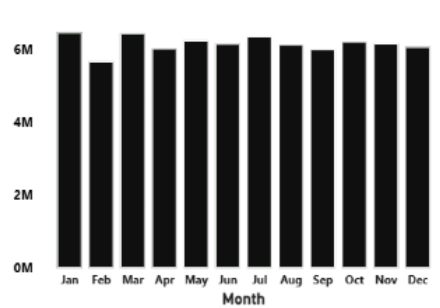
Ride Which Incomplete Due
To any Reason .



Total Booking



Total Revenue





Over View



Vehicle Type



Revenue



Cancellation



Ratings

149K
Total Booking

57K
Total Cancel


74M
Total Revenue


3M
Total Distance

21.67
Avg Distance


Img	Vehicle Type	Total Customer	Total Revenue	Total Booking	Contribution	Total Revenue by Month
	Go Sedan	23330	14169249	27107	522.72	
	Uber XL	4447	2104265	4447	473.19	
	Premier Sedan	16827	8827007	18098	487.73	
	Bike	20183	11441193	22491	508.70	
	Go Mini	28358	14438256	29748	485.35	




UBER



Over View




Vehicle Type



Revenue



Cancellation



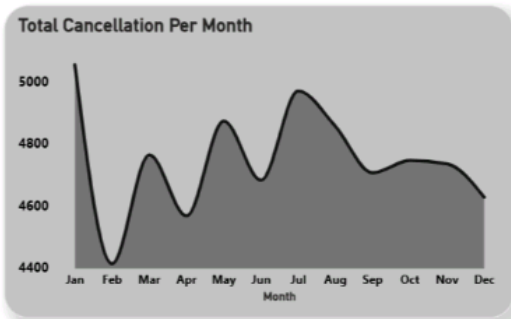
Ratings

149K

Total Booking

57K

Total Cancel Rides



Month

Quater



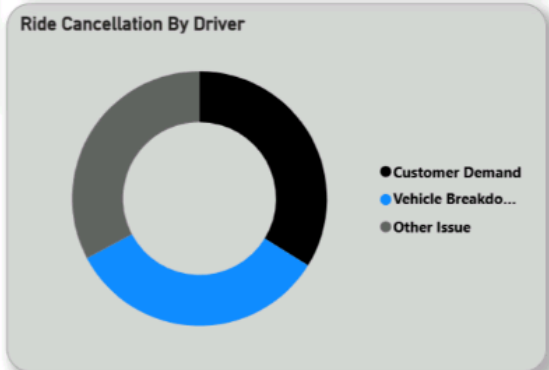
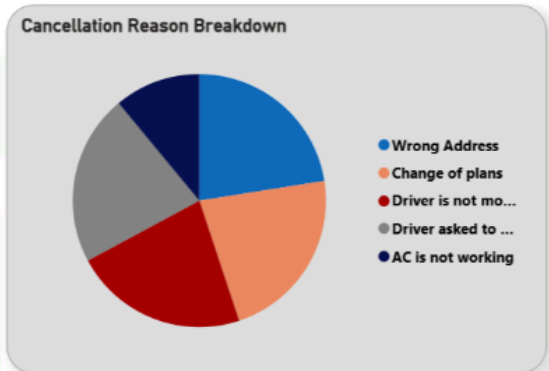














Over View



Vehicle Type



Revenue



Cancellation



Ratings

149K

Total Booking

4.32

Average of Customer Rating

Customer Rating



Go Sedan

4.31



Uber XL

4.33



Premier Sedan

4.32



Bike

4.31

Go Mini

4.32

