



Mughal Online Mart - Shopping & Inventory Management System

PROGRAMMING FUNDAMENTALS PROJECT



DECEMBER 16, 2025
MADE BY: ABDULLAH MUGHAL
GitHub Profile: [Click Here](#)

Contents

Project Overview	2
System Architecture	2
Main Components	2
Data Storage Structure	2
Workflow Diagrams	4
Main Workflow	4
Admin Module Workflow.....	5
Admin Product Management Workflow	6
Customer Module Workflow	7
Shopping Process Flow	8
Discount System Workflow	9
Checkout Process Workflow	10
Stock Updating Process	11
Account Management Workflow	12
Key Features & Functions	13
Admin Features	13
Customer Features	16
Universal Features	19
Technical Implementation Detail	19
Key Algorithms	19
Error Handling	19
Admin Testing	20
Customer Testing.....	20
Conclusion	20

Mughal Online Mart - Shopping & Inventory Management System

Project Overview

A comprehensive C++ console-based application that implements a dual-mode shopping and inventory management system. The system supports both administrator and customer interfaces with robust file-based data persistence.

System Architecture

Main Components

MAIN APPLICATION	
ADMIN MODULE	CUSTOMER MODULE
• Authentication	• Login/Signup
• Product Management	• Shopping Interface
• Inventory Monitoring	• Cart Management
• Sales Reporting	• Bill Generation
• Discount Management	• Settings

Data Storage Structure

Project Directory/

```

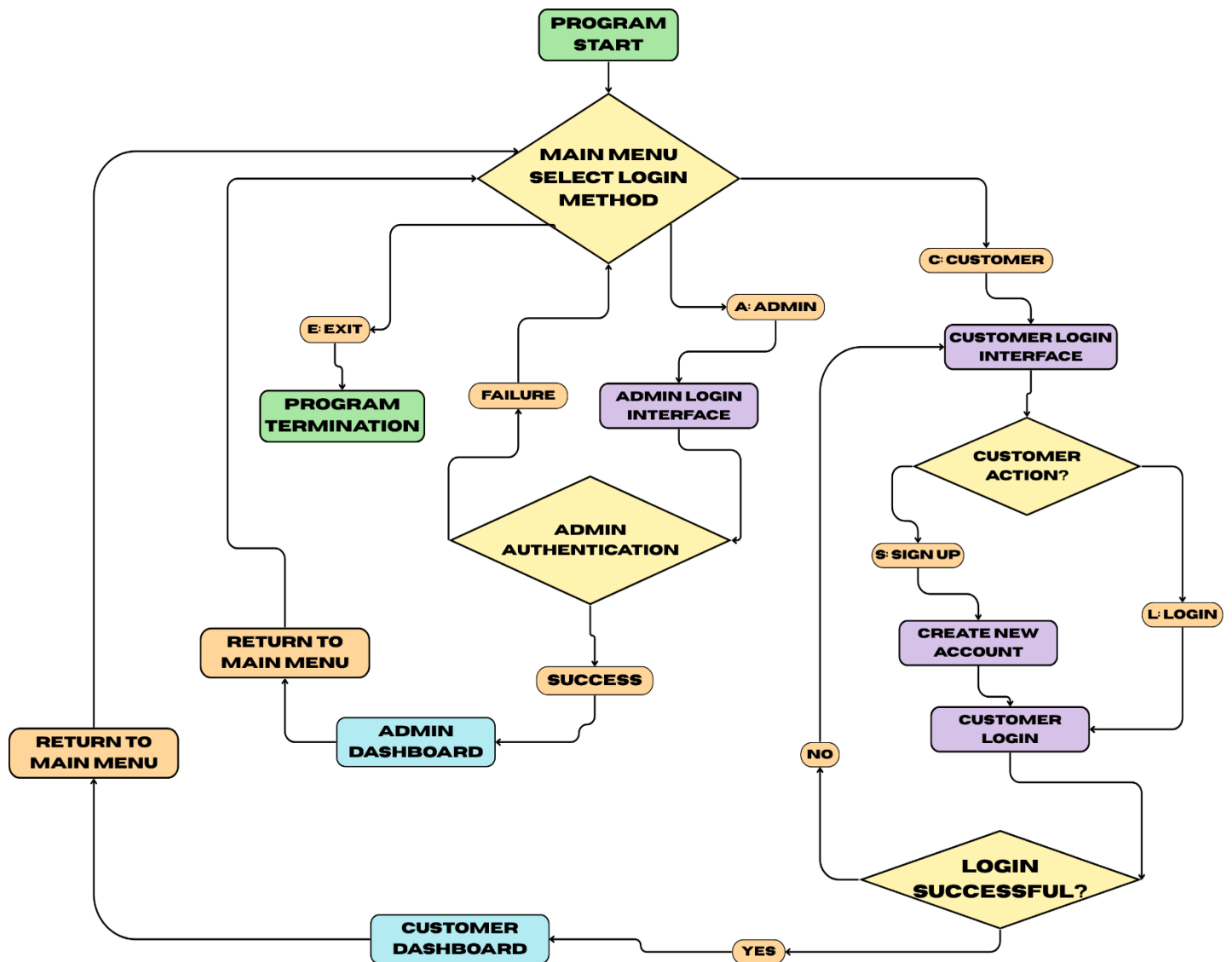
├── Categories/      # Product category files
│   ├── Computer and Electronics.txt
│   └── Beverages.txt

```

- | └─ ... (10 categories)
- | └─ Logins/ # Authentication files
- | └─ Admin Login.txt
- | └─ Customer Login.txt
- | └─ Sales Reports/ # Transaction history
- | └─ Sales.txt
- | └─ Discount Codes/ # Promotional codes
- | └─ Discount & promo Codes.txt
- | └─ Purchase Reports/ # Customer receipts
- └─ {CustomerName}.txt

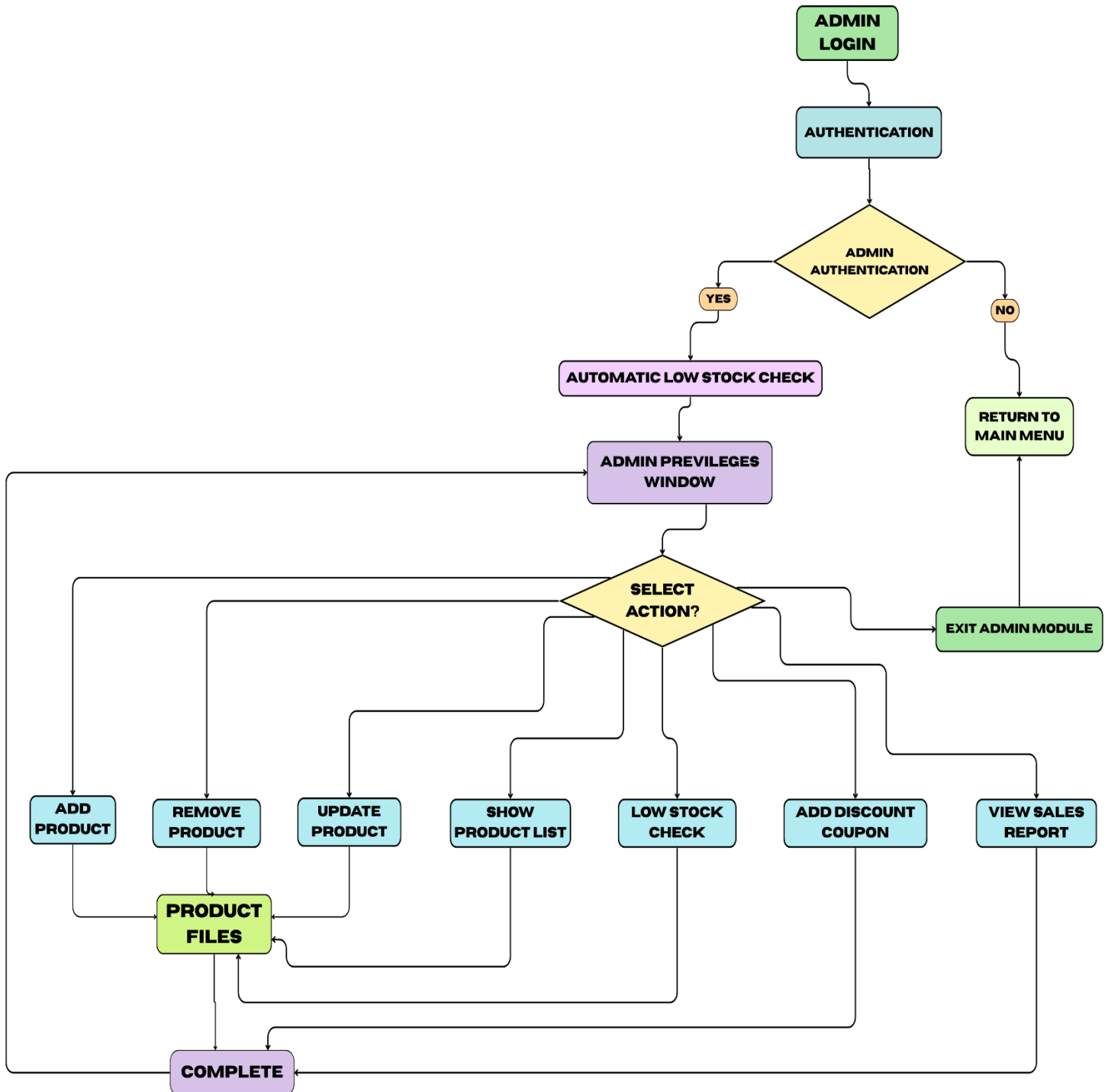
Workflow Diagrams

Main Workflow



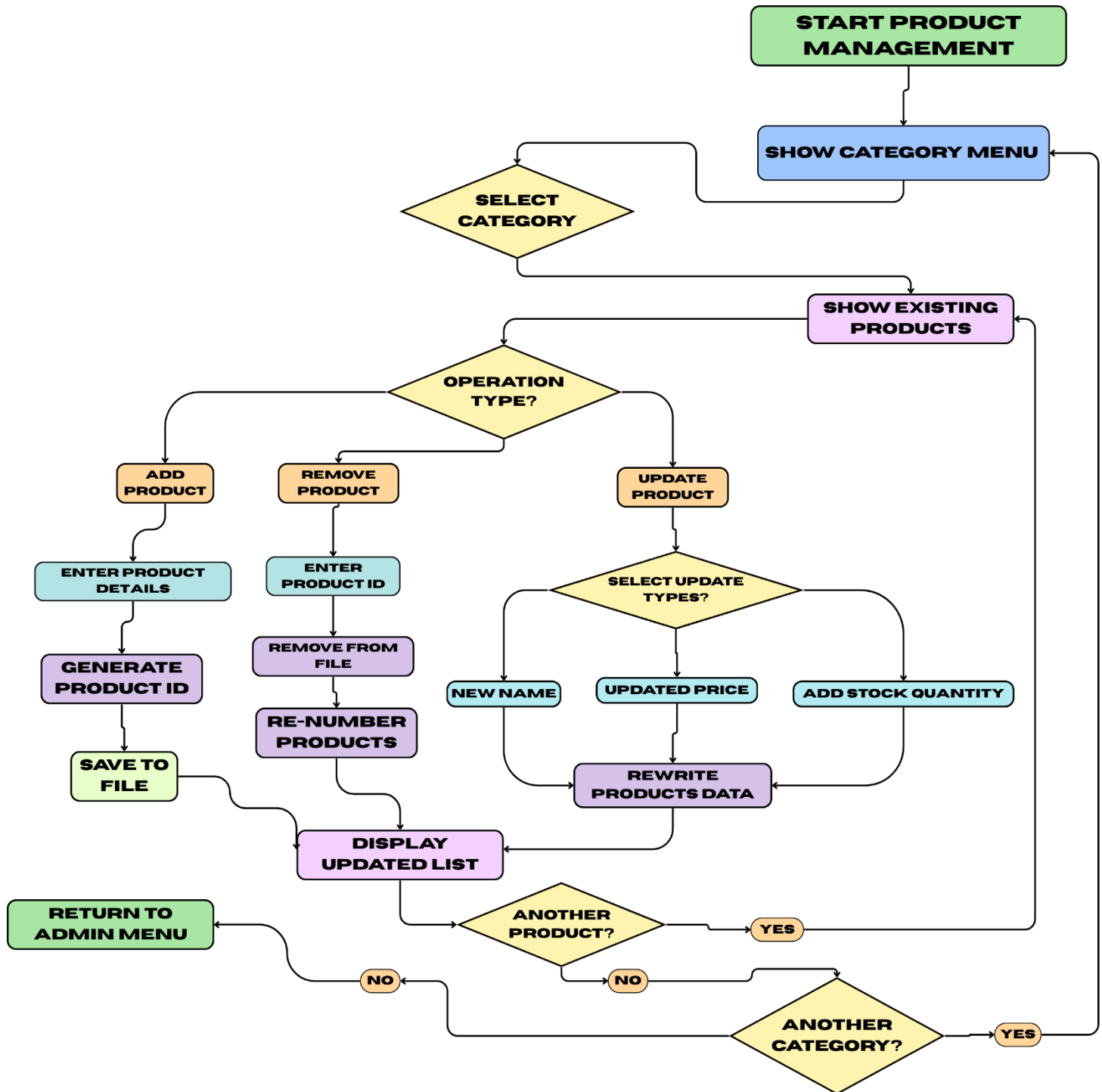
Admin Module Workflow

This below diagram is the most basic functionality described of the Admin Module. User starts with login system then after login he is shown the automatic low stock check and then the Admin Panel is shown to the user from where he can perform different operations. See Diagram:



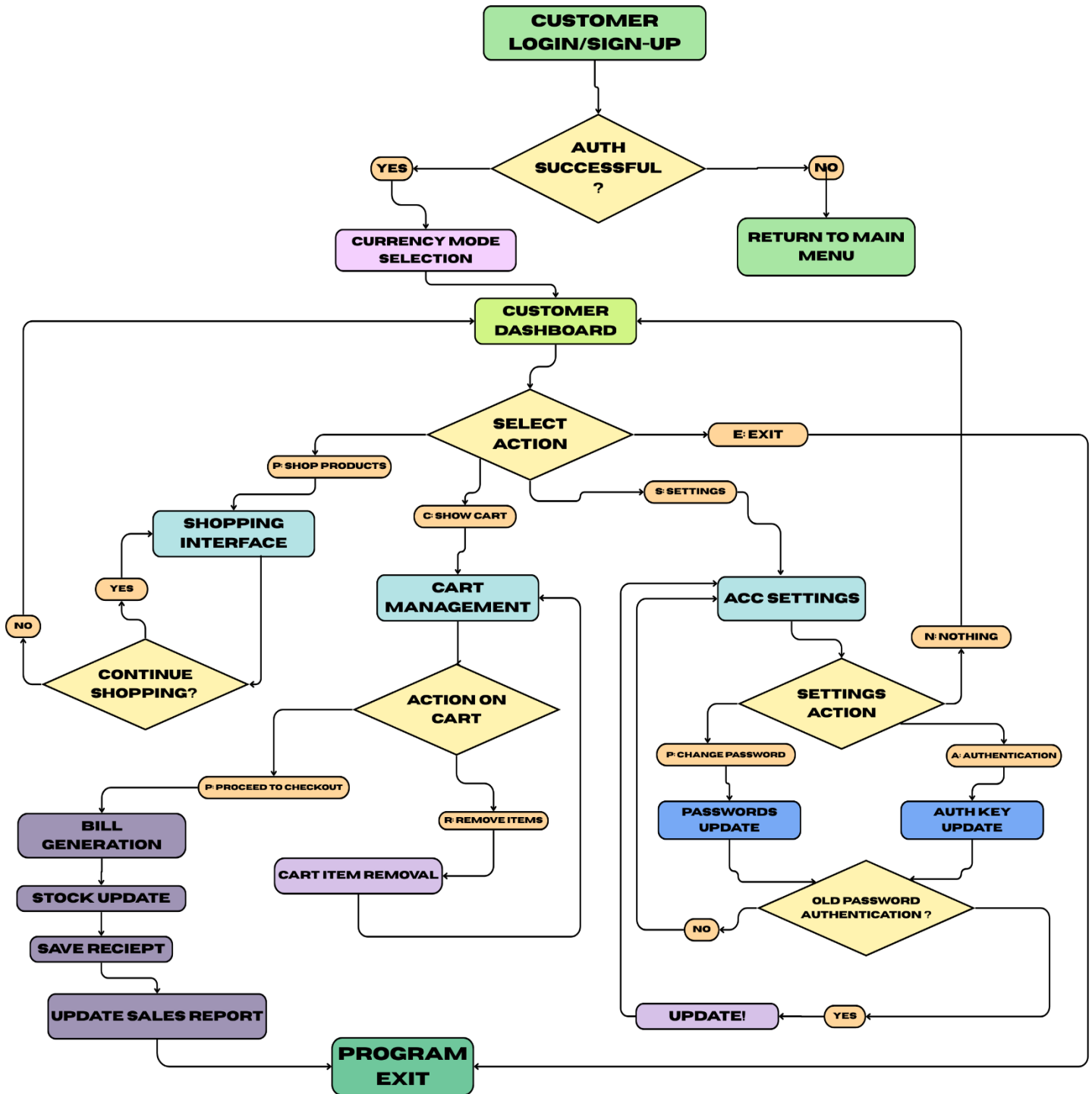
Admin Product Management Workflow

This below flowchart explains the working of the whole Products Data Manipulation. How the admin the changes that admin makes are reflected at the backend of the program. And how this data is stored in the files. See Diagram:



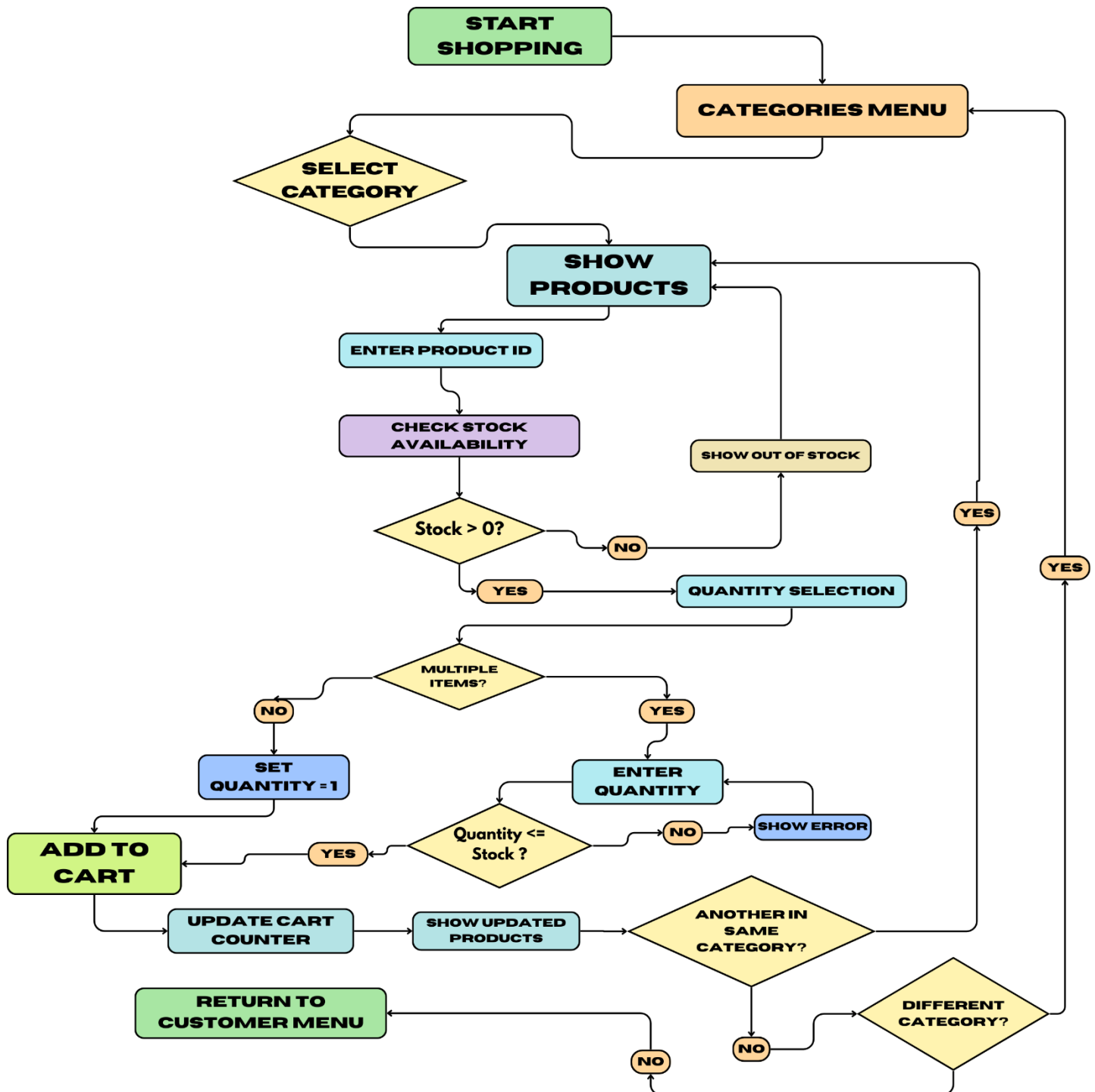
Customer Module Workflow

This Workflow is the basic flow in which the Customer Module is operating. It start's with the login/sign-up method for new/old customers after that user comes to the dashboard and perform whatever operation he wants from the Selection. See Diagram:



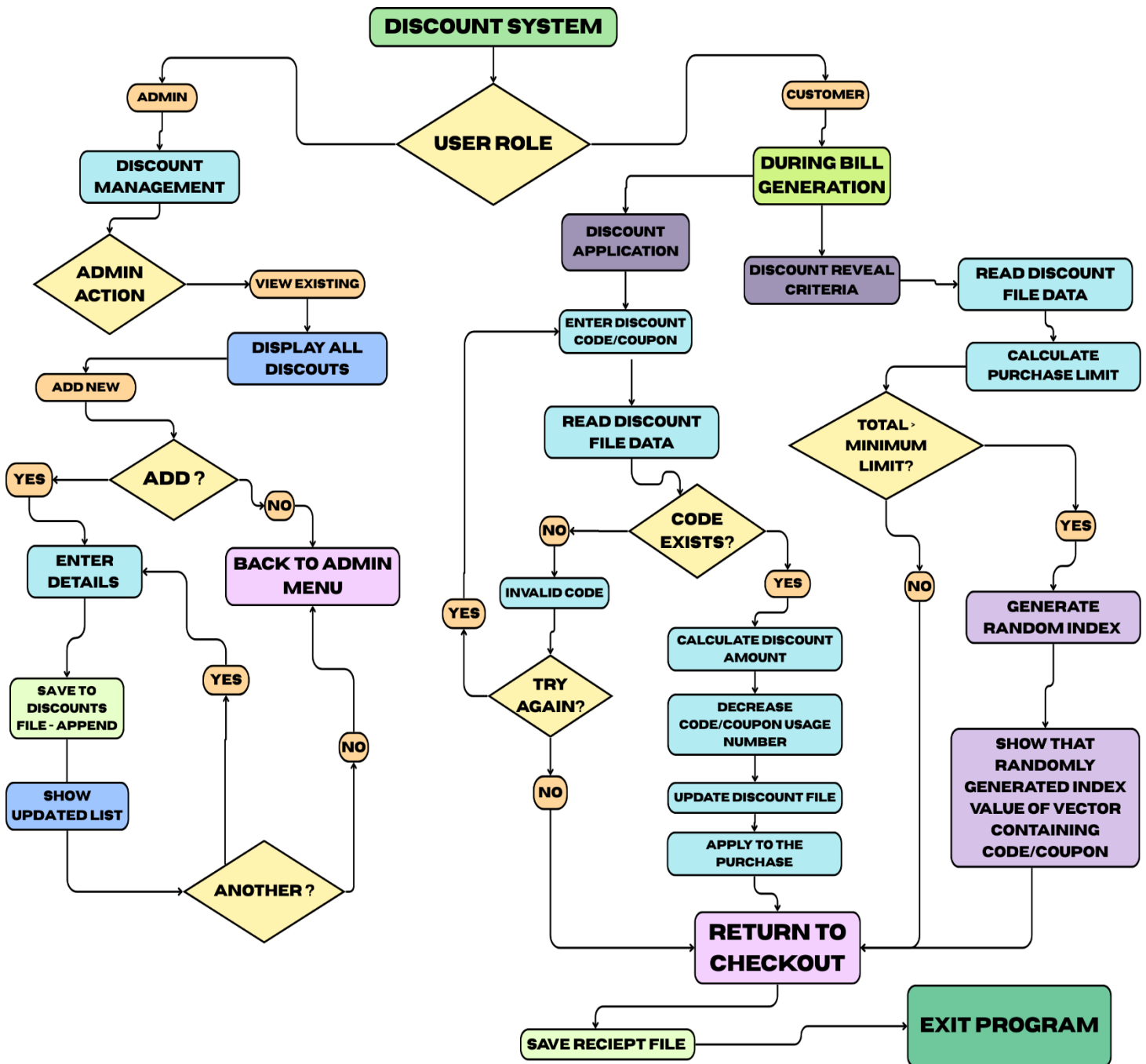
Shopping Process Flow

This below workflow diagram explains clearly how the module of shopping system is working. User start with selecting a category and then adds as much products as he wants then he proceeds to the checkout after going onto the show cart. This below diagram is used to visualize how it's being done in the backend:



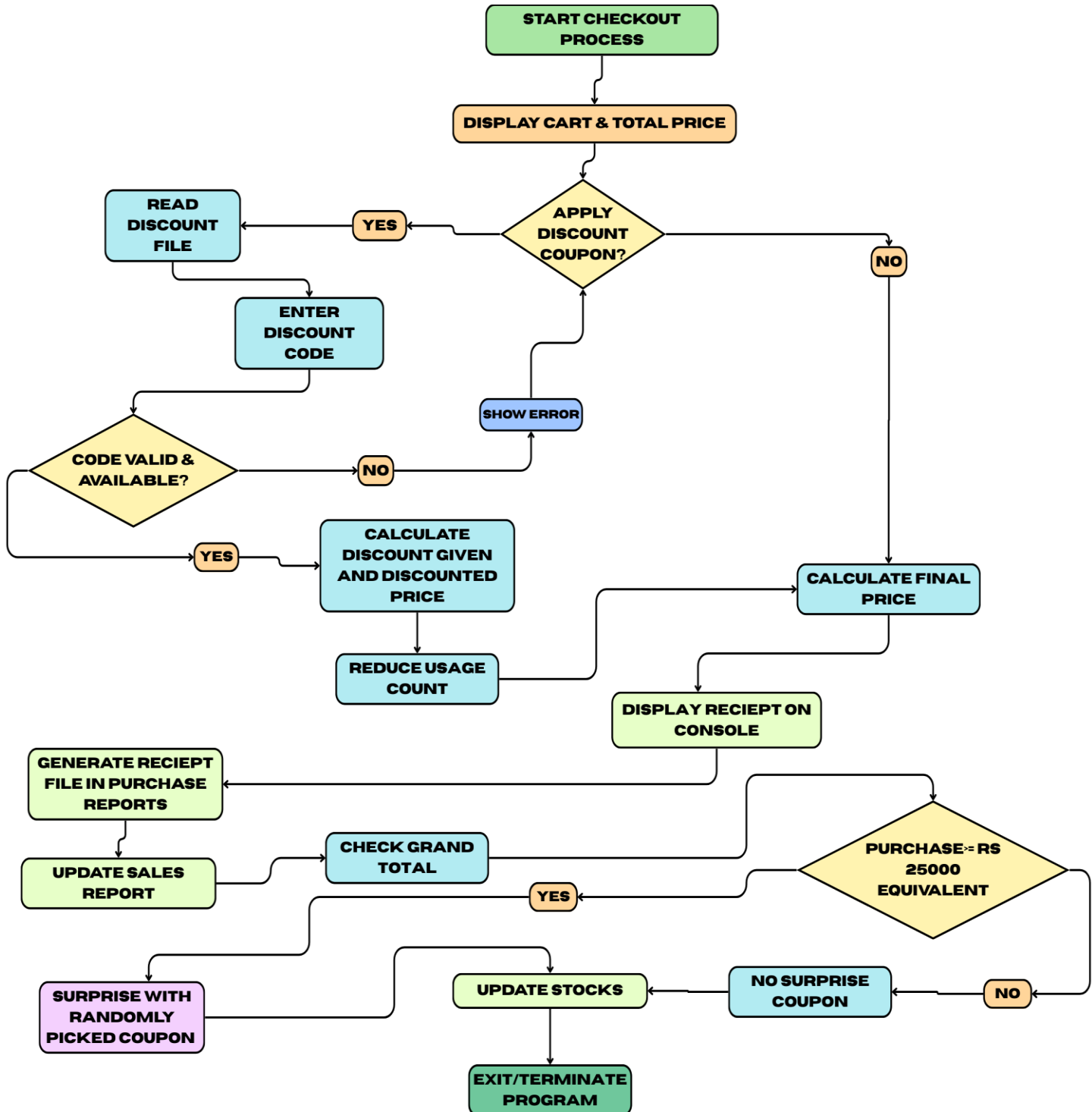
Discount System Workflow

This Discount System and its application is based on the concept of User Engagement and Experience. This discount may help in retaining customer on whether Web-based or mobile based App. Below is its workflow diagram that explains how it is revealed to the user and how do the Admin Set-ups these codes in just one flowchart though both Admin and Customer sides aren't connected to one another in any way for this Misc module. See Universal Diagram:



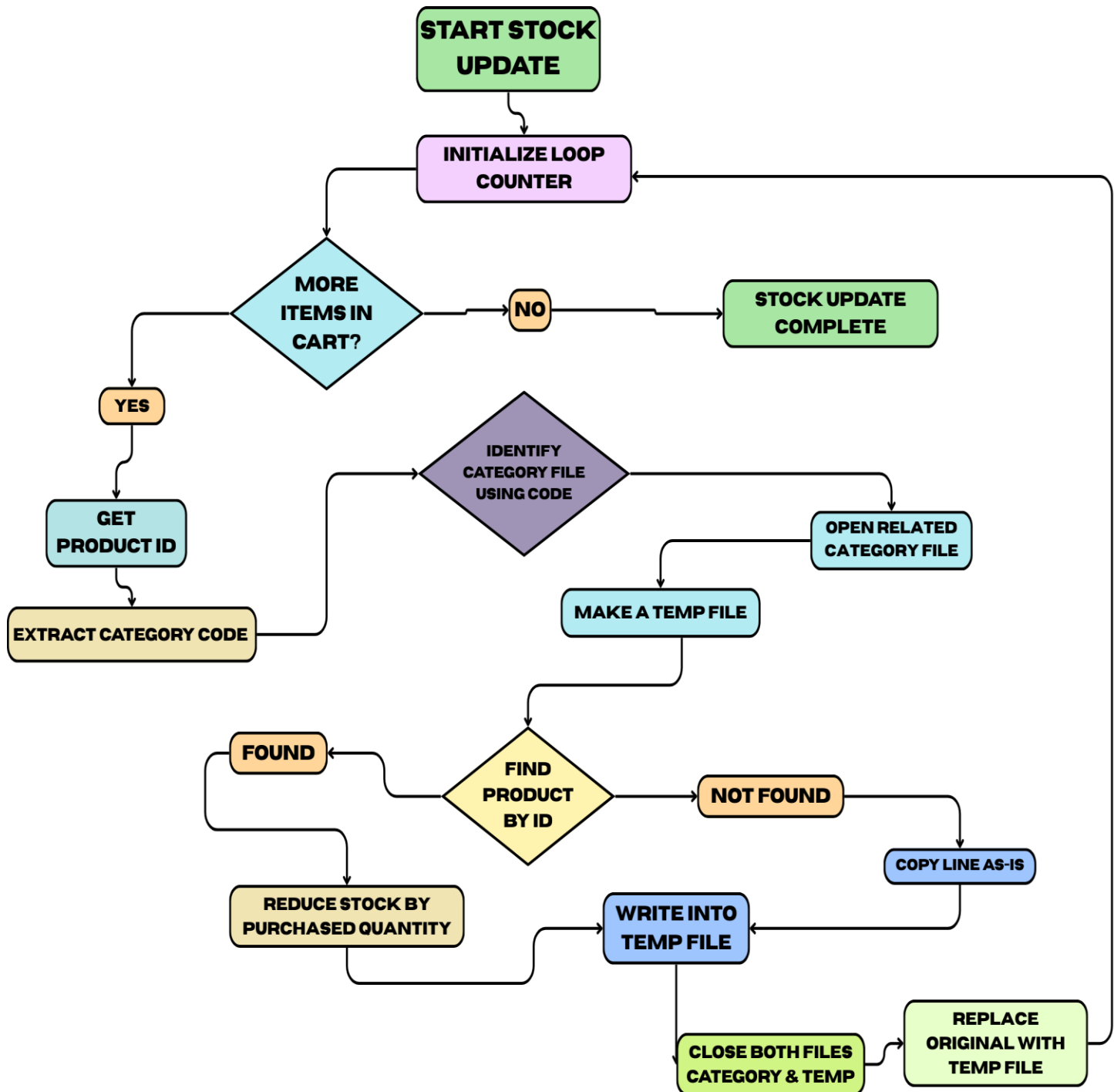
Checkout Process Workflow

The checkout Process start with first displaying the products user added to the cart after that he is questioned about the Discount Coupon/Code, if It's valid discount will be applied and then displayed on the console after that whole data will be appended to the file and then the stock will be updated. And sales data will be appended to the Sales file so that Admin can review it later.



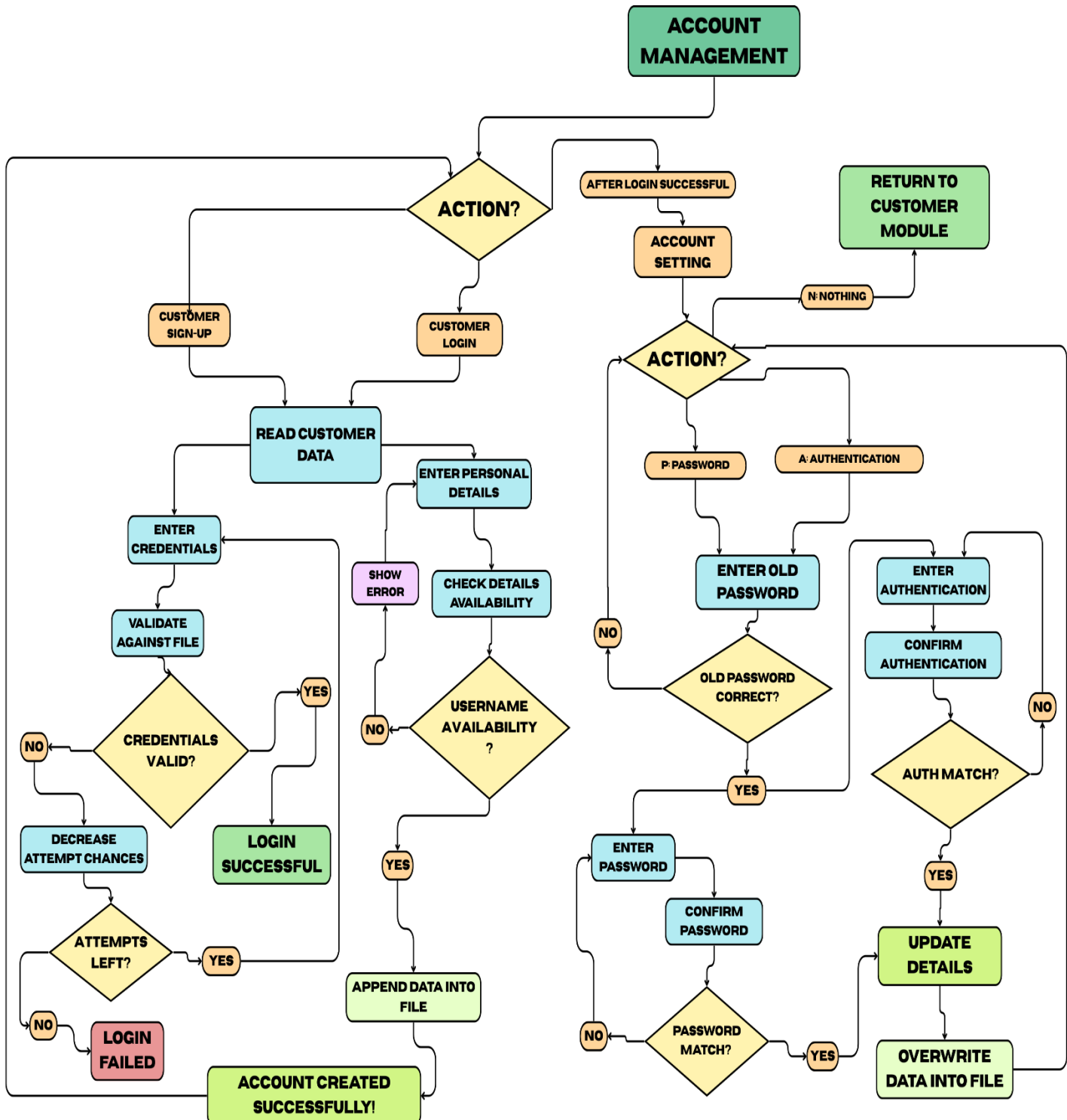
Stock Updating Process

After applying a discount, the stock update process iterates through each product ID in the shopping cart. The size of the cart determines the loop count. Each ID is broken down to identify a category prefix, which is then used to select the correct product file. The system finds the specific product's position in that file and rewrites its stock quantity to reflect the purchase.



Account Management Workflow

This Is the whole working that explains the whole working of Multiple customers' accounts Management. How the sign Up is done and how the Login system works Plus the Additional step that the user can perform is to change his password and Authentication Key!



Key Features & Functions

Admin Features

1. **Authentication:** Secure 3-step login (Name, Password, Authorization)

```

D:\coding\C++_Project\Shop | X + v
----- Welcome To Admin Login Inteface -----

You have to Login First if you want to use the Administrator Previleges

Enter Admin name: Abdullah Mughal
Enter Admin Password: Mughal-scri_123
Enter Two Step authentication: Coders Heart

Login Successful
You are now allowed to use the previliges of the Administrator
Press any key to continue . . . |

```

2. **Product Management:**

- Add products with auto-generated IDs

Before:

```

Existing Products in this Category are:
ID          Name          Price    Stock
-----
DH-1        Steel-Nails-Pack        500      150
DH-2        Hammer                1500      50
DH-3        Wrenches-Set           3500      40
DH-4        Screw-Drivers-Set      3000      45
DH-5        First-Aid               2500      35
DH-6        Adhesive-Tape           350      100
Enter Product Name: Drill Nozzeles
Enter Product Price: 2500
Enter Product Stock: 35|

```

After:

```

Existing Products in this Category are:
ID          Name          Price    Stock
-----
DH-1        Steel-Nails-Pack        500      150
DH-2        Hammer                1500      50
DH-3        Wrenches-Set           3500      40
DH-4        Screw-Drivers-Set      3000      45
DH-5        First-Aid               2500      35
DH-6        Adhesive-Tape           350      100
DH-7        Drill-Nozzeles          2500      35

Product Added to Successfully!

Do you want to add another product? (Y/N): |

```

- Remove products by ID

Before:

MUGHAL ONLINE MART - SHOPPING & INVENTORY MANAGEMENT SYSTEM

Existing Products in this Category are:

ID	Name	Price	Stock
DH-1	Steel-Nails-Pack	500	150
DH-2	Hammer	1500	50
DH-3	Wrenches-Set	3500	40
DH-4	Screw-Drivers-Set	3000	45
DH-5	First-Aid	2500	35
DH-6	Adhesive-Tape	350	100
DH-7	Drill-Nozzeles	2500	35

Now, Enter the Product you want to remove from the file,
Beware you have to write the ID(Ex. CBX-1) correctly as it's case sensitive: dh-1|

After:

Existing Products in this Category are:

ID	Name	Price	Stock
DH-1	Hammer	1500	50
DH-2	Wrenches-Set	3500	40
DH-3	Screw-Drivers-Set	3000	45
DH-4	First-Aid	2500	35
DH-5	Adhesive-Tape	350	100
DH-6	Drill-Nozzeles	2500	35

Product Removed Successfully!

Do you want to remove any other product(Y/N): |

o Update product details

Before:

Existing Products in this Category are:

ID	Name	Price	Stock
SB-1	Blue-Pen-(set-of-12)	450	100
SB-2	Ballpoint-Pen-(12-black)	450	100
SB-3	Lead-Pencil-(12pieces)	350	100

Now, Enter the Product by ID, that you want to edit

Note: the ID of Product cannot be changed

Enter ID: sb-2

Do you want to Rewrite Product Name(Y/N): y

Enter Updated Name: Black Pen (set of 12)

Do you want to Change Product Price(Y/N): n

Do you want to Add more Stock(Y/N): n

After:

Existing Products in this Category are:

ID	Name	Price	Stock
SB-1	Blue-Pen-(set-of-12)	450	100
SB-2	Black-Pen-(set-of-12)	450	100
SB-3	Lead-Pencil-(12pieces)	350	100

- View all products by category – Just Read the data of Category Files

3. Inventory Control:

- Automatic low stock detection (≤ 5 items)
- Zero stock notification

```

D:\coding\C++_Project\Shop | x + v
----- LOW STOCK REPORT -----
ID          NAME          Price      Stock

All Products from each Category have sufficient Stock!
Press any key to continue . . .

Going onto the Previleges Window!
Press any key to continue . . . |

```

4. Sales & Reports:

- View sales transaction history
- Monitor customer purchases

```

----- Sales Report Window -----
Reading the Data of Sales Report. Please wait!
Press any key to continue . . .
Name: Abdullah-Mughal      Grand_Total: 116.07
Name: saad-hassan          Grand_Total: 8100.00
Name: Talha-Adnan          Grand_Total: 21.24
Name: Affan-Farooq         Grand_Total: 260.96
Name: Ebad                 Grand_Total: 4200.00
Name: Abdullah-Mughal      Grand_Total: 215.11
Name: Ebad                 Grand_Total: 145.65
Name: Affan-Farooq         Grand_Total: 49.55
Name: Zain-Ul-Abiden       Grand_Total: 364.58
Name: Huzaifa-Abdur-Rahman Grand_Total: 71000.00
Name: Abdullah-Mughal      Grand_Total: 493.77
Name: Abdullah-Mughal      Grand_Total: 71.16
Name: Zain-Ul-Abiden       Grand_Total: 409.65
Currency Type: Euro
Currency Type: Dollars
Currency Type: Dollars
Currency Type: PKR
Currency Type: Dollars
Currency Type: Euro
Currency Type: Euro

-----
END OF SALES REPORT
-----
Press any key to continue . . . |

```

5. Discount Management:

- Create and manage discount coupons
- Set usage limits

```
----- Introduce New promo/Discount Coupon Window -----
Existing Discount or promo codes are:
ProPakistani    10    24
HappyFriday     20     4
WinterSpecial   5     50
SummerSpecial   5     50
StayAtHome      10    30
IndependenceDaySpecial 15    5
CrazyPakistani  7.5   23
HappyChristmas  10    50

Enter A new Discount or promo code (Ex. IFellForIt, avoid spaces): PresentDay

How much Discount or promo it'll offer to a customer(can be 2.5, 7.5 etc): 10
How much customers can avail it on basis of Come First, Served First(like 10 / 20 / 50): 18

New Code is now added to the Discount file!
```

Customer Features

• Account Management:

- New account creation
- Secure login system

```
----- Customer Login Interface -----

Choose your MMethod
Method      Keyword
Login       L
SignUp      S

Your Choice: L

Enter your name: Zunaira

Enter Password: zunaira123

Enter your Unique Authorization: CS Assistant

You are an authorized Personnel
Press any key to continue . . . |
```

- Password and authorization updates

```
----- Account settings -----

Operation      Keyword
Change Password    P
Update Authorization  A
Nothing           N

Your choice: |
```

- **Shopping Experience:**

- Multi-currency support (USD, EURO, PKR)

```

----- Currency Mode Setting -----
Before moving further,
Please tell us in what currency would you like to see products prices and bills?
Note: The selection can only be made between USD / EURO / PKR(default)

Currency      keyword
USD           1
Euro          2
PKR           3

Your Choice: 1
currency mode set!

Press any key to continue . . . |

```

- Category-based product browsing

```

----- Shopping and Adding to Cart-----
Select Product Category:
Categories      Keyword
Computer and Electronics  1
Beverages       2
Kitchen Accessories  3
Diy & Hardware    4
Sports and Outdoors  5
Bedroom Equipment  6
Stationery and Books  7
Bath/Wash-room Equipmment  8
Beauty and Personal Care  9
Perfumes and Fragrances  10
Enter your choice: |

Product ID  Product Name      Price      Stock Available
-----
CE-1       Audionic-Headphones  30.09      33
CE-2       Gaming-KeyBoard/mouse  24.78      96
CE-3       Bluetooth-Speakers   26.55      42
CE-4       Fast-Charger-33W-Ctype  15.93      46
CE-5       Zero-headphones      28.32      43
CE-6       Apple-buds           44.24      35
CE-7       VGA-HDMI-Converter   1.77       150
CE-8       HD-TV-Monitor-33'Inch  477.84     14
CE-9       16gb-DDR5-RGB-RAM    19.47      50
CE-10      RTX-3090-Graphics-Card  265.47     25
CE-11      Laptop-Cooling-Fan    6.37       75

Enter Product by ID you want to add into your Cart: ce-8
The Product You Have Selected is HD-TV-Monitor-33'Inch
Do you want multiple items? (Y/N) n
Product added to the Cart!

```

- Real-time cart management

```

----- Shopping Cart List -----
ID      NAME      PRICE  QUANTITY  TOTAL PRICE
CE-8    HD-TV-Monitor-33'Inch  477.84  1  477.84
BPC-1    Face-Masks    1.59  15  23.89

Total Price is 501.73

End of Cart List

-----

You can directly Perform the Following Actions:

      Action      Keyword
Proceed To Checkout      P
Remove Product           R
Go Back                  E

Your Choice: |

```

```

----- Shopping Cart List -----
ID      NAME      PRICE  QUANTITY  TOTAL PRICE
CE-8    HD-TV-Monitor-33'Inch  477.84  1  477.84
BPC-1    Face-Masks    1.59  15  23.89

Total Price is 501.73

End of Cart List

----- Remove Something from cart -----

Enter Product by ID that you want to remove from your Cart: BPC-1

You've Selected the Product: Face-Masks

Do You want to DO with this Product?
Remove Whole Product      Press W
Remove Some of the Quantity      press S

Your Choice: s

Enter Number of items you want to remove of this product: 8|

```

```

----- Shopping Cart List -----
ID      NAME      PRICE  QUANTITY  TOTAL PRICE
CE-8    HD-TV-Monitor-33'Inch  477.84  1  477.84
BPC-1    Face-Masks    1.59  7  23.89

Total Price is 501.73

End of Cart List

The Product has been successfully Removed/Updated from the Cart!

```

- **Checkout System:**
 - Cart review and editing
 - Discount code application
 - Automatic receipt generation
 - Surprise coupon generation for large purchases

```

Customer Name: Zunaira
-----
Items Bought! -----
NAME                PRICE      QUANTITY    TOTAL PRICE
HD-TV-Monitor-33'Inch  477.84      1          477.84
Face-Masks           1.59        7          23.89
End of List!
-----
Grand Total: 501.73
-----
Do you have a discount coupon (Y/N): y
Please Enter your Discount Coupon: HappyFriday
Total Discount Given: 100.35
Grand Price After Discount: 401.39
Your Reciept has been Generated Successfully!
Thanks for Shopping From Us!
A COPY of your Reciept has been Saved Successfully in our storage!

Just some little steps to be done and you're good to go!
For Purchasing over 88.49, Equivalent to Rs 25000,
You've Won a discount coupon to be used next time:
IndependenceDaySpecial
Make Sure to Remeber this also the wording in Lower & Upper case

```

Universal Features

1. **Currency Conversion:** Real-time price conversion
2. **File-based Persistence:** All data stored in text files
3. **Error Handling:** Input validation and file operation checks
4. **User-friendly Interface:** Clear menus and prompts

Technical Implementation Detail

Key Algorithms

1. **Auto ID Generation:** ShortCode + "-" + to_string(count);
2. **Low Stock Detection:** Iterates through all category files
3. **Cart Management:** Vector-based dynamic storage
4. **Discount Application:** Percentage-based calculation

Error Handling

- File operation validations
- Input type checking
- Stock availability verification
- Duplicate username prevention

```
----- Make a new Account -----  
  
Enter the details asked!  
  
Enter your Name: Ebad  
This User Name Already Exists. Please try a different one  
  
Enter your Name: |
```

Admin Testing

1. **Login Test:** Verify authentication with correct/incorrect credentials
2. **Product Management:** Add, remove, and update products
3. **Stock Check:** Verify low stock detection accuracy
4. **Sales Report:** Generate and view sales data

Customer Testing

1. **Account Creation:** Test duplicate username prevention
2. **Shopping Flow:** Complete purchase from selection to receipt
3. **Cart Operations:** Add, remove, and update cart items
4. **Currency Conversion:** Test different currency displays
5. **Discount Application:** Apply valid and invalid discount codes

Conclusion

This project demonstrates comprehensive application of C++ programming fundamentals including:

- File I/O operations
- Data structures (structs, vectors)
- Control structures
- Functions and modular programming
- User interface design
- Error handling
- Real-world problem solving

The system provides a solid foundation for an inventory management and e-commerce system with potential for expansion into a full-featured commercial application.

Document Version: 3.0

Last Updated: 19 December 2025

Project Author: Abdullah Mughal

Programming Language: C++

File Type: Console Application