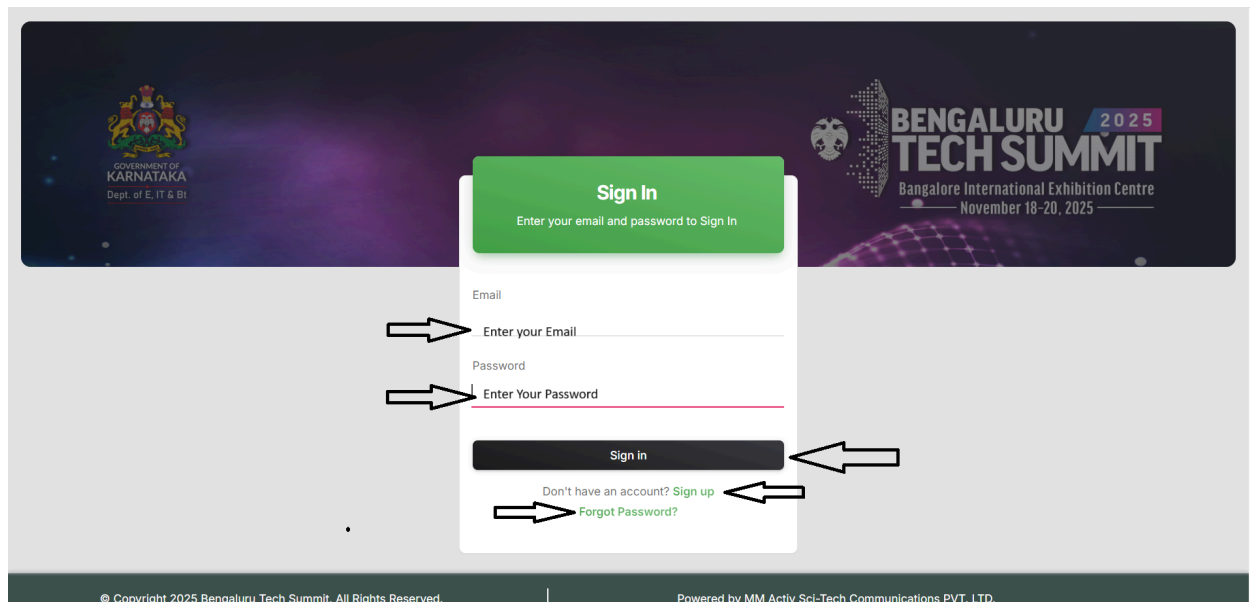


# ✓ Bengaluru Tech Summit 2025 Exhibitor Portal – Easy Guide for Exhibitors

This guide will help you use the Bengaluru Tech Summit 2025 portal step by step.

## 🔑 1. How to Log In

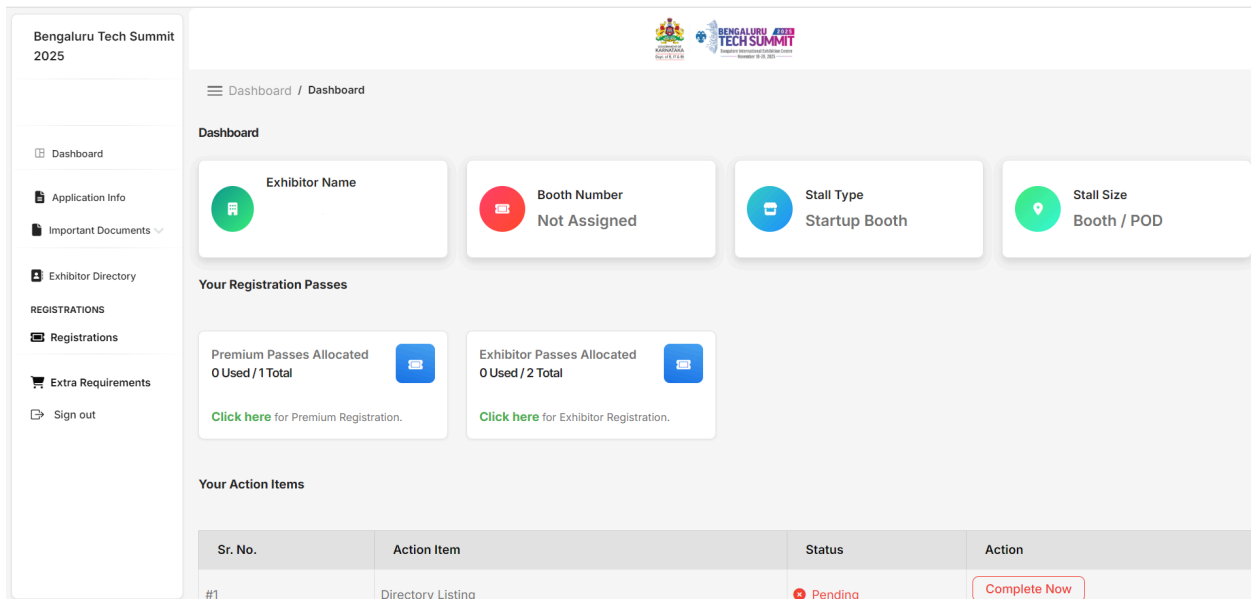


© Copyright 2025 Bengaluru Tech Summit. All Rights Reserved. | Powered by MM Activ Sci-Tech Communications PVT. LTD.

- Go to: <https://bengalurutechsummit.com/portal/login>
- Type your **Email ID** and **Password**

- Click the **Sign in** button
- If you forgot your password, click **Forgot Password** to reset it

## 2. Dashboard Overview



The screenshot shows the dashboard for Bengaluru Tech Summit 2025. The left sidebar contains navigation links: Dashboard, Application Info, Important Documents, Exhibitor Directory, REGISTRATIONS, Registrations, Extra Requirements, and Sign out. The main content area displays the following information:

- Dashboard / Dashboard** (Breadcrumb)
- Dashboard** (Section Header)
- Exhibitor Name**: Not Assigned
- Booth Number**: Not Assigned
- Stall Type**: Startup Booth
- Stall Size**: Booth / POD
- Your Registration Passes**
  - Premium Passes Allocated**: 0 Used / 1 Total. [Click here](#) for Premium Registration.
  - Exhibitor Passes Allocated**: 0 Used / 2 Total. [Click here](#) for Exhibitor Registration.
- Your Action Items**

Sr. No.	Action Item	Status	Action
#1	Directory Listing	Pending	<a href="#">Complete Now</a>

- After logging in, you will see:
  - **Booth Number**
  - **Stall Type and Size**
  -
- You can also
  - See how many **Team Passes** (Exhibitor) are given to you

## 3. Application Info (Form Details)

Bengaluru Tech Summit  
2025

Dashboard

Application Info

Important Documents

Exhibitor Directory

REGISTRATIONS

Registrations

Extra Requirements

Sign out

Dashboard / Application Info

Application Info

Registration Date

Application No: TIN-BTS2025-EXHST-451

Date: 2025-06-

Company Details

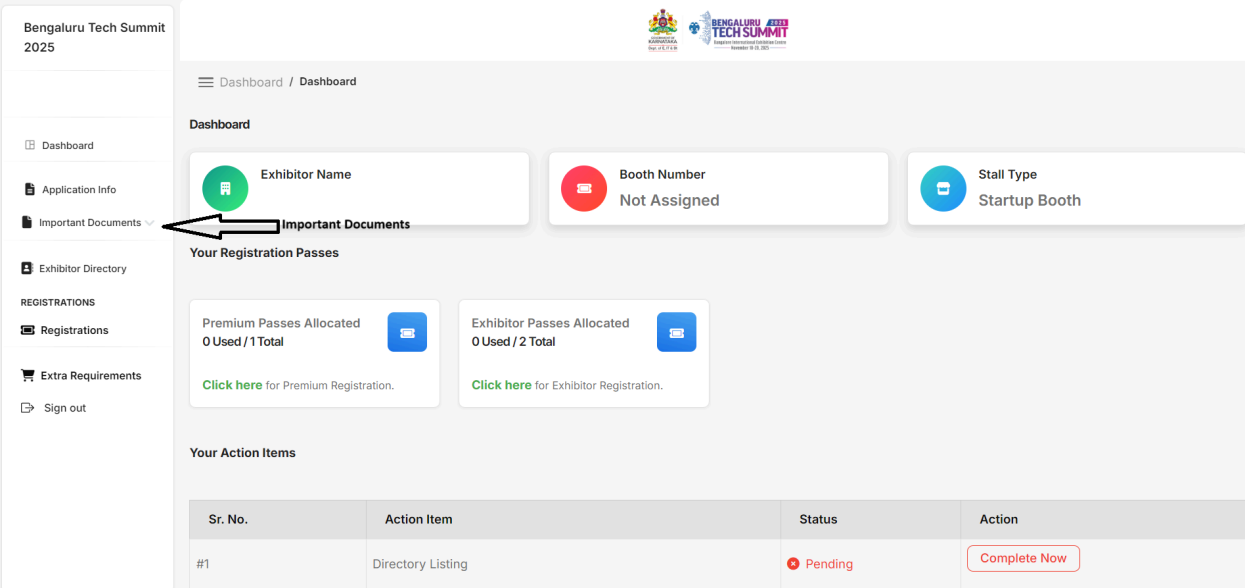
Billing Country:	GST Compliance:	GST Number:
India	Yes	
PAN Number:	TAN Number:	
	Not Provided	
Company Name:	Company Address:	Postal Code:
City:	State:	Company Contact/Landline No:
Bengaluru	Karnataka	
Company Email:	Website:	

- This section shows your **Application Number**  
Example: **TIN-BTS2025\_EXHST\_**

You can also see all the details you filled out during the registration form:

- Company name
- Contact person
- Stall size and type
- Other information submitted

## 4. Important Documents



Bengaluru Tech Summit 2025

Dashboard / Dashboard

Dashboard

Exhibitor Name

Booth Number Not Assigned

Stall Type Startup Booth

Important Documents

Your Registration Passes

Premium Passes Allocated 0 Used / 1 Total

Exhibitor Passes Allocated 0 Used / 2 Total

Click here for Premium Registration.

Click here for Exhibitor Registration.

Your Action Items

Sr. No.	Action Item	Status	Action
#1	Directory Listing	Pending	Complete Now

Go to the **Important Documents** section to get:

1. **Exhibitor Manual**
  2. **Portal Guide**
- Click the name of the document to **view or download** it
-



## 5. Exhibitor Directory

Bengaluru Tech Summit  
2025

Dashboard

Application Info

Important Documents

Exhibitor Directory

REGISTRATIONS

Registrations

Extra Requirements

Sign out

Dashboard / Exhibitor Directory Information

Exhibitor Directory - Startup Innovation Zone

Name of the Exhibitor (Organisation Name) \*

Booth Number

Name for Fascia (Fascia name will be written on Stall) \*

Note: For Shell scheme stall only.

Sector \*

Cybersecurity

Contact Person Salutation \*

Contact Person First Name \*

Contact Person Last Name \*

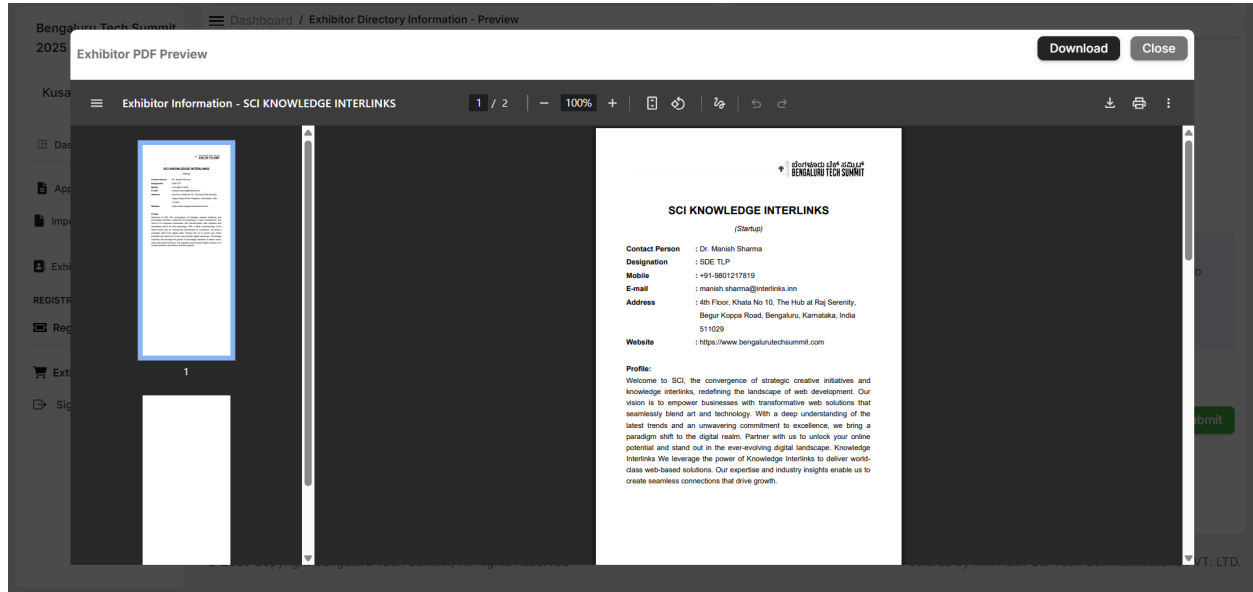
Dr.

Contact Person Designation \*

SDE TLP

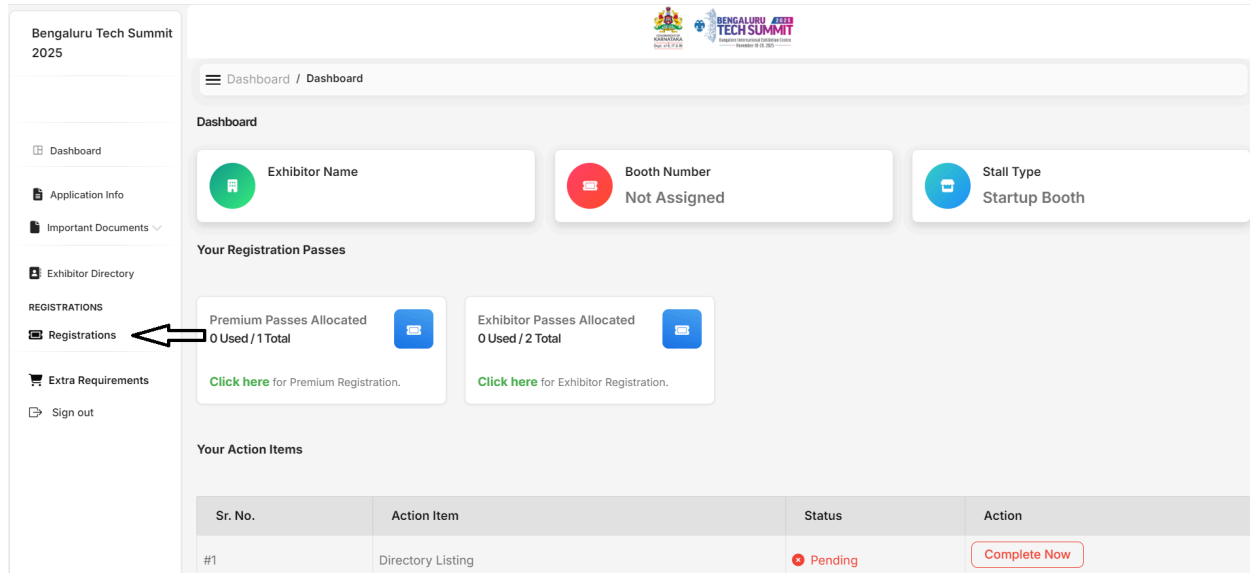
- **Organisation Details:** Enter your company's registered name and booth number (if allotted)
  - **Fascia Name:** Provide the name to be displayed on your stall fascia — usually the same as your organisation name.
  - **Sector:** Select or enter your startup's sector (e.g., Cybersecurity).
  - **Contact Person:** Fill in the salutation, first name, last name, and designation of the primary contact.
  - **Location Details:** To ensure accurate processing, please enter your city, state, country, and ZIP code in the designated fields provided — not in the text area.
  - **Note:** Ensure all mandatory (\*) fields are completed.
-

## 6. Exhibitor Directory – PDF Preview



- **Purpose:** This section allows exhibitors to preview their submitted directory information before final submission
- **Preview Display:** Shows a formatted PDF version containing organization and contact details such as name, designation, mobile, email, address, website, and profile
- **Verification:** Exhibitors should carefully review the details for accuracy and completeness in this preview
- **Navigation:** Use the on-screen controls to zoom, scroll, or move between multiple pages of the preview
- **Actions:** Use the Download button to save a copy or Close to return and make corrections if needed

## 7. Registration



The screenshot displays the registration dashboard for the Bengaluru Tech Summit 2025. The left sidebar contains navigation links: Dashboard, Application Info, Important Documents, Exhibitor Directory, REGISTRATIONS (highlighted with a red arrow), Extra Requirements, and Sign out. The main content area is titled 'Dashboard / Dashboard' and includes a 'Dashboard' section with three cards: Exhibitor Name, Booth Number (Not Assigned), and Stall Type (Startup Booth). Below this is the 'Your Registration Passes' section, which shows two cards: Premium Passes Allocated (0 Used / 1 Total) and Exhibitor Passes Allocated (0 Used / 2 Total). Both cards have a 'Click here' link for registration. At the bottom is the 'Your Action Items' table, which lists a pending directory listing action.

Sr. No.	Action Item	Status	Action
#1	Directory Listing	Pending	<a href="#">Complete Now</a>

- **Exhibitor Summary:** Displays key details such as Exhibitor Name, Booth Number, and Stall Type assigned for the event
  - **Registration Passes:** Shows the number of Premium and Exhibitor Passes allocated and used. Users can click on the provided links to register and download passes
  - **Action Items:** Lists pending or completed tasks required for participation, such as Directory Listing
  - **Status Indicator:** Displays the current status of each action item (e.g., Pending or Completed)
-