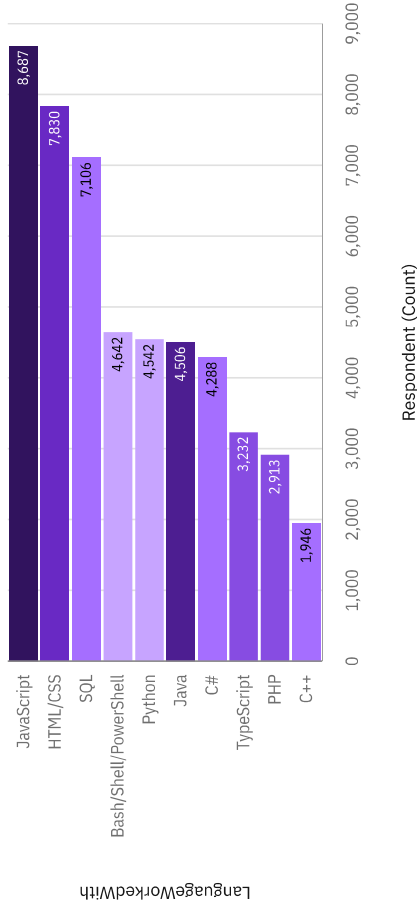
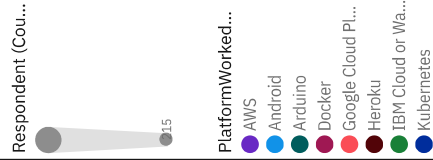


## Top 10 Language Experiences



## Respondent (Cou...

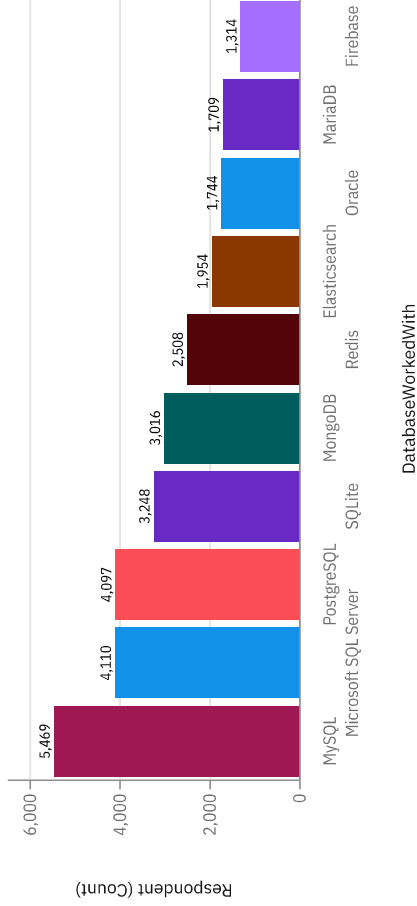


A bubble chart illustrating the popularity of various web technologies. The bubbles are arranged in a circular pattern, with jQuery being the largest, followed by Angular/AngularJS, React.js, ASP.NET, and Express.js. Other technologies like Vue.js, D3.js, Figma, and Spring are also represented by smaller bubbles.

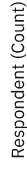
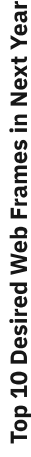
Technology	Relative Popularity (Bubble Size)
jQuery	Very High
Angular/AngularJS	High
React.js	High
ASP.NET	Medium-High
Express.js	Medium
Vue.js	Low-Medium
D3.js	Low
Figma	Low
Spring	Low



Database System	Respondent (Count)
MySQL	5,469
Microsoft SQL Server	4,110
PostgreSQL	4,097
SQLite	3,248
MongoDB	3,016
Redis	2,508
Elasticsearch	1,954
Oracle	1,744
MariaDB	1,709
Firebase	1,314



## Top 10 Languages Desired in Next Year



Demographics

