

GUIDANCE APLIKASI ILDIS VERSI 4

KONFIGURASI FILE .env

- user, password, dan nama database
- public_domain = alamat website jdih

SECURITY AWARENESS

- ubah secara berkala cookie_validation_key_be dan cookie_validation_key_fe


IMPOR DATABASE DARI FOLDER DATABASE

CREATE KEY reCAPTCHA

<https://www.google.com/recaptcha/admin/create>

Google reCAPTCHA

← Register a new site



Get started with reCAPTCHA
Add advanced features like [MFA](#), spam/fraud protection & Google Cloud integration.

- ✓ Up to 10,000 assessments/month at no cost
- ✓ No Credit Card required

Label ⓘ

8 / 50

reCAPTCHA type ⓘ

- ☐ Score based (v3) Verify requests with a score
- ☒ Challenge (v2) Verify requests with a challenge
 - ☒ "I'm not a robot" Checkbox Validate requests with the "I'm not a robot" checkbox
 - ☐ Invisible reCAPTCHA badge Validate requests in the background

Domains ⓘ

+ jdi.h.anggota.go.id

Google Cloud Platform

It looks like you've used Google Cloud before. To get started, we'll create a new project and enable the necessary APIs.

Project Name*

ildis_v4

8 / 30

^ GOOGLE CLOUD PLATFORM

CANCEL

SUBMIT

Adding reCAPTCHA to your site



We're still setting up reCAPTCHA settings in Google Cloud, but you can get started using the key details below.

It should take around 1 minute to completely setup. Once completed, you'll have unlimited assessments and the ability to use advanced features like MFA and Account Defender.

Use this site key in the HTML code your site serves to users. [See client side integration](#)

COPY SITE KEY

6LeBYooqAAAAAFsgWWsCwqA_7hVCbFaTya3hLkcV

Use this secret key for communication between your site and reCAPTCHA. [See server side integration](#)

COPY SECRET KEY

6LeBYooqAAAAEL1FWvCzviPjheUa7cF_8RL6mMH

EDIT FILE

backend/views/site/login

ubah siteKey line 62 ['siteKey' => '6LeBYooqAAAAAFsgWWsCwqA_7hVCbFaTya3hLkcV']) ?>

backend/models/user.php

ubah secret line 49 ['reCaptcha', \himiklab\yii2\recaptcha\ReCaptchaValidator::className(), 'secret' => '6LeBYooqAAAAEL1FWvCzviPjheUa7cF_8RL6mMH', 'required'],

LOGIN INPUT DATA





http://localhost/ildis_v4/backend

uid: **sample**

pwd: **C~;4dwqWh>(!%:e,<r**

SECURITY AWARENESS

CREATE USER DAN PASSWORD BARU (USING <https://passwordsgenerator.net/>) SERTA NONAKTIFKAN USER SAMPLE

3	sample	sample@gmail.com	Active	   
nonaktifkan user				

URL API INTEGRASI

localhost/ildis_v4/i/2/ANGGOTA/kode-sync2K24abs.php

SECURITY AWARENESS

SETELAH INSTALASI RUNNING WELL, HAPUS/PINDAHKAN FOLDER DATABASE DAN FOLDER GUIDANCE