

Product Requirements Document (PRD)

1. Project Overview

Project Name: Paddle Court Booking System

Prepared By: Chandni bai and Huma M.Yousaf

Date: June 2025

Purpose: To build an online platform that allows users to easily search, book, and pay for paddle courts. The system will have two admin roles: Super Admin and Supervisor Admin, who will manage the courts, bookings, and users.

2. Objectives

- Provide a user-friendly interface for court booking.
- Enable users to search by city, price, availability, or luxury status.
- Integrate online payment for secure transactions.
- Allow admins to manage courts and users efficiently.
- Provide clear receipts and booking confirmations.

3. Features

3.1 User Features

- User Sign Up & Login (email/password & Google)
- Court Search by:
 - Nearby
 - Low to High Price
 - Luxury Courts
- View available time slots.
- Secure online payments.
- Receive booking confirmations and view booking history.

3.2 Admin Features

Feature	Super Admin	Supervisor Admin
Add/Edit/Delete Courts	✓	✓
Manage Users	✓	✗
Manage Bookings	✓	✓
Add Supervisors	✓	✗
View Reports	✓	✓

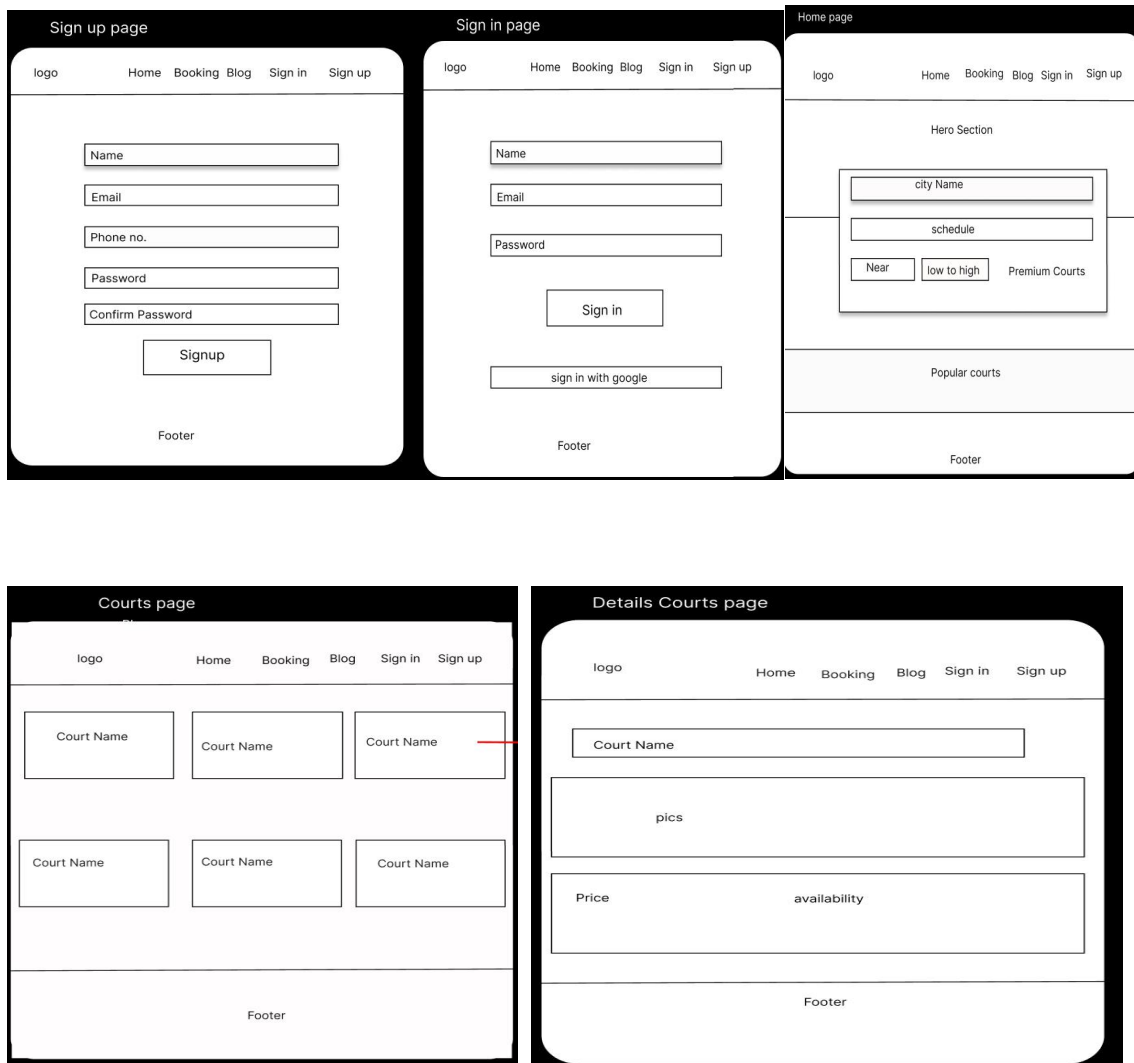
4. Technology Stack

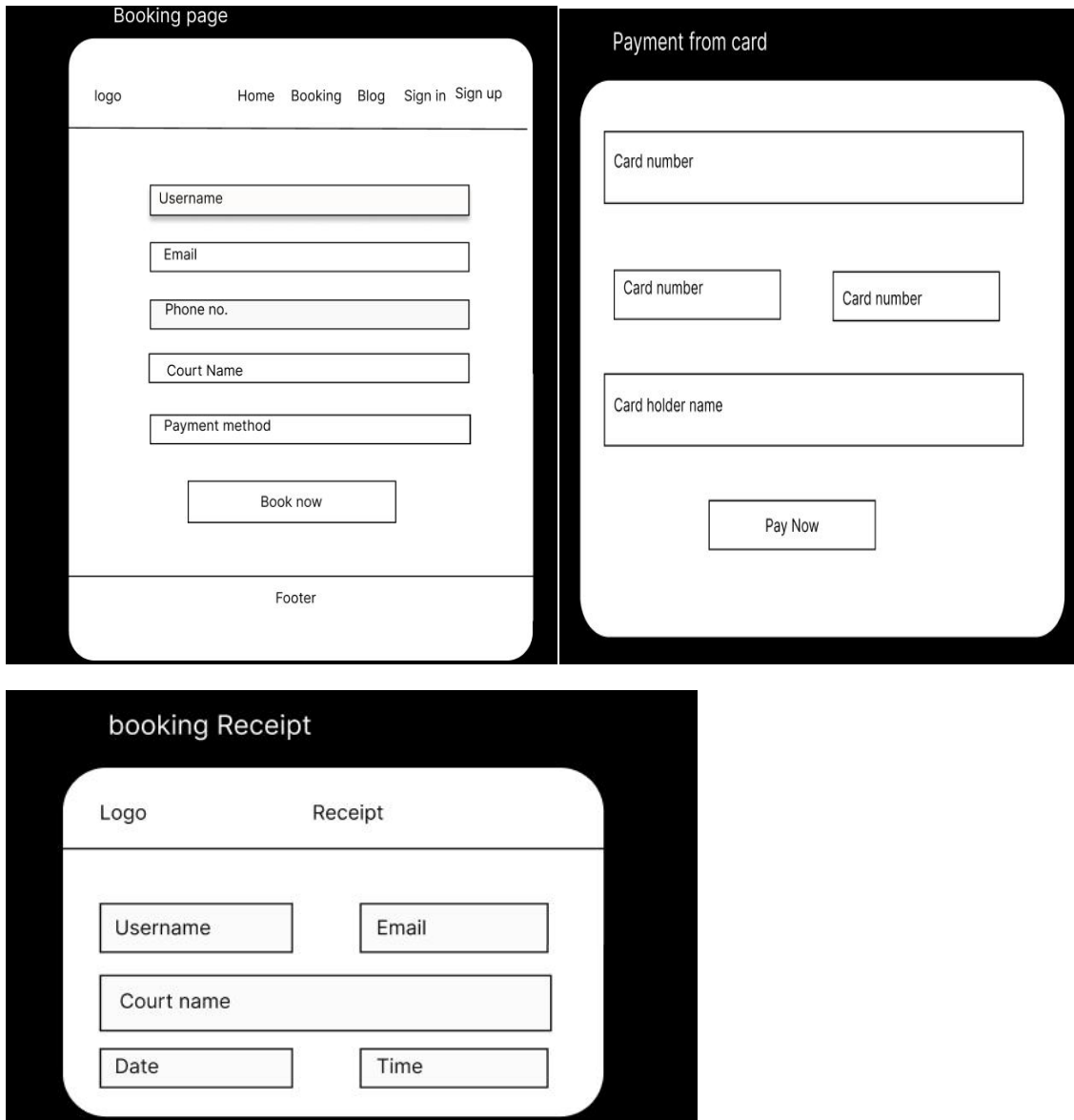
Layer	Technology
Frontend	ReactJS
Backend	Node.js, Express
Database	MongoDB
Payment	Stripe / PayPal
Hosting	Vercel / Netlify

5. Prototype & User Flow

Below is the low-fidelity prototype of the platform. Each block in the prototype corresponds to a user action or screen:

5.1 Screens in Prototype





1. Sign Up Page:

- Name, Email, Phone Number, Password, Confirm Password.
- Alternate sign-in option with Google.

2. Sign In Page:

- Email, Password → Login securely.

3. Home/Search Page:

- Search by City.
- Click Schedule to view available time slots.
- Filter by Nearby, Low to High Price, or Luxury Courts.

4. Court List Page:

- Displays list of courts matching filters.

5. Court Detail Page:

- Court Name, Image, Description, Availability, Price.

6. Booking Page:

- User Details, Court Details, Payment Method.
- Confirm Booking button.

7. Payment Page:

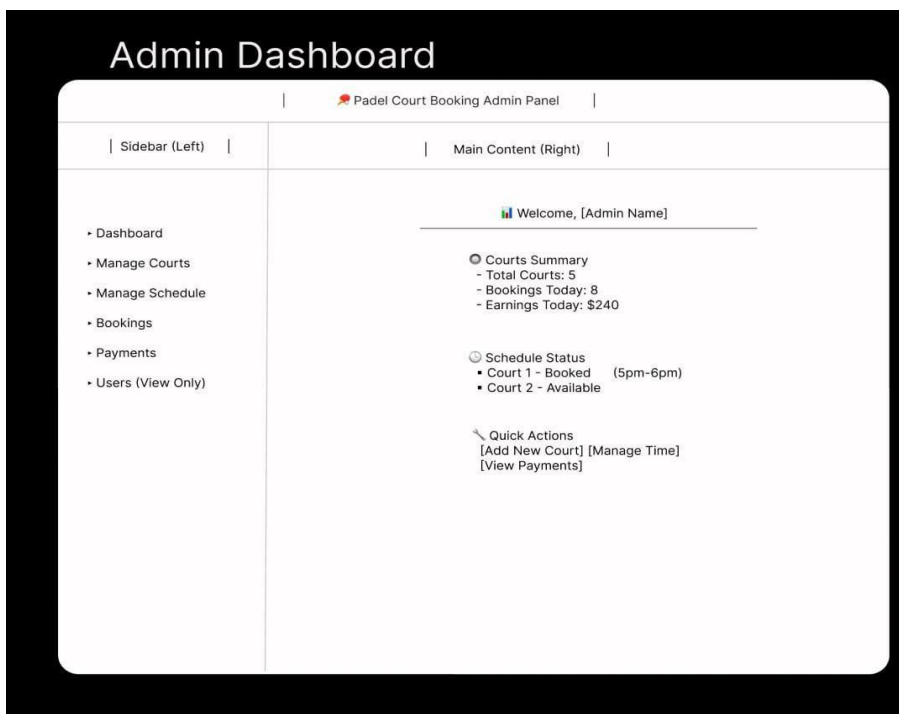
- Secure online payment with card/wallet.

8. Booking Confirmation Page:

- Booking ID, Court Details, Date, Time, Payment Info.
- Printable receipt.

5.2 Admin Dashboard (Head Admin)

The following screens represent the **Head Admin Dashboard** design and features:



Dashboard

Sidebar (Left)

- Dashboard
- Manage Courts
 - Manage Schedule
- Bookings
- Payments
- Users (View)

Main Content (Right)

Dashboard Overview

- Total Courts: 5
- Total Bookings Today: 8
- Total Earnings Today: \$240

User	Court	time	status
John	1	5 pm	booked

 Earnings Trend (Mini Chart Placeholder)

Manage Courts

Sidebar

- Dashboard
- Manage Courts
 - Manage Schedule
- Bookings
- Payments
- Users (View)

Main Content

Manage Courts

Name	Type	Status	Actions
1	A	Indoor Open	[Edit]

- + [Add New Court] Button
- + [Delete Court] Button
- + [Update Court] Button

All Booking

Dashboard

Manage Courts

Manage Schedule

Bookings

Payments


Users (View)

All Bookings

Booking ID	User	Court	Time	Status
BK-001	Alex	1	6pm	Booked
BK-002	Sara	2	7pm	Cancel

[Filter by Date] [Filter by Court]



Manage Schedule

Sidebar	Main Content						
<ul style="list-style-type: none">- Dashboard- Manage Courts▸ Manage Schedule- Bookings- Payments- Users (View)	<div> Manage Schedule</div> <div>Court Selection Dropdown: [Court 1 ▼]</div> <div>Schedule Grid (Hourly Time Slots)</div> <table><tr><td>9am</td><td>10am</td><td>11am</td></tr><tr><td>Booked</td><td>Avail</td><td>Booked</td></tr></table> <div> [Add Booking] [Edit Time] [Clear Slot]</div>	9am	10am	11am	Booked	Avail	Booked
9am	10am	11am					
Booked	Avail	Booked					

Payment Overview

Sidebar	Main Content															
<ul style="list-style-type: none">DashboardManage CourtsManage ScheduleBookingsPaymentsUsers (View Only)	<div>💰 Payments Overview</div> <table><tr><th>Booking id</th><th>Court Name</th><th>Actual Payment</th><th>Commission</th><th>Net Received</th></tr><tr><td>BK-001</td><td>PM-101</td><td>\$100</td><td>\$50</td><td>\$50</td></tr><tr><td>BK-002</td><td>PM-102</td><td>\$50</td><td>\$10</td><td>\$50</td></tr></table> <div>[View Transaction Logs] [Export CSV]</div>	Booking id	Court Name	Actual Payment	Commission	Net Received	BK-001	PM-101	\$100	\$50	\$50	BK-002	PM-102	\$50	\$10	\$50
Booking id	Court Name	Actual Payment	Commission	Net Received												
BK-001	PM-101	\$100	\$50	\$50												
BK-002	PM-102	\$50	\$10	\$50												

User

Sidebar	Main Content												
<ul style="list-style-type: none">- Dashboard- Manage Courts<ul style="list-style-type: none">▸ Manage Schedule- Bookings- Payments- Users (View)	<div><div> Users (View Only)</div><table><tr><th>User Name</th><th>Email</th><th>Total Bookings</th><th>Role</th></tr><tr><td>Alex</td><td>a@email.com</td><td>12</td><td>User</td></tr><tr><td>Sara</td><td>s@email.com</td><td>3</td><td>User</td></tr></table><div> No edit or delete actions shown (View Only)</div></div>	User Name	Email	Total Bookings	Role	Alex	a@email.com	12	User	Sara	s@email.com	3	User
User Name	Email	Total Bookings	Role										
Alex	a@email.com	12	User										
Sara	s@email.com	3	User										

1. Dashboard Overview:

- Total Courts
- Total Bookings Today
- Total Earnings Today
- Upcoming Bookings List

2. Manage Courts:

- List of courts with edit options.
- Add new court functionality.

3. Payments Overview:

- List of transactions.
- Export transaction logs (CSV).

4. Manage Bookings:

- View and filter bookings by date/court.

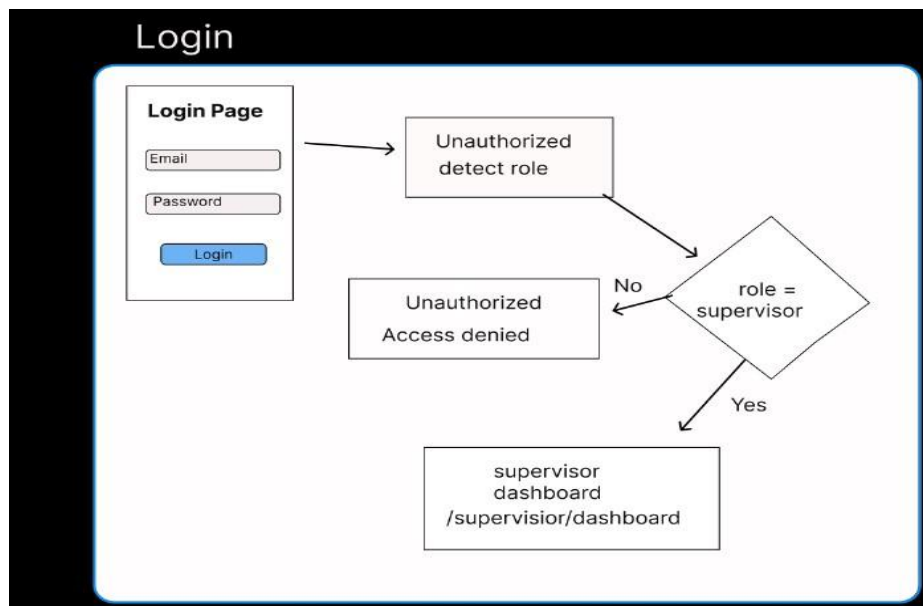
5. Manage Schedules:

- Select court → See time slots → Mark as booked/available.

6. Users (View Only):

- View user details including name, email, bookings.
- No delete/edit actions shown for Supervisors.

5.3 Supervisor Admin Dashboard



Dashboard

Padel Court Booking Admin Panel

Dashboard

Manage Courts

Schedule Management

Welcome, [Admin Name]

- Courts Managed: 3

- Bookings Today: 2

- Earnings Today: \$240

Manage Court

logo

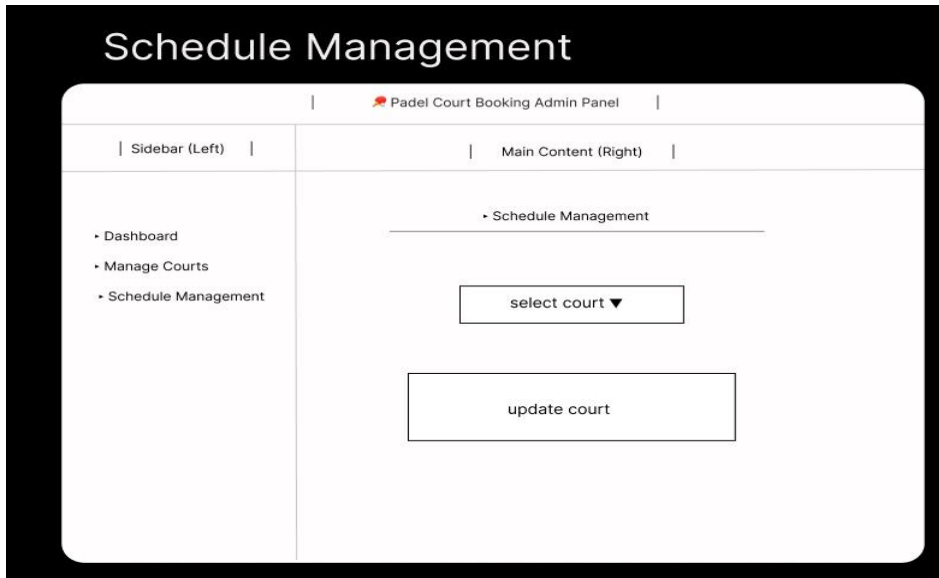
Dashboard

Manage Courts

Schedule Management

Manage Courts

Court name	User Name	Date	Time Slot	Status	Payment
Court A	alex	3/7/25	6pm	booked	5000
Court B	dia	9/7/25	8am	booked	3000
Court C	-	-	-	-	



The **Supervisor Admin Dashboard** includes the following features:

1. Login & Role Authentication:

- Supervisor login verifies role before dashboard access.

2. Dashboard Overview:

- Welcome Message
- Total Managed Courts
- Total Bookings Today
- Earnings Today

3. Manage Courts:

- Table displaying: Court Name, User Name, Booking Date, Time Slot, Status (booked/available), Payment Info.

4. Schedule Management:

- Court Selection Dropdown (v)
- View and update time slot availability.

5. Unauthorized Access Handling:

- Users attempting to access without Supervisor role are denied with "Unauthorized Access" message.

6. Database Schema Overview

• Users Collection:

- userID, name, email, password, role (user/superadmin/supervisor)

- **Courts Collection:**
 - courtID, name, location, pricePerHour, type (luxury/standard), availability
- **Bookings Collection:**
 - bookingID, userID, courtID, date, timeSlot, paymentStatus, receiptDetails

7. Roles & Responsibilities

Role	Responsibilities
Super Admin	Full platform access, manage courts, bookings, supervisors, analytics reports.
Supervisor Admin	Manage assigned courts, bookings, schedules, and monitor availability.

8. Project Milestones

Phase	Duration
Requirement Analysis	1 week
Frontend	3 weeks
Backend	4 weeks
Testing	2 weeks
Deployment	1 week

