

SALES ANALYSIS | AMAZON PRODUCTS



Product Category
All

QTR
All

\$2.18M

YTD_SALES

\$811.09K

QTD_SALES

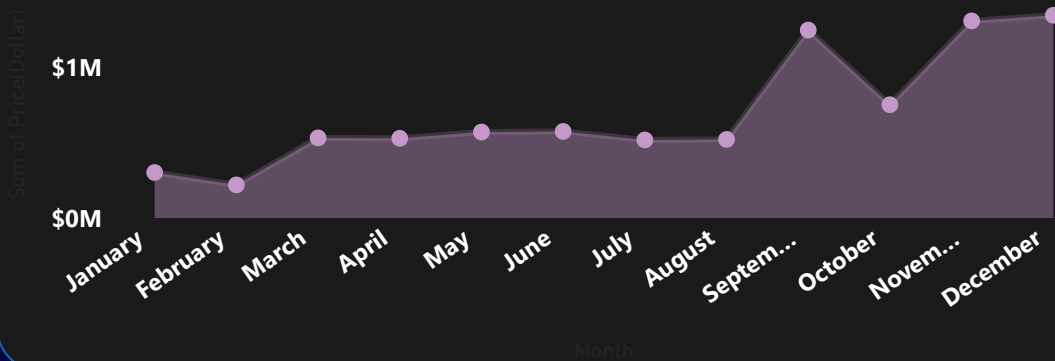
27.75K

YTD_PRODUCT_SOLD

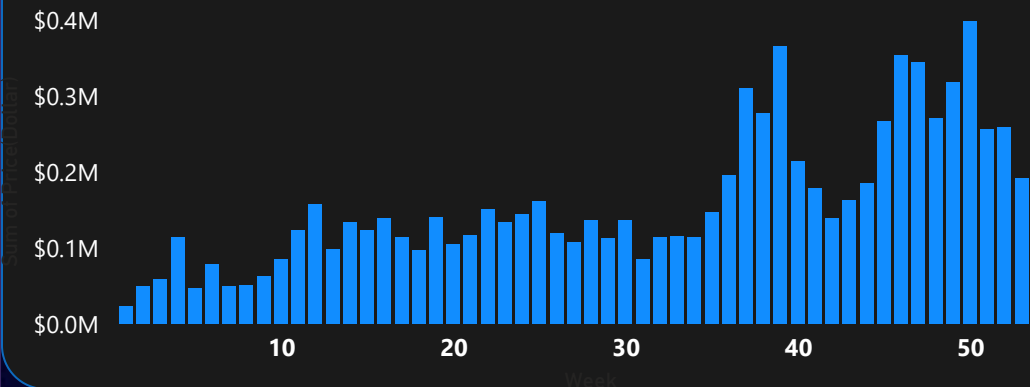
19.42M

YTD_REVIEW

Sale by Month

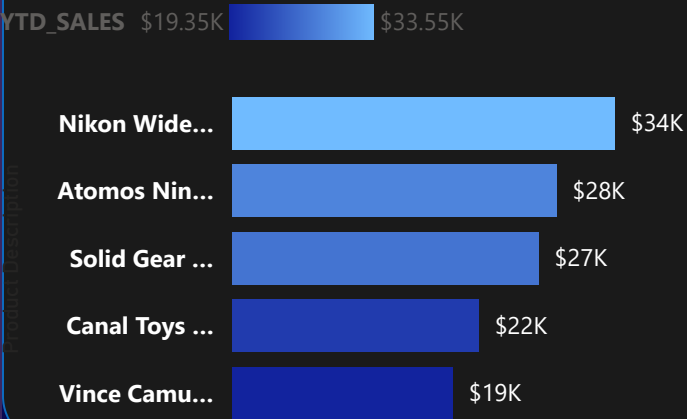


Week by Sales



Product Category	YTD_SALES	QTD_SALES
Camera	\$492,521	\$188,381
Car Accessories	\$237,290	\$91,359
Men Clothes	\$357,644	\$136,700
Men Shoes	\$940,266	\$325,090
Mobile & Accessories	\$39,178	\$39,178
Toys	\$110,839	\$30,382
Total	\$2,177,738	\$811,090

TOP 5 PRODUCT BY YTD SALES



TOP 5 PRODUCT BY REVIEW

