



BANK LOAN REPORT | SUMMARY

Total Loan Application

38.6K

MTD

4.3K

MoM

6.9%

Total Funded Amount

\$435.8M

MTD

\$54.0M

MoM

13.0%

Total Amount Received

\$473.1M

MTD

\$58.1M

MoM

15.8%

Avg Interest Rate

12.0%

MTD

12.4%

MoM

3.5%

Avg DTI

13.3%

MTD

13.7%

MoM

2.7%

Summary

Overview

Details

State

All

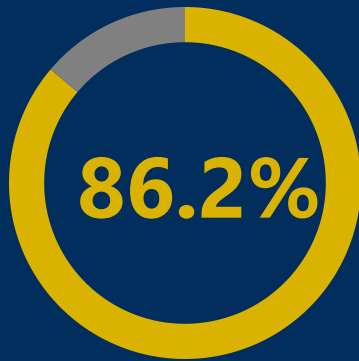
Grade

All

Purpose

All

Good Loan Issued



Good Loan Application

33.2K

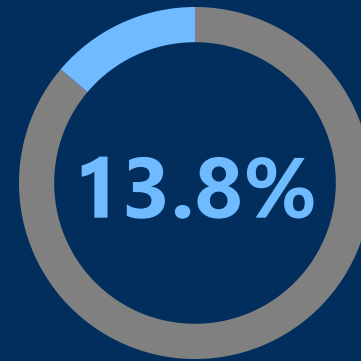
Good Loan Funded Amount

\$370.2M

Good Loan Received

\$435.8M

Bad Loan Issued



Bad Loan Application

5.3K

Bad Loan Funded Amount

\$65.5M

Bad Loan Received Amount

\$37.3M

LOAN STATUS

Loan Status	Total Loan Application	Total Funded Amount	Total Amount Received	MTD Total Amount Received	Avg Interest Rate	AVG DTI
Charged Off	5333	\$65,532,225	\$37,284,763	\$5,324,211	13.88%	14.00%
Current	1098	\$18,866,500	\$24,199,914	\$4,934,318	15.10%	14.72%
Fully Paid	32145	\$351,358,350	\$411,586,256	\$47,815,851	11.64%	13.17%
Grand Total	38576	\$435,757,075	\$473,070,933	\$58,074,380	12.05%	13.33%



BANK LOAN REPORT | OVERVIEW

Summary

Overview

Details

Select Measure

Total_Loan_Application

State

All

Grade

All

Good vs Bad Loan

All

Total Loan Application

38.6K

MTD

4.3K

MoM

6.9%

Total Funded Amount

\$435.8M

MTD

\$54.0M

MoM

13.0%

Total Amount Received

\$473.1M

MTD

\$58.1M

MoM

15.8%

Avg Interest Rate

12.0%

MTD

12.4%

MoM

3.5%

Avg DTI

13.3%

MTD

13.7%

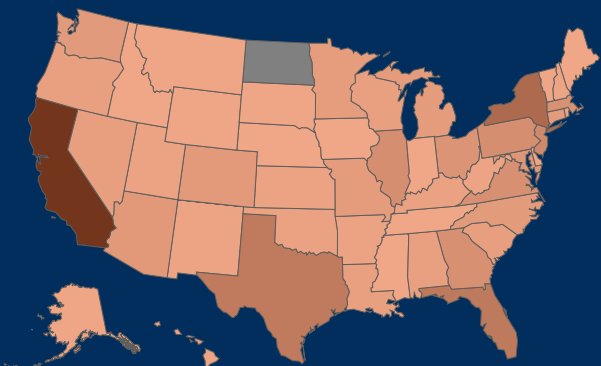
MoM

2.7%

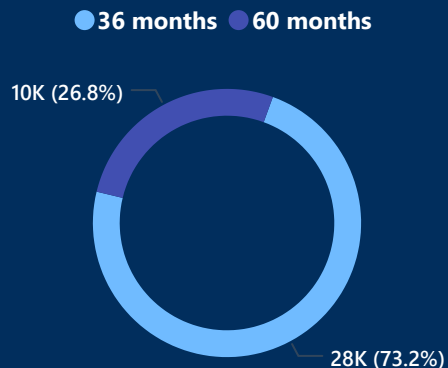
Total Loan Application by Month



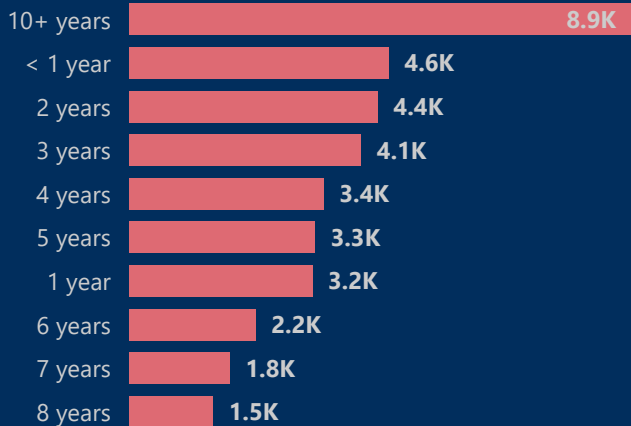
Total Loan Application by State



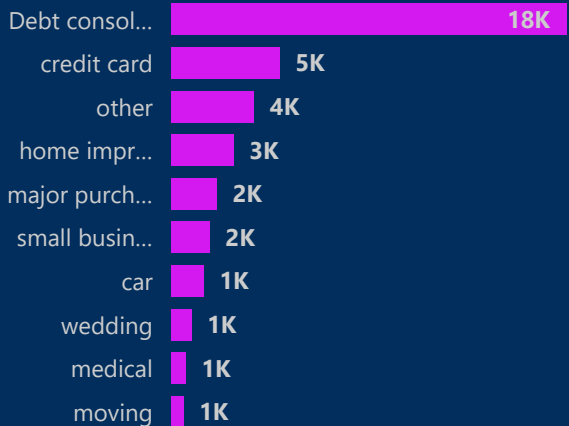
Total Loan Application by Term




Total Loan Application by Employee Length



Total Loan Application by Purpose



Total Loan Application by Home Ownership





BANK LOAN REPORT | DETAILS

Summary

Overview

Details

State

All

Grade

All

Good vs Bad Loan

All

Total Loan Application		Total Funded Amount		Total Amount Received		Avg Interest Rate		Avg DTI	
38.6K		\$435.8M		\$473.1M		12.0%		13.3%	
MTD	MoM	MTD	MoM	MTD	MoM	MTD	MoM	MTD	MoM
4.3K	6.9%	\$54.0M	13.0%	\$58.1M	15.8%	12.4%	3.5%	13.7%	2.7%

ID	Purpose	Home Ownership	Gradre	Sub Grade	issue_date	Total Funded Amount	Interest Rate	Instalments	Total Amount Received
54734	Debt consolidation	RENT	B	B4	August 9, 2021	\$25,000	0.12	829.10	\$29,330
55742	credit card	RENT	B	B5	May 8, 2021	\$7,000	0.11	228.22	\$8,216
57245	Debt consolidation	OWN	C	C2	March 10, 2021	\$1,200	0.13	40.50	\$1,458
57416	Debt consolidation	RENT	C	C3	November 9, 2021	\$10,800	0.14	366.86	\$13,208
58915	Debt consolidation	RENT	B	B3	April 8, 2021	\$7,500	0.10	162.34	\$5,844
59006	credit card	MORTGAGE	C	C5	September 9, 2021	\$3,000	0.14	102.92	\$3,705
61390	credit card	MORTGAGE	A	A5	February 10, 2021	\$4,000	0.08	125.13	\$4,452
61419	Debt consolidation	RENT	D	D2	February 10, 2021	\$5,600	0.15	194.02	\$6,475
62102	Debt consolidation	RENT	B	B1	April 10, 2021	\$3,200	0.10	103.08	\$3,414
65426	car	MORTGAGE	B	B1	August 9, 2021	\$4,000	0.11	131.22	\$2,755
65640	home improvement	MORTGAGE	C	C2	May 8, 2021	\$5,000	0.11	87.19	\$3,154
66431	Debt consolidation	RENT	B	B5	February 9, 2021	\$2,525	0.12	84.12	\$3,028
66749	Debt consolidation	MORTGAGE	C	C4	December 8, 2021	\$10,625	0.13	360.43	\$12,975
66943	Debt consolidation	RENT	B	B4	August 10, 2021	\$2,800	0.11	61.57	\$3,144
66964	Debt consolidation	MORTGAGE	D	D3	June 8, 2021	\$7,500	0.13	253.58	\$9,129
67503	Debt consolidation	MORTGAGE	A	A4	October 9, 2021	\$10,000	0.09	316.11	\$11,280
68163	small business	MORTGAGE	A	A3	February 10, 2021	\$3,000	0.07	92.82	\$3,342
68381	Debt consolidation	RENT	A	A5	March 8, 2021	\$6,625	0.09	209.54	\$7,512