



HOSPITAL EMERGENCY ROOM DASHBORD

MONTHLY VIEW

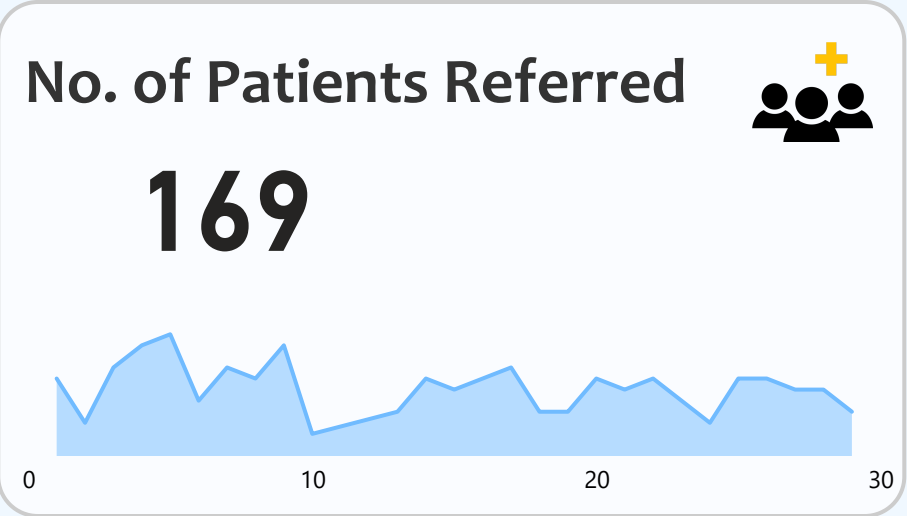
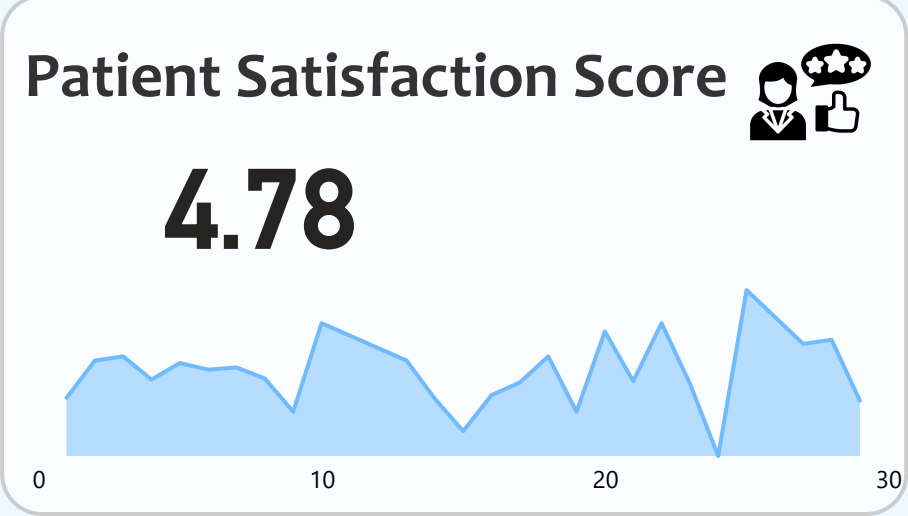
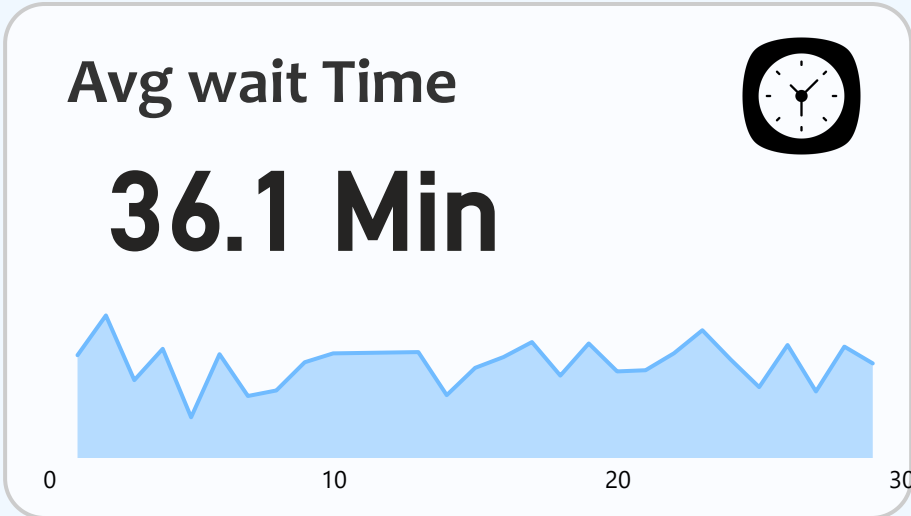
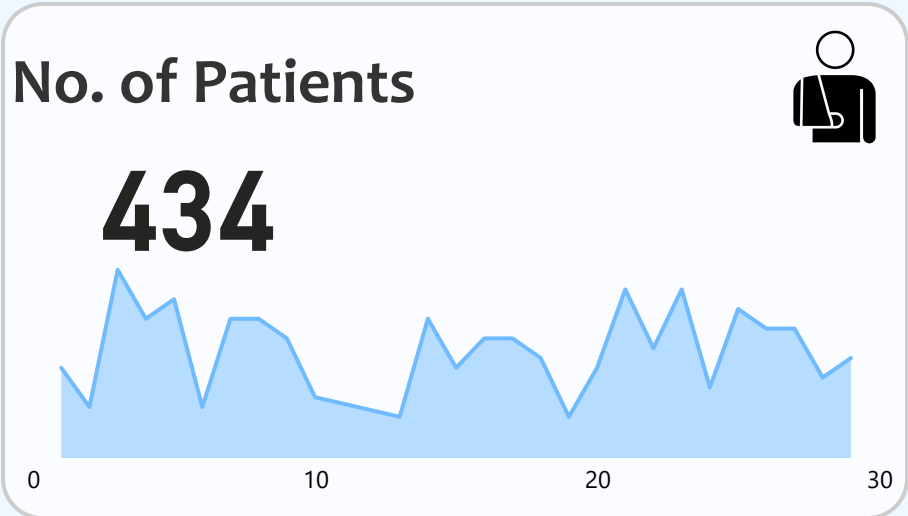
Feb 2024

Year

2024

Month_Name

Feb



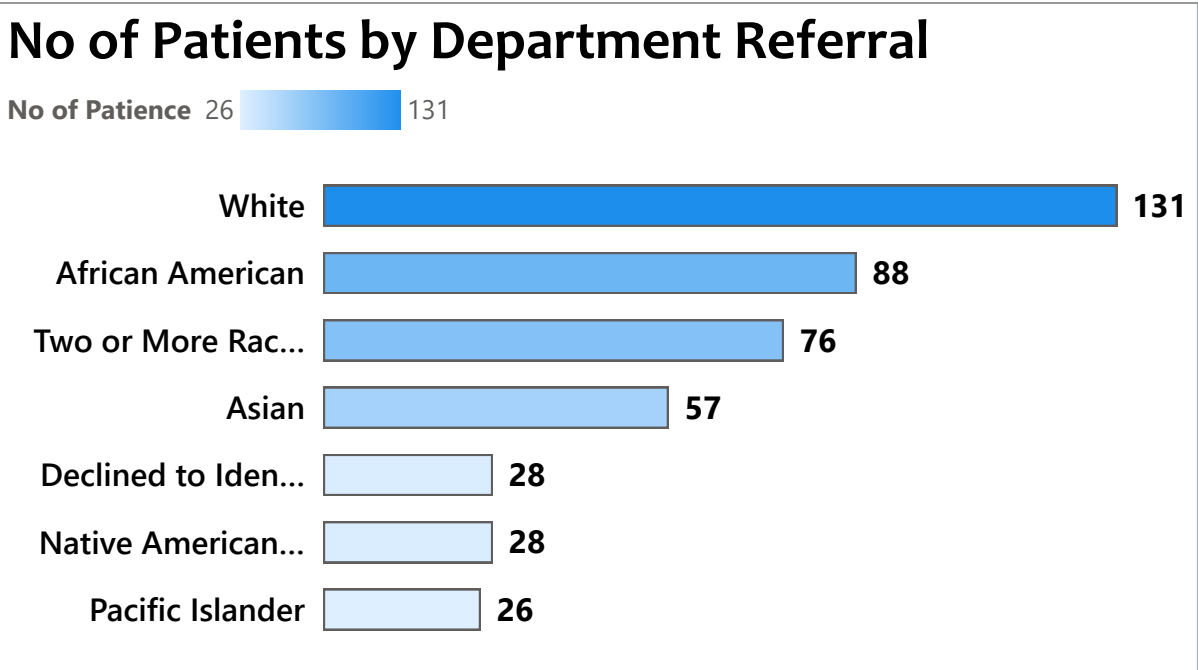
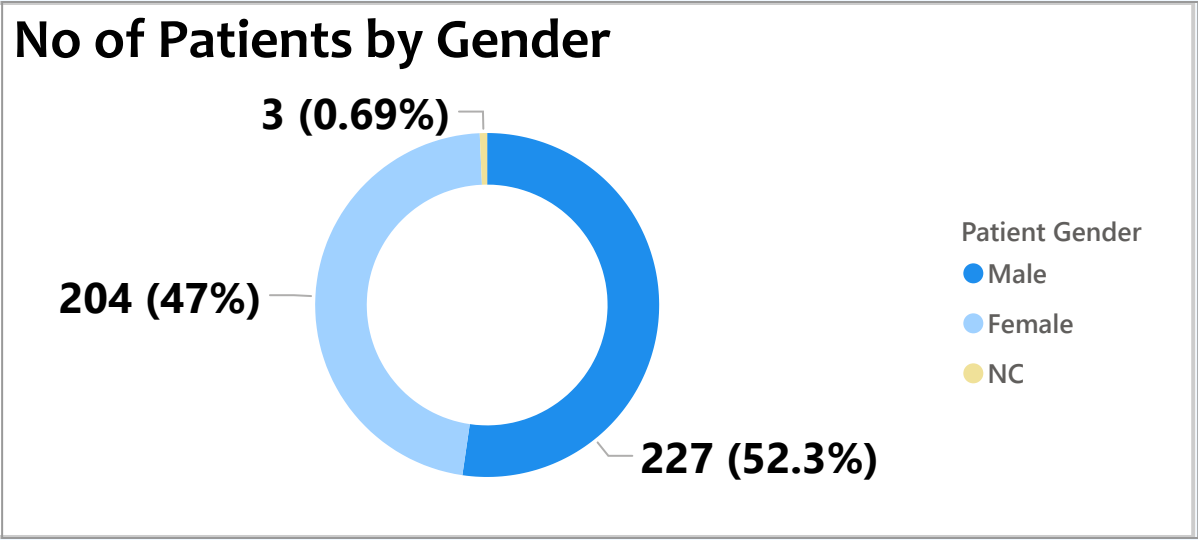
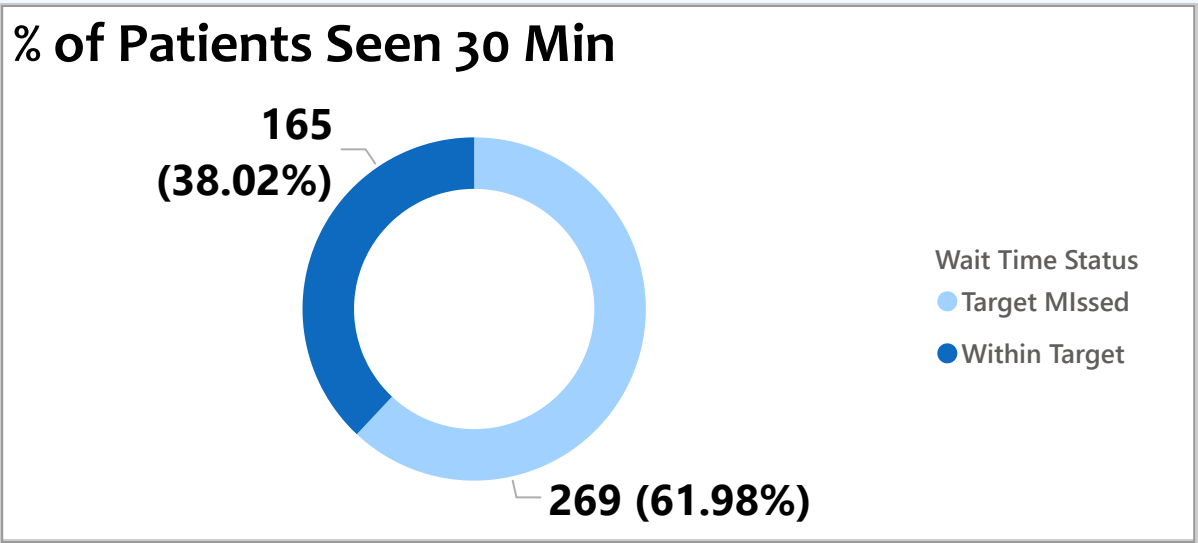
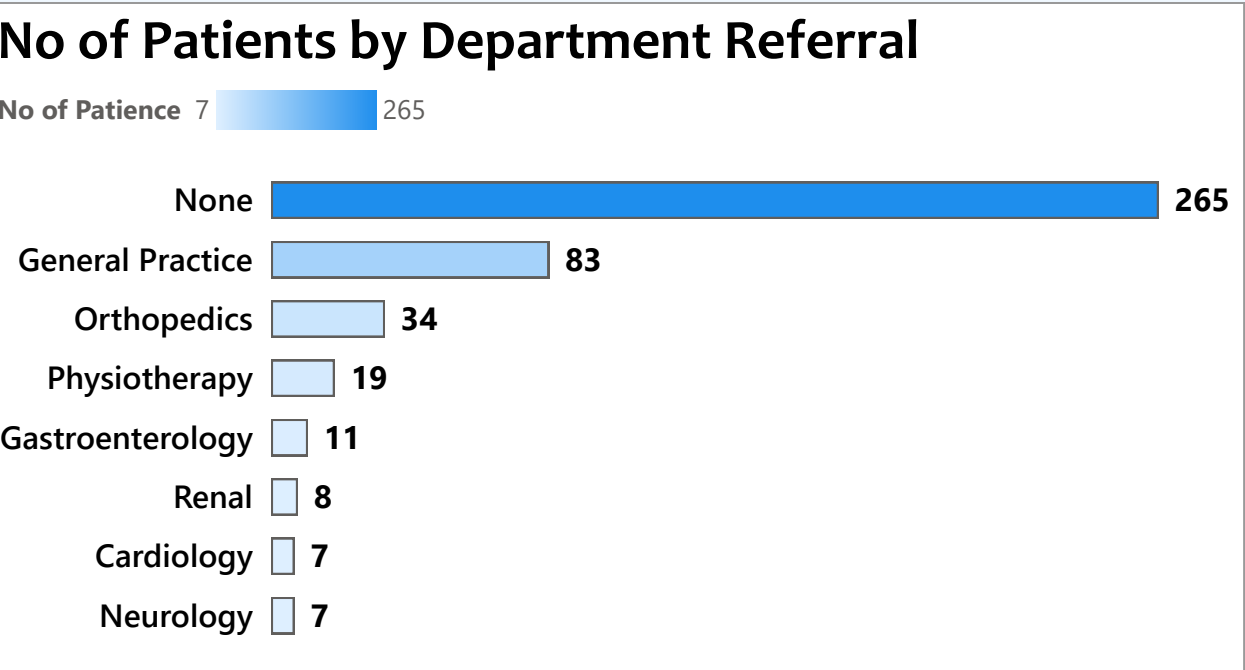
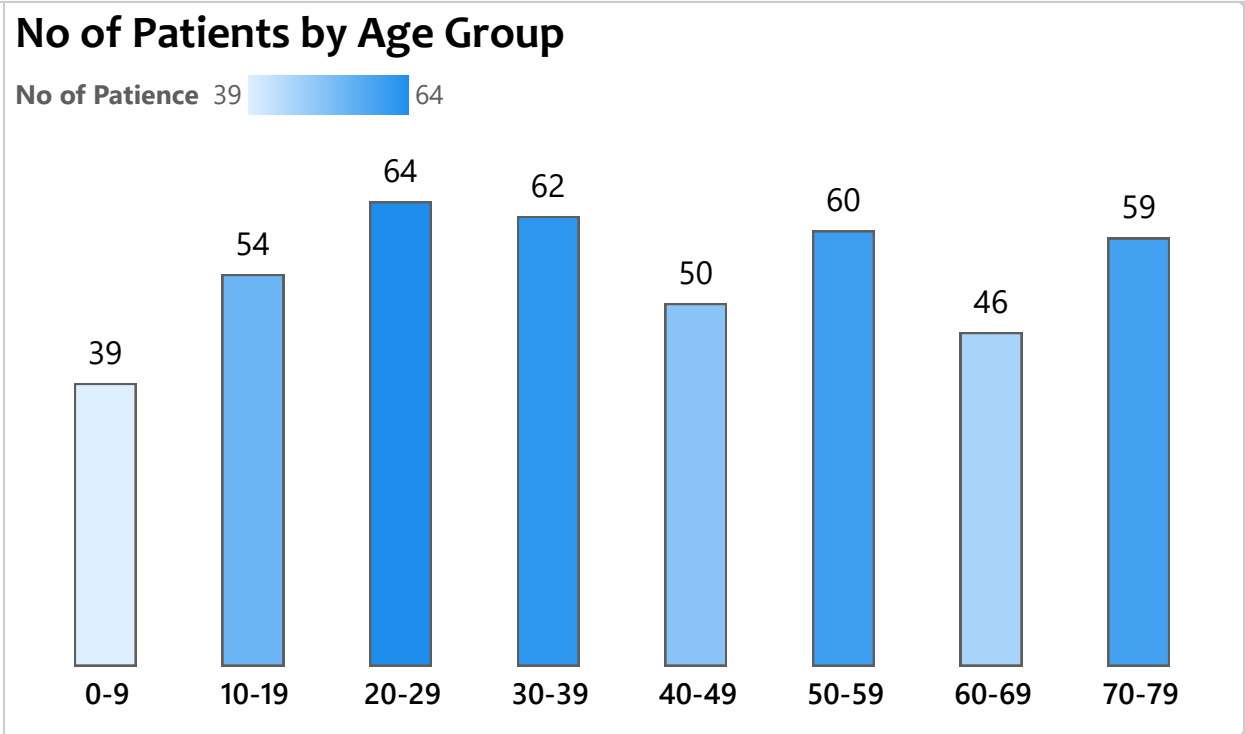
Monthly View

Consolidate View

Patient Details

Patient Admission Status

Amission Status	Patients	% of Total
Admitted	224	51.61%
Not admitted	210	48.39%



No of Patience by Day & Name Name

Hours	Mon	Tue	Wed	Thu	Fri	Sat	Sun
00-02	5	3	6	6	7	3	5
03-04	4	3	4	9	5	4	
05-06	4	8	7	4	6	6	7
07-08	5	5	5	5	2	7	2
09-10	1	3	6	9	2	7	2
11-12	4	4	4	3	6	3	8
13-14	4	6	7	7	3	4	3
15-16	5	2	9	5	4	6	9
17-18	3	3	5	12	6	6	3
19-20	5	3	5	7	7	5	4
21-22	4	5	8	5	9	6	4
23-24	4	6	7	6	9	7	7



HOSPITAL EMERGENCY ROOM DASHBORD

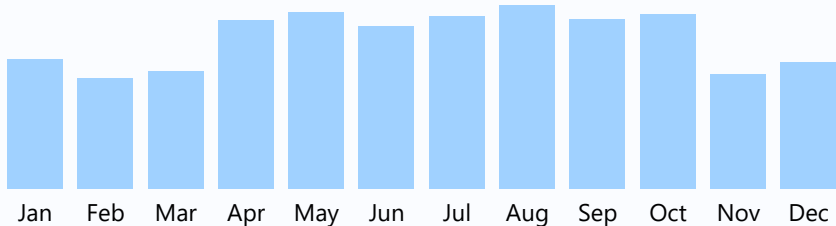
CONSOLIDATED VIEW

1/4/2023

12/10/2024

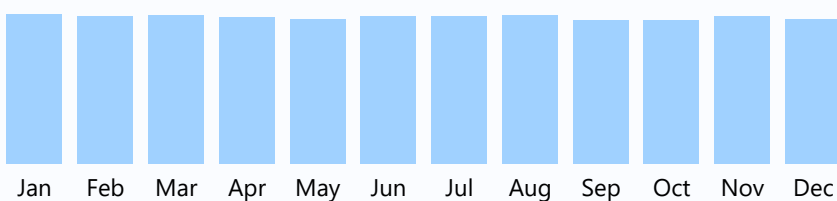
No. of Patients

9216



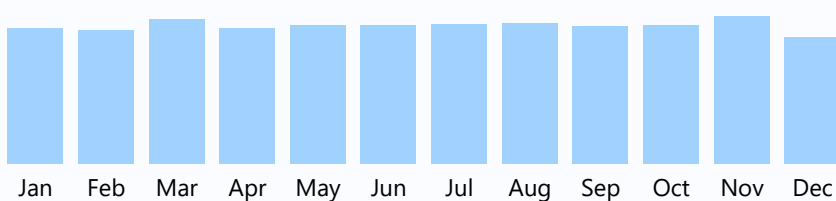
Avg wait Time

35.3 Min



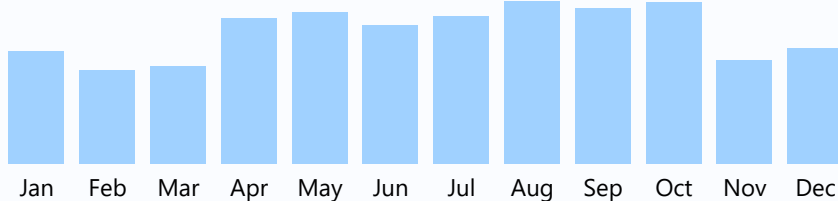
Patient Satisfaction Score

4.99



No. of Patients Referred

3816



Monthly View

Consolidate View

Patient Details

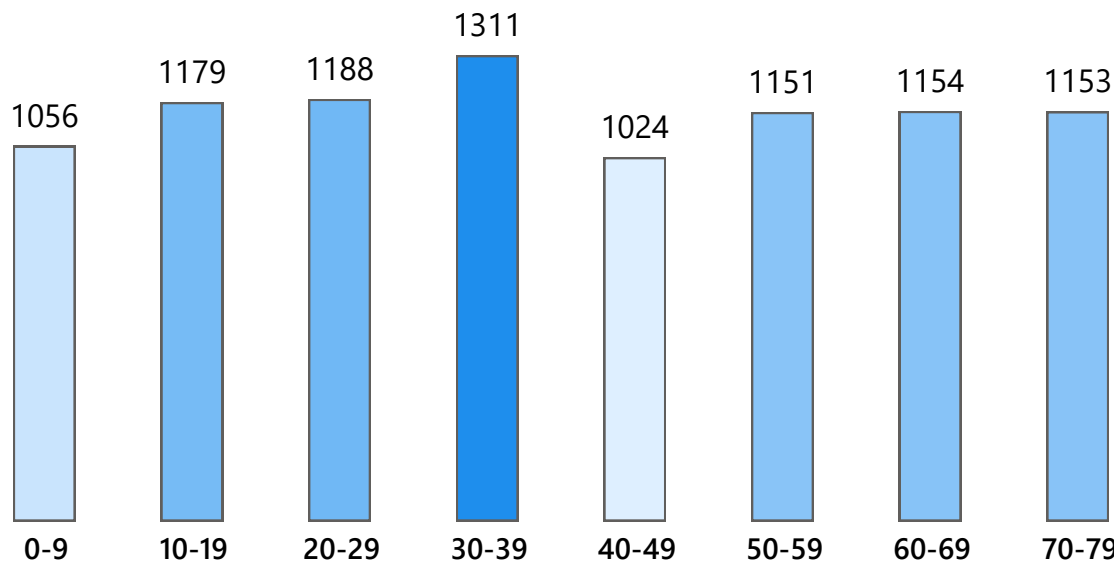
Patient Admission Status

Amission Status Patients % of Total

Admitted	4612	50.04%	<div></div>
Not admitted	4604	49.96%	<div></div>

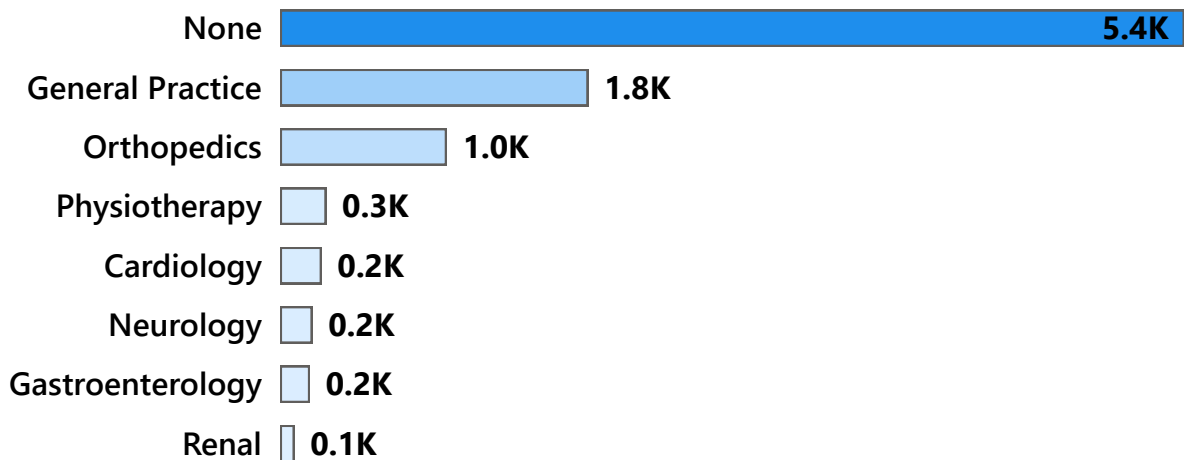
No of Patients by Age Group

No of Patience 1.02K 1.31K

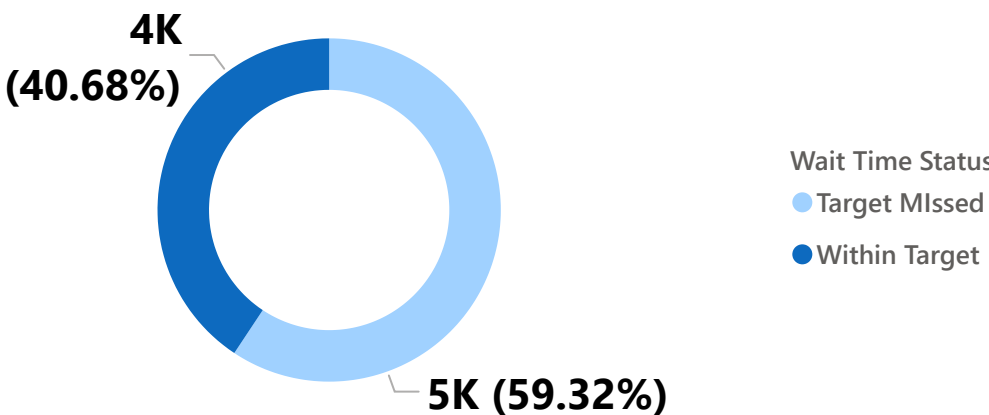


No of Patients by Department Referral

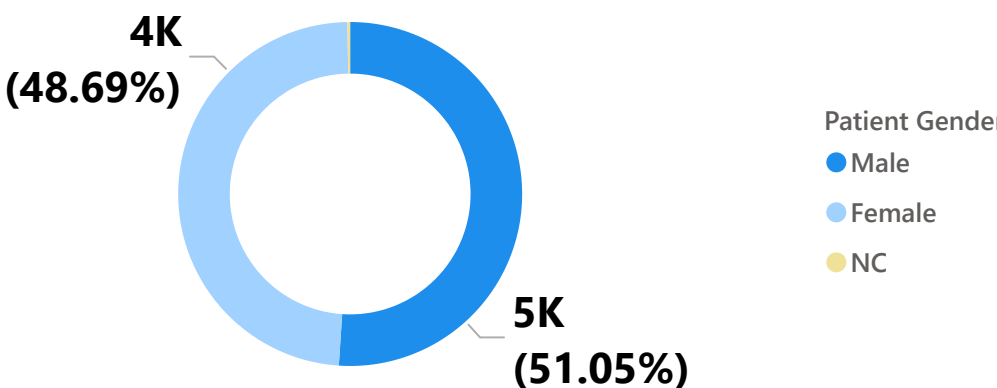
No of Patience 0.09K 5.4K



% of Patients Seen 30 Min

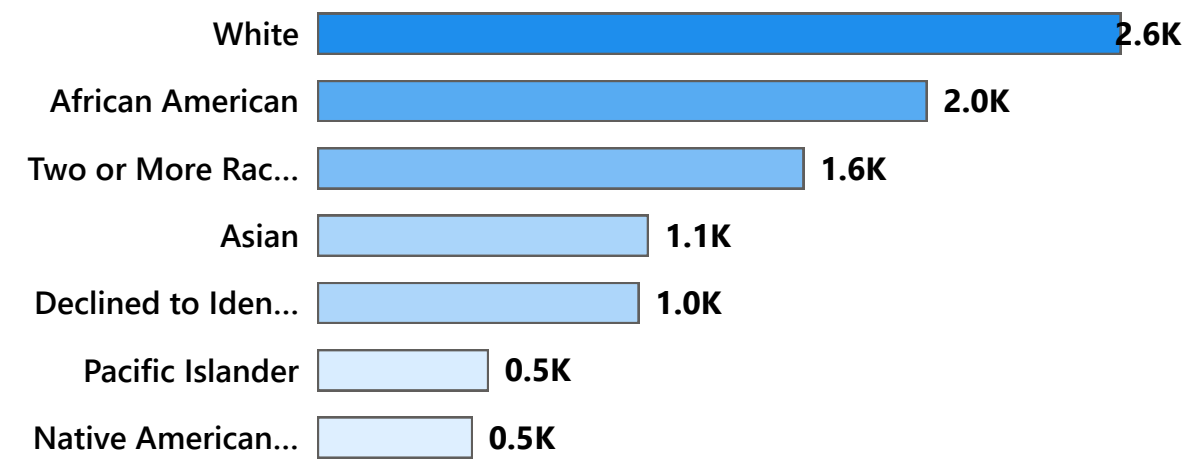


No of Patients by Gender

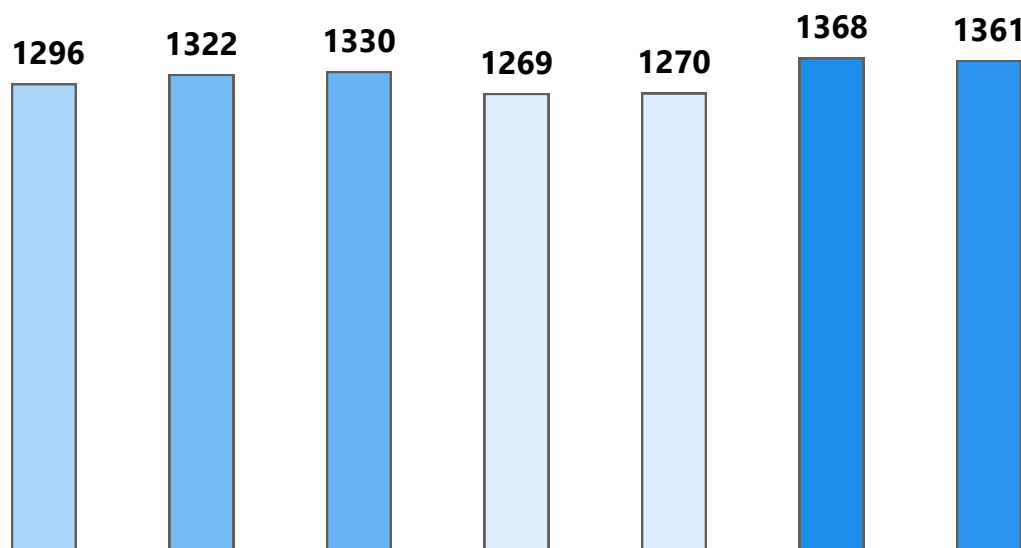


No of Patients by Department Referral


No of Patience 0.5K 2.57K



No of Patience by Day & Name Name



Hours	Mon	Tue	Wed	Thu	Fri	Sat	Sun
00-02	109	109	112	92	123	114	119
03-04	106	115	104	97	111	128	100
05-06	122	121	107	107	92	118	110
07-08	102	120	127	123	115	95	108
09-10	104	119	117	109	91	120	114
11-12	110	105	114	104	99	120	100
13-14	118	108	112	94	109	133	102
15-16	103	95	114	92	106	113	139
17-18	110	112	88	114	108	95	110
19-20	101	93	99	116	112	113	119
21-22	115	100	101	113	93	99	127
23-24	96	125	135	108	111	120	113



Monthly View

Consolidate View

Patient Details

HOSPITAL EMERGENCY ROOM DASHBORD

PATIENT DETAILS

1/4/2023

12/10/2024

<div><div>▲</div></div> Patient Id	Patient Name	Patient Gender	Patient Age	Patience Admin Date	Patient Race	Patient Waittime	Department Referral	Amission Status
100043993	M St Ange	Female	29	4 April, 2023	White	16	None	Not admitted
100175081	V Flicker	Male	67	14 January, 2024	African American	60	None	Not admitted
100219648	W Marran	Female	39	17 January, 2024	Pacific Islander	22	None	Admitted
100346753	B Paulus	Male	43	13 May, 2024	Pacific Islander	25	General Practice	Admitted
100349587	U Lamburn	Male	20	4 January, 2024	Declined to Identify	24	Neurology	Not admitted
100402709	O Cammack	Male	77	5 August, 2024	White	48	None	Not admitted
100660896	I Prickett	Male	2	26 March, 2024	African American	23	Orthopedics	Admitted
100668222	F Mullane	Female	65	23 December, 2023	Asian	17	General Practice	Not admitted
100671276	S Hallbird	Male	55	11 March, 2023	White	11	Orthopedics	Admitted
100700071	R Downham	Male	38	14 January, 2024	African American	57	None	Not admitted
100725705	N Dudny	Female	60	19 June, 2024	African American	45	None	Admitted
100743943	M Hallard	Female	3	17 September, 2023	White	14	None	Admitted
100745636	A Warwicker	Female	47	13 August, 2024	Declined to Identify	25	None	Not admitted
100790109	P Ulyatt	Female	19	27 February, 2024	Pacific Islander	36	Neurology	Admitted
100819769	Y Moncaster	Male	28	3 September, 2024	White	59	None	Admitted
100847203	K Ybarra	Female	37	13 June, 2023	White	55	None	Not admitted
101088798	L Willeson	Female	72	31 July, 2024	Two or More Races	48	None	Admitted
101134808	V Gowdridge	Female	30	25 April, 2023	Declined to Identify	30	None	Admitted
101353930	W Andreotti	Female	30	24 January, 2024	White	25	None	Admitted
101357039	T Ganter	Male	26	2 August, 2024	White	56	General Practice	Admitted
101385868	J Saddington	Male	14	10 August, 2024	White	20	None	Admitted
101507359	D Sabey	Female	50	13 October, 2023	White	56	None	Admitted
101563319	M Kilduff	Female	44	10 August, 2023	Asian	55	None	Admitted
101605189	G Georger	Female	45	8 April, 2024	White	43	None	Not admitted
101633628	P Quest	Male	38	29 July, 2023	Two or More Races	53	None	Not admitted
101664553	R Odd	Female	14	30 March, 2024	Two or More Races	57	General Practice	Admitted
101854810	R McBoyle	Female	74	8 July, 2023	White	55	None	Admitted
102059716	J Addicott	Male	71	20 October, 2023	Two or More Races	30	General Practice	Not admitted
102072442	C Crees	Male	35	10 July, 2024	Asian	38	None	Admitted
102206596	V Asson	Female	69	6 November, 2024	African American	33	General Practice	Not admitted
102215953	O Annett	Female	49	14 August, 2024	White	11	Orthopedics	Not admitted
102248249	A Staples	Male	2	3 January, 2024	African American	27	General Practice	Not admitted
102433333	M D	Male	25	3 July, 2023	White	12	General Practice	Not admitted