

# Superstore Sales Dashboard

Total Orders

51K

Total Sales

13M

Average Profit

28.64

Top 10 Countries based on Sales



Sales By Year



Sum of Sales and Discount By Category and Sub-category



Country

All

Region

All

State

All

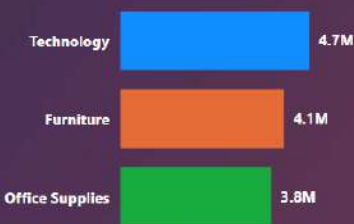
Clear all slicers

Average Shipping Cost And Profit By Ship Mode

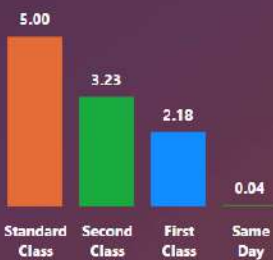
Average of shipping\_cost Average of profit



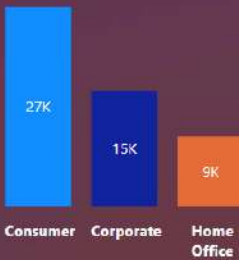
Sales Per Category



Average Deliver Days By Each Ship Mode



Customers Count Per Segment



# Superstore Sales Dashboard

Country

All

State

All

Region

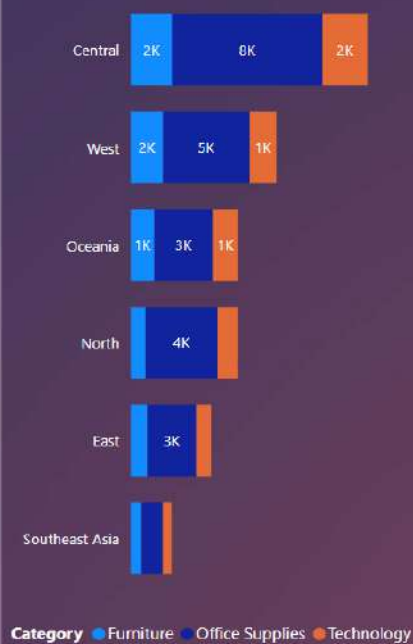
All

Clear all slicers

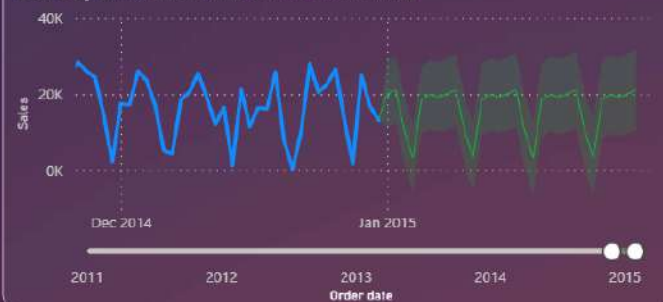
## State and Category Distribution



## Region and Sub-Category Distribution



## Sales by Order date (One month Prediction)



## Profit by Order date (One month Prediction)

