

# INSURANCE RISK & CLAIMS ANALYSIS DASHBOARD

select measure  
Total Claim Amount

total policies

37542

Total Claim Amount

\$187.82M

Average of Claim Freq

0.51

Avg Claim Amount

\$5.0K



Male Count

18.7K

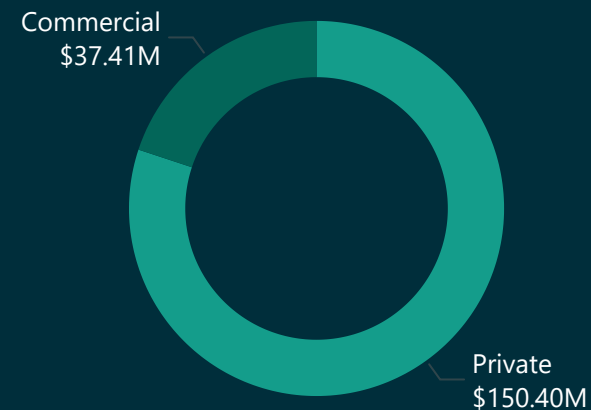


Female...


18.8K



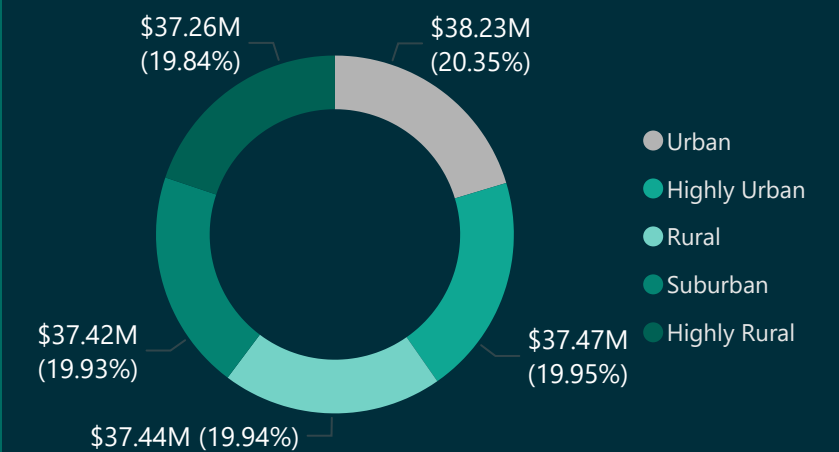
Total Claim Amount by Car Use



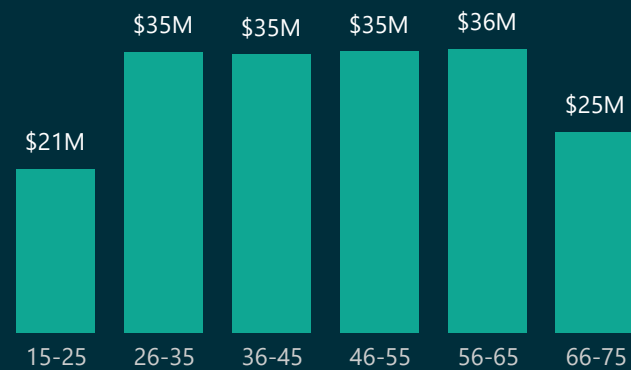
Total Claim Amount by Car Make



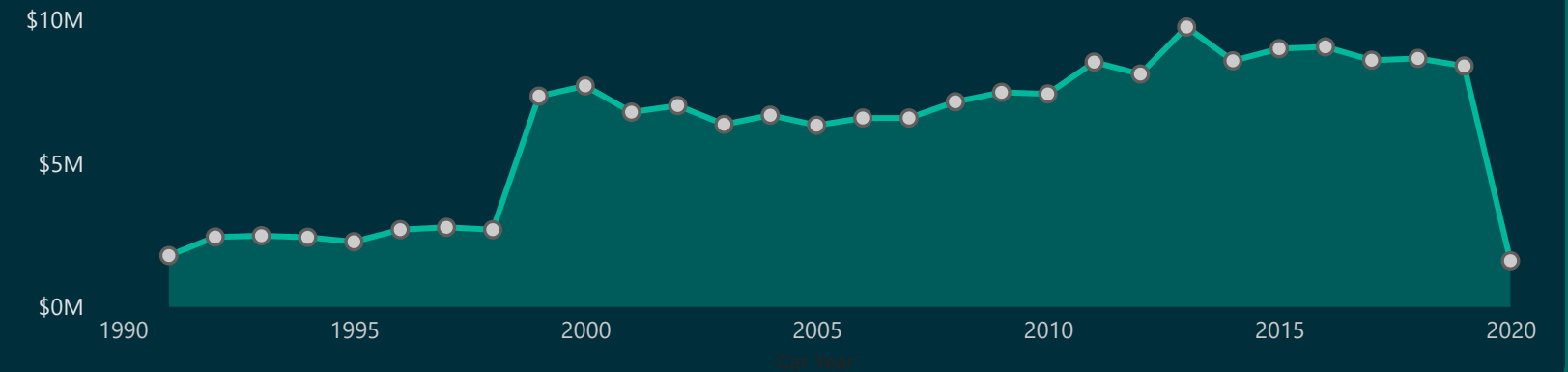
Total Claim Amount by Coverage Zone



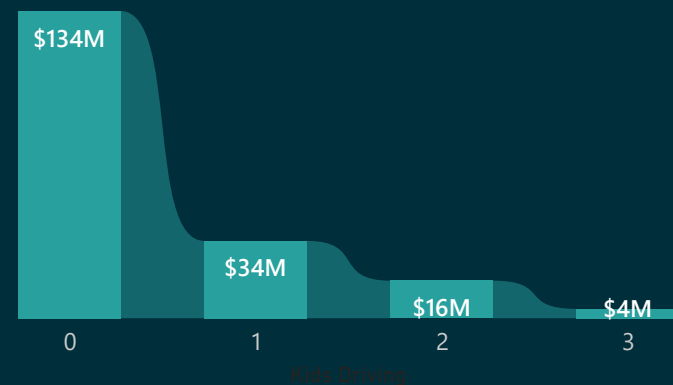
Total Claim Amount by Age Group



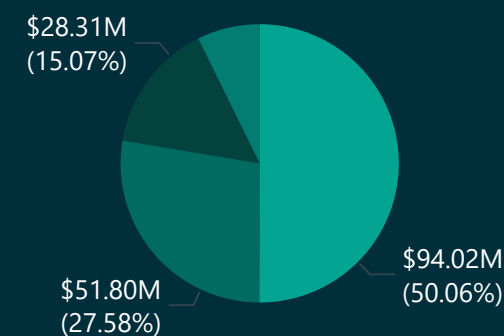
Total Claim Amount by Car Year



Total Claim Amount by Kids Driving



Total Claim Amount by Education



Claim Amount by Education & Marital Status

Education	Divorced	Married	Seperated	Single
Bachelors	\$16.5M	\$31.1M	\$7.7M	\$38.7M
High School	\$2.9M	\$5.2M	\$3.5M	\$40.2M
Masters	\$4.6M	\$9.5M	\$2.2M	\$11.9M
Total	\$26.4M	\$50.6M	\$14.5M	\$96.3M