

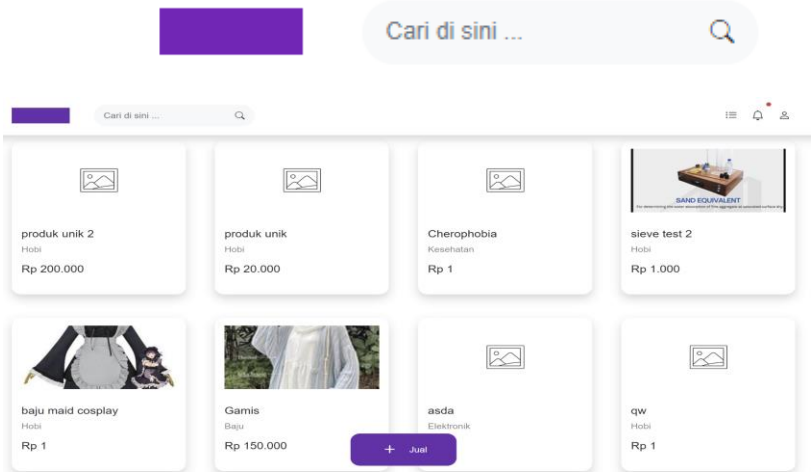
Bug Reporting



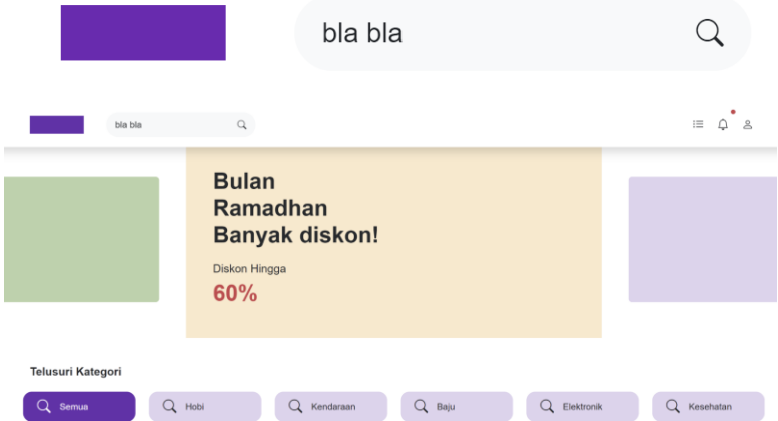
Oleh:

Mukhtasar

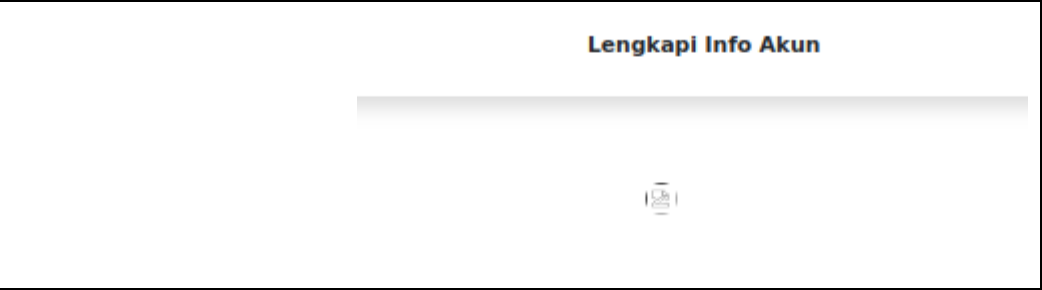
Form Bug Reporting

Date	21/03/2023
Title	Search[Keyword/Field Empty]
Test Case ID	TC.Sea.004.003
Desc	<p>The user wants to search product using the field empty</p> <p>Web Browser :</p> <ul style="list-style-type: none"> - Microsoft Edge Version 110.0.1587.69 - Google Chrome Version 111.0.5563.147 (Official Built) (64-bit) <p>Keyword/Field :</p>
Steps	<ol style="list-style-type: none"> 1. User let the search bar empty Fail 2. User enter Fail
Expected Result	Warning message "search field required" appears
Actual Result	Warning Message not appear and result list of product appear from without keyword
Attachment	
Severity	Medium
Priority	Low
Label	Web
Reporter	Mukhtasar
Assignee	Lead

Form Bug Reporting

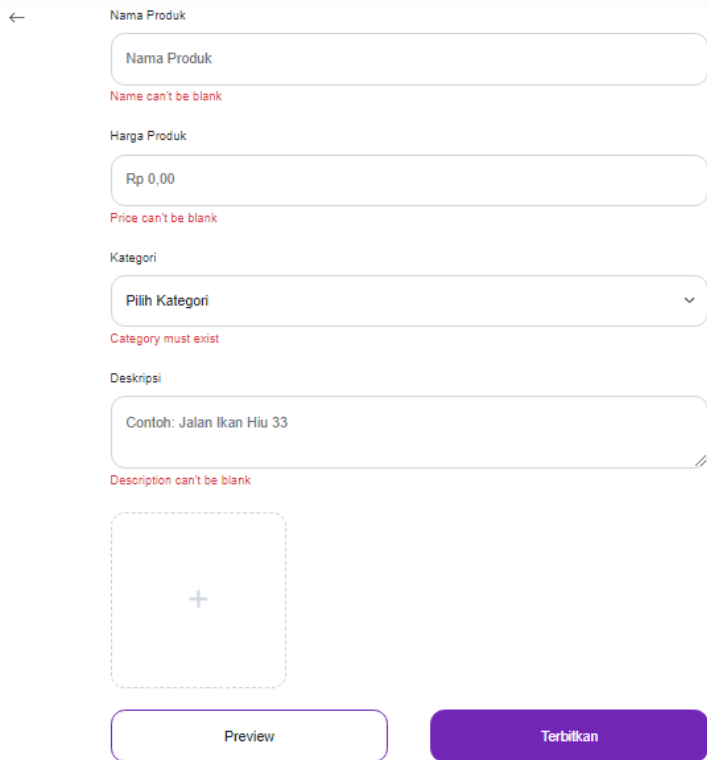
Date	21/03/2023
Title	Search[Wrong Keyword]
Test Case ID	TC.Sea.004.004
Desc	<p>The user wants to search product using the wrong product name</p> <p>Web Browser :</p> <ul style="list-style-type: none">- Microsoft Edge Version 110.0.1587.69- Google Chrome Version 111.0.5563.147 (Official Built) (64-bit) <p>Wrong Keyword : xyz</p>
Steps	<ol style="list-style-type: none">1. User type wrong keyword product name at search bar2. User enter Fail
Expected Result	Search results appear "product not found"
Actual Result	Warning Message not appear
Attachment	
Severity	Major
Priority	Middle
Label	Web
Reporter	Mukhtasar
Assignee	Lead

Form Bug Reporting


Date	22/03/2023
Title	Update Profile[Photo Profile]
Test Case ID	TC.Upr.005.003
Desc	<p>The User want to update photo profile using wrong image extension format</p> <p>Web Browser :</p> <ul style="list-style-type: none"> - Microsoft Edge Version 110.0.1587.69 - Google Chrome Version 111.0.5563.147 (Official Built) (64-bit) <p>Wrong image extension format : .pdf and all file format</p>
Steps	<ol style="list-style-type: none"> 1. User click menu icon profile on the right top navbar 2. User choose profile image wrong extensions format [Fail] 3. User edit name 4. User choose to edit city 5. User edit address 6. User edit phone number 7. User click Save button [Fail]
Expected Result	Profile image can be chosen by user from internal file computer and appear Warning message "please make a sure the file is image"
Actual Result	Warning message not appear
Attachment	
Severity	Low
Priority	Low
Label	Web
Reporter	Mukhtasar
Assignee	Lead

Form Bug Reporting



Assignee	Lead
----------	------

Date	22/03/2023
Title	Add New Product[Keyword/Field Empty]
Test Case ID	TC.Pro.006.004
Desc	<p>The User wants to add a new product, but field are empty, but fields are empty.</p> <p>Web Browser :</p> <ul style="list-style-type: none"> - Microsoft Edge Version 110.0.1587.69 - Google Chrome Version 111.0.5563.147 (Official Built) (64-bit) <p>Keyword/Field :</p> <p>Note : Only Image field is not required</p>
Steps	<ol style="list-style-type: none"> 1. User click Add-Product Button 2. User let the field of product name empty 3. User let the field of product price empty 4. User let the field of chosen category empty 5. User let the field of description empty 6. User let the field of chosen product image empty Fail 7. User click Publish Button Fail
Expected Result	Warning messages "Fields can't be blank"
Actual Result	Warning message not appear
Attachment	 <p>The screenshot shows a mobile app interface for adding a new product. It includes a back arrow, a title 'Nama Produk', and several input fields: 'Nama Produk' (with a red error message 'Name can't be blank'), 'Harga Produk' (with a red error message 'Price can't be blank'), 'Kategori' (a dropdown menu with 'Pilih Kategori' and a red error message 'Category must exist'), and 'Deskripsi' (with a red error message 'Description can't be blank'). There is also an image upload area with a plus sign. At the bottom, there are two buttons: 'Preview' and 'Terbitkan' (Publish).</p>
Severity	Critical

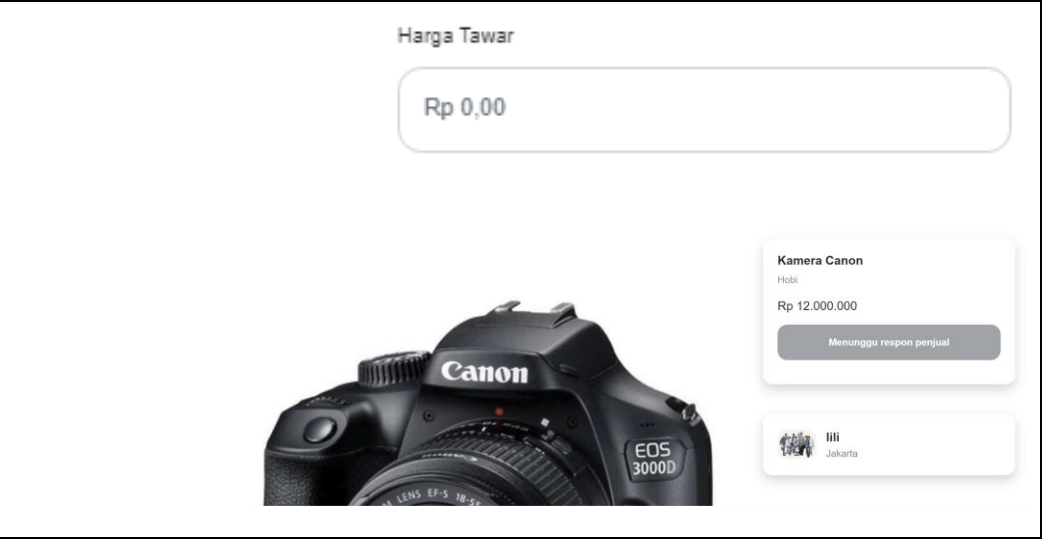
Priority	High
Label	Web
Reporter	Mukhtasar
Assignee	Lead

Date	22/03/2023
Title	Add New Product[Harga Produk]
Test Case ID	TC.Pro.006.005
Desc	<p>The User want to add new product using wrong number format</p> <p>Web Browser :</p> <ul style="list-style-type: none"> - Microsoft Edge Version 110.0.1587.69 - Google Chrome Version 111.0.5563.147 (Official Built) (64-bit) <p>Wrong number format : -1</p> <p>This happened in condition also applies to the edit process</p>
Steps	<ol style="list-style-type: none"> 1. User click Add-Product Button 2. User input product name 3. User input product price Fail 4. User input chosen category 5. User input description 6. User input chosen product image 7. User click Publish Button Fail
Expected Result	Warning message "please enter a correct number format"
Actual Result	Warning message not appear
Attachment	
Severity	Critical
Priority	High
Label	Web
Reporter	Mukhtasar
Assignee	Lead


Form Bug Reporting

Date	22/03/2023
Title	Add New Product[Image Product]
Test Case ID	TC.Pro.006.006
Desc	<p>The User want to add new product, but field of product image wrong extensions format</p> <p>Web Browser :</p> <ul style="list-style-type: none"> - Microsoft Edge Version 110.0.1587.69 - Google Chrome Version 111.0.5563.147 (Official Built) (64-bit) <p>Wrong number format : -1</p> <p>This happened in condition also applies to the edit process</p>
Steps	<ol style="list-style-type: none"> 1. User click Add-Product Button 2. User input product name 3. User input product price 4. User input chosen category 5. User input description 6. User input chosen product image Fail 7. User click Publish Button Fail
Expected Result	Product image can be chosen by user from internal file computer and appear Warning message "please make a sure the file is images"
Actual Result	Warning message not appear
Attachment	 
Severity	Critical
Priority	High
Label	Web
Reporter	Mukhtasar
Assignee	Lead

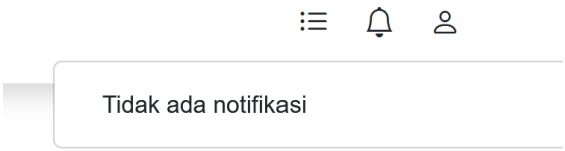
Form Bug Reporting

Date	22/03/2023
Title	Nego Feature [Bid Price]
Test Case ID	TC.Neg.007.002
Desc	<p>The user wants to negotiate the product, but bid price field is empty</p> <p>Web Browser :</p> <ul style="list-style-type: none"> - Microsoft Edge Version 110.0.1587.69 - Google Chrome Version 111.0.5563.147 (Official Built) (64-bit) <p>Empty field</p> <p>This negative scenario condition also applies to the edit process</p>
Steps	<ol style="list-style-type: none"> 1. User click Negotiate Button in the product detail page 2. User input bid price is empty [Fail] 3. User click Send Button [Fail]
Expected Result	Warning message bid price is required appear Nego failed. The user still on add Nego page
Actual Result	Warning message not appear Product detail page button nego (offer) has been change for waiting seller response
Attachment	
Severity	Critical
Priority	High
Label	Web
Reporter	Mukhtasar
Assignee	Lead

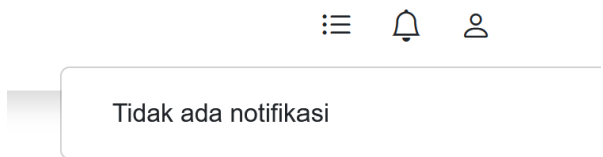
Form Bug Reporting

Date	22/03/2023
Title	Nego Feature [Bid Price]
Test Case ID	TC.Neg.007.003
Desc	<p>The user wants to negotiate the product, but bid price using wrong format</p> <p>Web Browser :</p> <ul style="list-style-type: none"> - Microsoft Edge Version 110.0.1587.69 - Google Chrome Version 111.0.5563.147 (Official Built) (64-bit) <p>Wrong number format : -200000</p>
Steps	<ol style="list-style-type: none"> 1. User click Negotiate Button in the product detail page 2. User input bid price using wrong format [Fail] 3. User click Send Button [Fail]
Expected Result	Warning message "please enter a number format properly" appear Nego failed. The user still on add Nego page
Actual Result	Warning message not appear Product detail page button nego has been change for waiting seller response
Attachment	<p>Harga Tawar</p> 
Severity	Critical
Priority	High
Label	Web
Reporter	Mukhtasar
Assignee	Lead

Form Bug Reporting

Date	22/03/2023
Title	Notification Feature [Accepted]
Test Case ID	TC.Nof.009.005
Desc	<p>The user as BUYER wants to get notification when nego (offer) is ACCEPTED</p> <p>Web Browser :</p> <ul style="list-style-type: none"> - Microsoft Edge Version 110.0.1587.69 - Google Chrome Version 111.0.5563.147 (Official Built) (64-bit)
Steps	<ol style="list-style-type: none"> 1. User click menu icon notification on the right top navbar 2. Click see an all notifications or Choose random, one of the list to preview it especially for the accepted response [Fail]
Expected Result	The user found accepted response is in incoming notification and see the detail
Actual Result	Nothing Process / Not Implementation
Attachment	
Severity	Medium
Priority	High
Label	Web
Reporter	Mukhtasar
Assignee	Lead

Form Bug Reporting

Date	22/03/2023
Title	Notification Feature [Rejected]
Test Case ID	TC.Nof.009.006
Desc	<p>The user as BUYER wants to get notification when nego (offer) is REJECTED</p> <p>Web Browser :</p> <ul style="list-style-type: none"> - Microsoft Edge Version 110.0.1587.69 - Google Chrome Version 111.0.5563.147 (Official Built) (64-bit)
Steps	<ol style="list-style-type: none"> 1. User click menu icon notification on the right top navbar 2. Click see an all notifications or Choose random, one of the list to preview it especially for the rejected response Fail
Expected Result	The user found accepted response is in incoming notification and see the detail
Actual Result	Nothing Process / Not Implementation
Attachment	
Severity	Medium
Priority	High
Label	Web
Reporter	Mukhtasar
Assignee	Lead