

PIZZA SALES REPORT

Pizza Category

pizza_category

All

Order Date

order date

1/1/2015

12/31/2015

BUSIEST DAYS AND TIMES

DAYS

Orders are highest on **Friday, Saturday, and Sunday**

MONTHS

Orders were highest in the months of January to July

SALES PERFORMANCE

CATEGORY

Classic Category contributes to the maximum sales and orders

SIZE

Large size pizzas contributes to the maximum sales

Total Revenue

817.9K

Total Orders

21K

Average Pizzas...

2.32

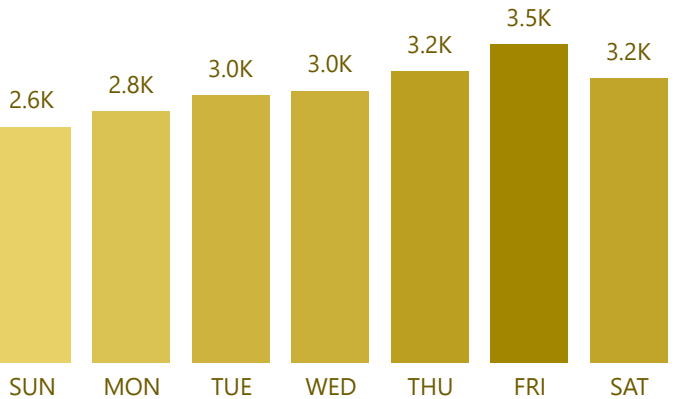
Average_Order Value

38.31

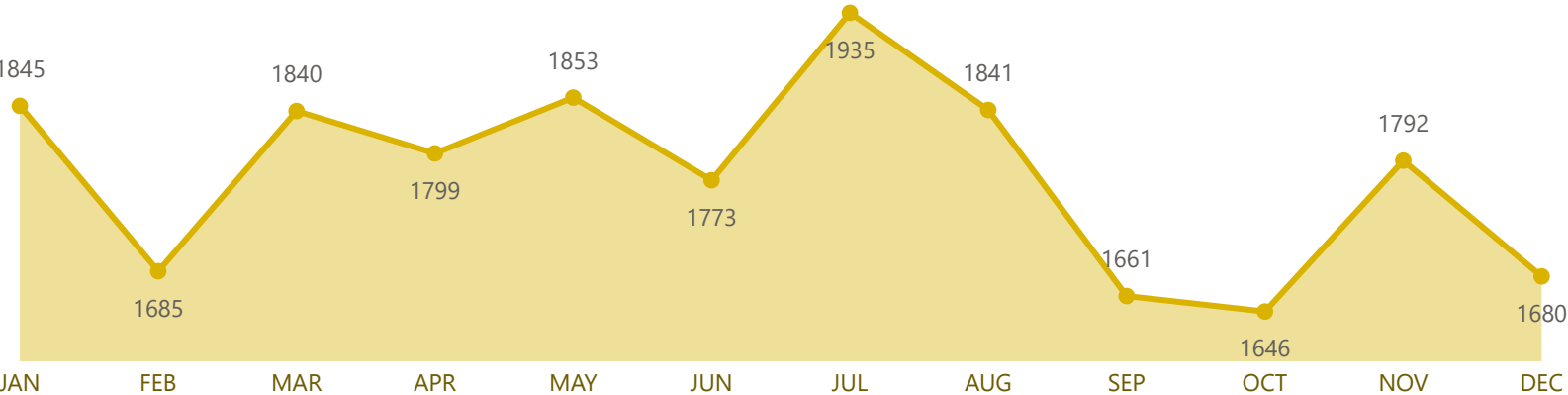
Total Pizzas Sold

50K

Daily Trend Of Orders



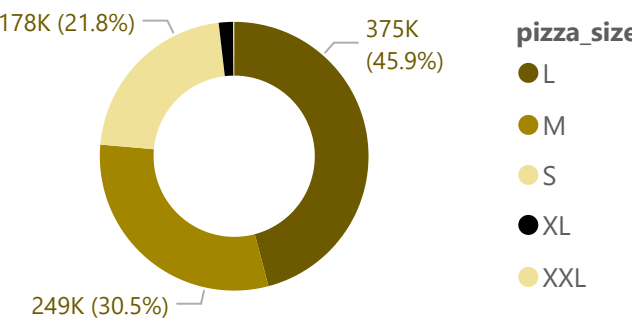
Monthly trend of Orders




% of Sales by pizza_category



%age Sales by Pizza_size



Total Pizzas Sold by pizza_category



PIZZA SALES REPORT

Pizza Category

pizza_category

All

Order Date

order date

1/1/2015

12/31/2015

BUSIEST DAYS AND TIMES

DAYS

Orders are highest on **Friday, Saturday, and Sunday**

MONTHS

Orders were highest in the months of January to July

SALES PERFORMANCE

CATEGORY

Classic Category contributes to the maximum sales and orders

SIZE

Large size pizzas contributes to the maximum sales

Total Revenue

817.9K

Total Orders

21K

Average Pizzas...

2.32

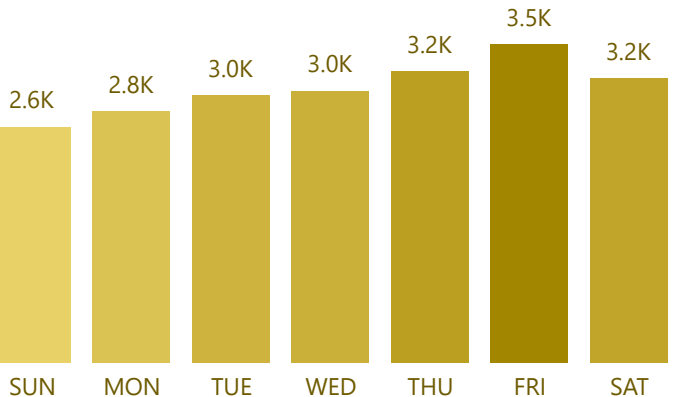
Average_Order Value

38.31

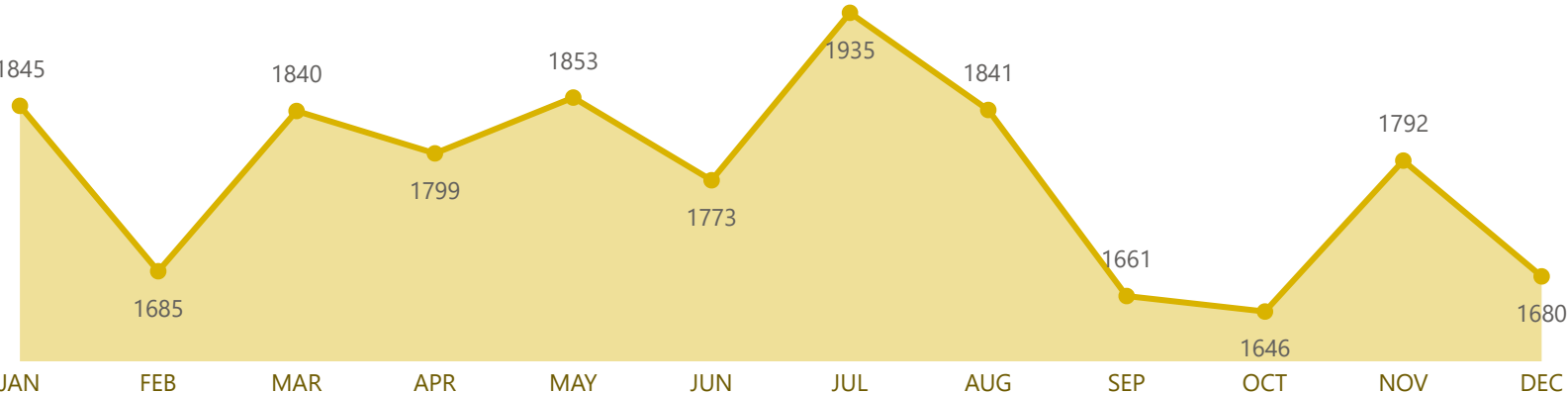
Total Pizzas Sold

50K

Daily Trend Of Orders



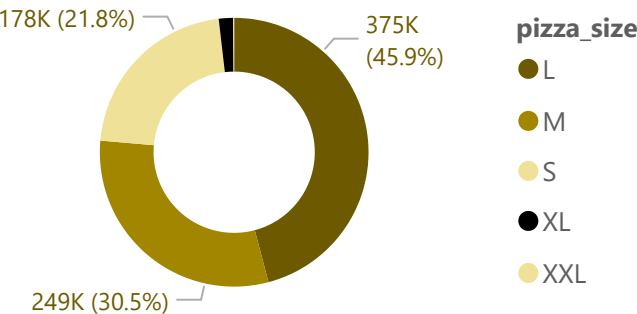
Monthly trend of Orders



% of Sales by pizza_category



%age Sales by Pizza_size



Total Pizzas Sold by pizza_category

