


CREDIT CARD TRANSACTION REPORT

Total Revenue
55M


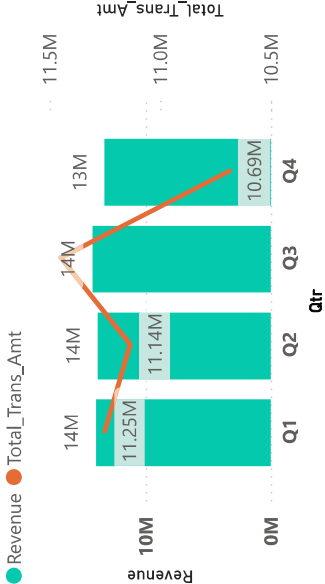
Total Inter...
8M

Transc Amo...
45M

Transc Count
656K




Revenue and Total_Trans_Amt by Qtr

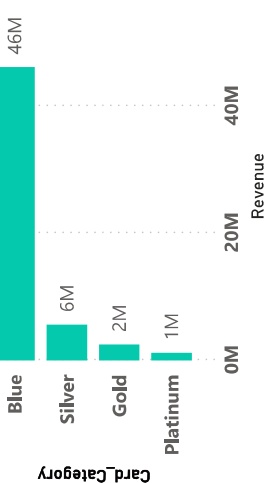


Card_Category	Revenue	Total_Trans_Amt	Interest_Earned
Silver	5586332	4586746	8120
Platinum	1135608	953314	1616
Gold	2454072	2024078	3737
Total	55315410	44522013	78433

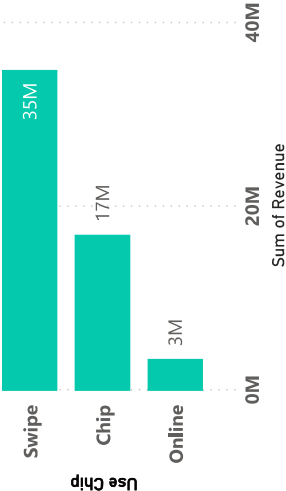
Week_Start_Date



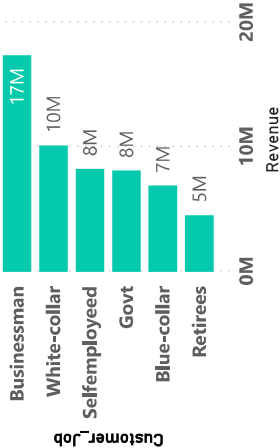
Revenue by Card_Category



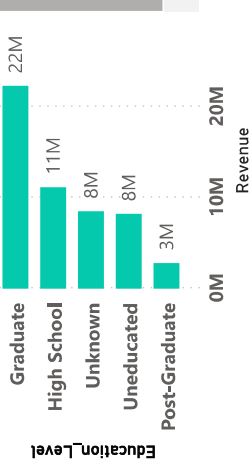
Sum of Revenue by Use Chip



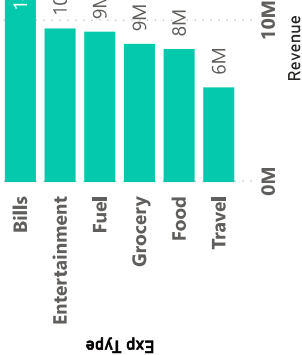
Revenue by Customer_Job



Revenue by Education_Level



Revenue by Exp Type






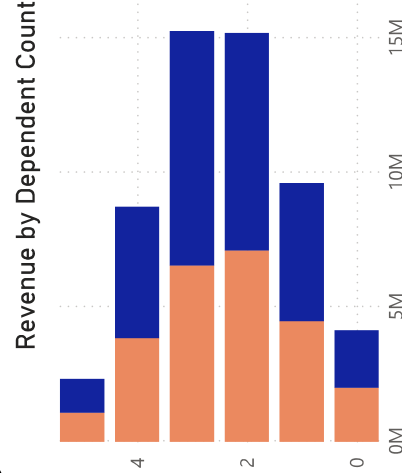
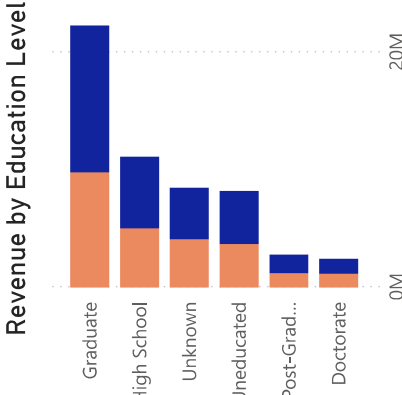
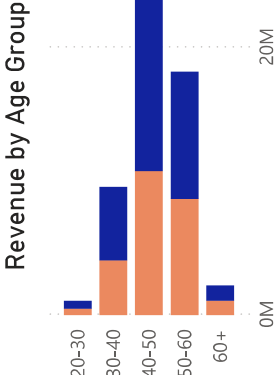
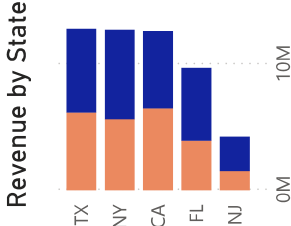
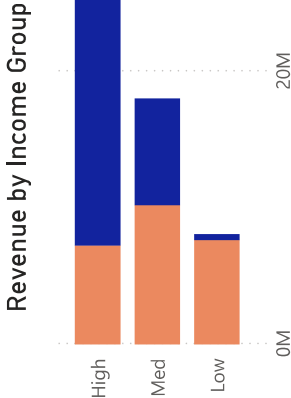
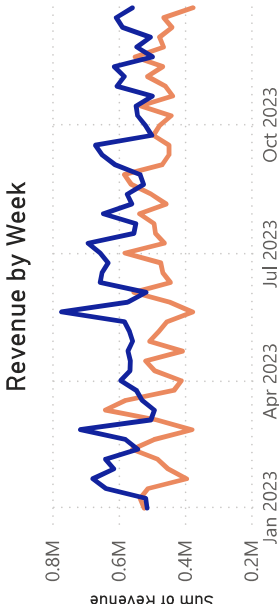
CREDIT CARD CUSTOMER REPORT

Total Revenue
55M

Total Inter...
8M

Income
576M

CSS
3.19



Customer_Job	Sum of Revenue	Sum of Interest_Earned	Sum of Income
Blue-collar	6904279	952801	72262158
Businessman	17387832	2539390	186959919
Govt	8111701	1160016	88773989
Retirees	4535184	630359	48675030
Selfemployed	8261758	1119742	75313288
White-collar	10114656	1441074	103930055
Total	55315410	7843382	575914439

WeekNum	CurrentWeekRevenue	PreviousWeekRevenue	WOWRevenue
52	933134	1070439	-14.71%
51	1070439	1026549	4.10%
50	1026549	980152	4.52%
49	980152	1008777	-2.92%
48	1008777	1047120	-3.80%
47	1047120	1078015	-2.04%
Total	933134	1070439	-14.71%

Delinquent_Acc	Blue-collar	Businessman	Govt	Retirees	Selfemployed	White-collar	Total
0	14.76%	17.81%	13.97%	9.15%	23.82%	14.41%	93.93%
1	0.86%	1.00%	1.12%	0.60%	1.65%	0.84%	6.07%
Total	15.62%	18.81%	15.09%	9.75%	25.47%	15.26%	100.00%
Activation_30_Days %GT Count of Activation_30_Days							
	0		42.53%				
	1		57.47%				
Total			100.00%				