

VendorID

Payment Type

Total Trips

100.0K

Total Revenue

\$1.64M

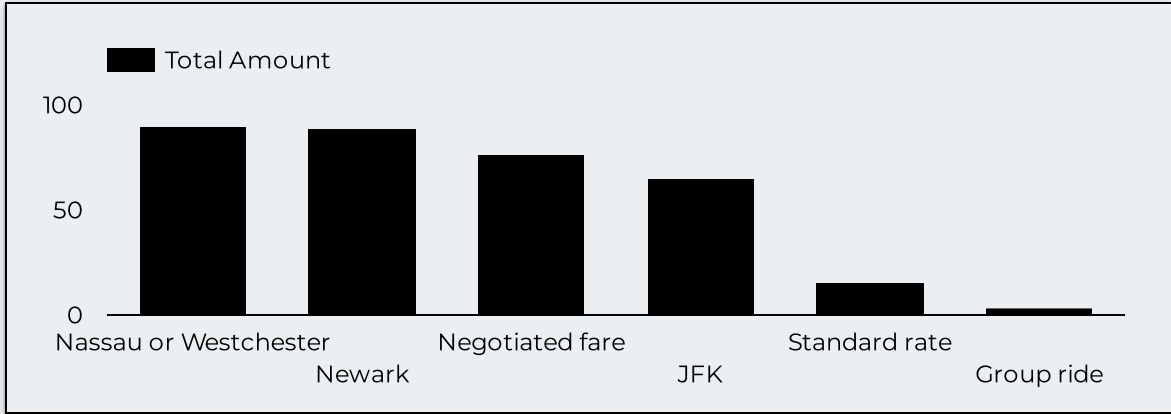
Avg Trip Distance

3.03

Avg Fare Per Trip

\$13.25

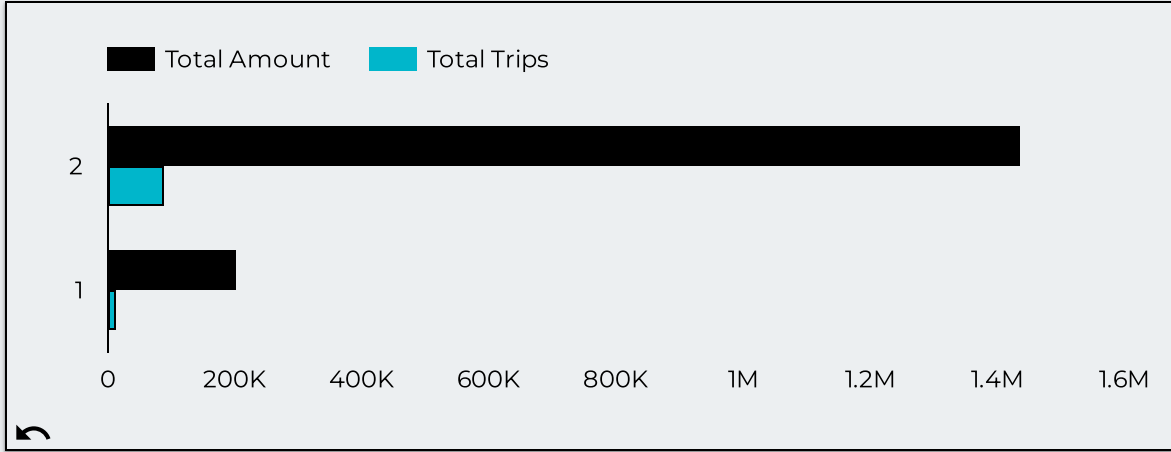
Avg Revenue by Rate Code



Avg Revenue by Payment Type



Revenue & Total Trips Per Vendor

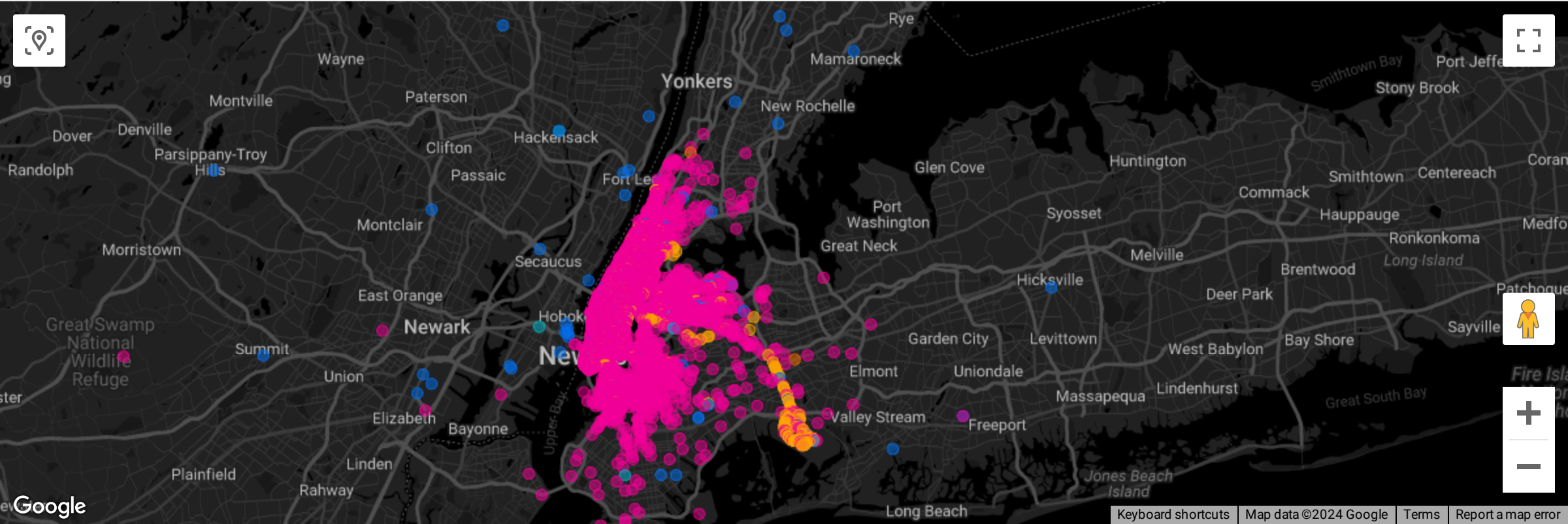


In-depth Revenue Analysis by Rate Code

	Rate Code	Fare Amt	Extra	Tip Amt	Total Amt
1.	Standard rate	\$1.17M	\$10.13K	\$164.74K	\$1.45M
2.	JFK	\$114.71K	\$4.5	\$17.05K	\$143.35K
3.	Newark	\$16.79K	\$28	\$2.92K	\$23.2K
4.	Negotiated fare	\$18.29K	\$0	\$2.22K	\$21.56K
5.	Nassau or Westches...	\$3.88K	\$7.5	\$317.63	\$4.3K
6.	Group ride	\$2.5	\$0	\$0	\$3.3

1 - 6 / 6

Most Frequent Pickup and Dropoff Locations



rate\_code\_name    ● Negotiated fare    ● Newark    ● Standard rate    ● Nassau or Westchester    ● JFK    ● Group ride