

Navigation

Home

Action

Detail



HR Dashboard

Full insights

Total Employees

1.470



Male

882

60%



Female

588

40%

Not due for promotion

1.398

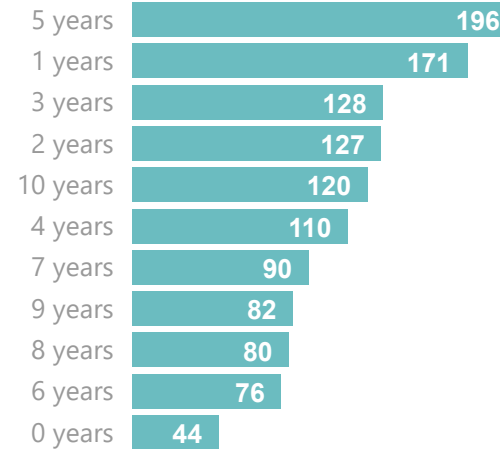
95%

Due for promotion

72

5%

Services years



Next retrenchment

117

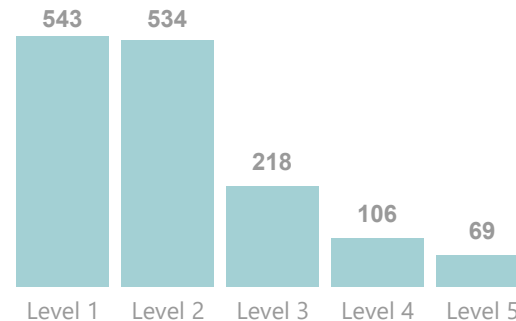
8%

Active workers

1.353

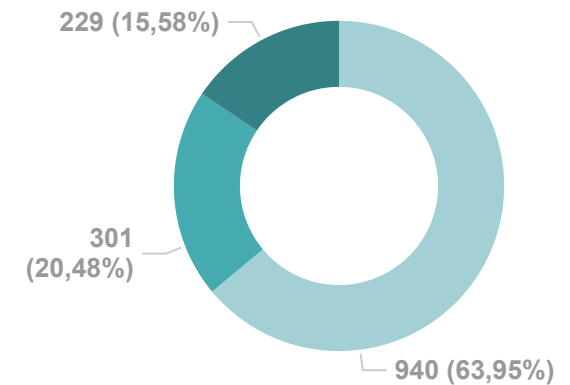
92%

Job Levels view



Distance from office

Very close Close Very far





HR Dashboard
Full insights

Total Employees

1.470

Male

882

60%

Female

588

40%

Those are the set of employees that would either need to be promoted or retired

| Employee name | Retrenched |
|---------------------|------------|
| Abbey Schindler | 0 |
| Abe J Macleod | 0 |
| Abe Morales | 0 |
| Abe X Paro | 0 |
| Abram Q Keffer | 0 |
| Abram S Manrique | 0 |
| Adalberto W Creek | 1 |
| Adam B Katzer | 0 |
| Adelaide L Harrop | 1 |
| Adele M Burnam | 0 |
| Adelia Abbas | 0 |
| Adelia U Villagomez | 0 |
| Total | 117 |

| Employee name | Due for promotion |
|---------------------|-------------------|
| Abbey Schindler | 0 |
| Abe J Macleod | 0 |
| Abe Morales | 0 |
| Abe X Paro | 0 |
| Abram Q Keffer | 0 |
| Abram S Manrique | 0 |
| Adalberto W Creek | 0 |
| Adam B Katzer | 0 |
| Adelaide L Harrop | 1 |
| Adele M Burnam | 0 |
| Adelia Abbas | 0 |
| Adelia U Villagomez | 0 |
| Total | 72 |



●

HR Dashboard

Full insights

Total Employees


1.470



Male

882

60%



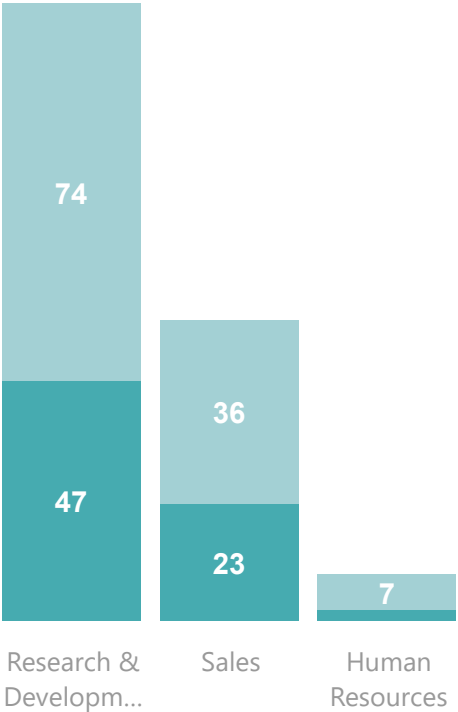
Female

588

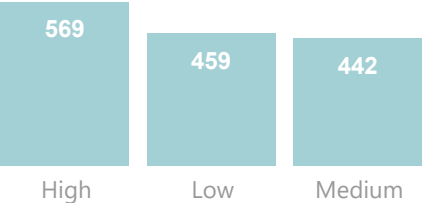
40%

Due for Promotion and Retrenchment per Department

● Due for promotion ● Retrenched

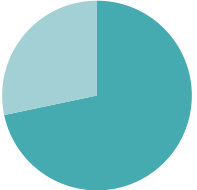


Employees per Job Satisfaction Level



Employees OverTime

● No ● Yes



High rating

85%

Low rating

15%

| JobRole | Total Employees | Due for promotion | Retrenched |
|---------------------------|-----------------|-------------------|------------|
| Healthcare Representative | 131 | 16 | 13 |
| Human Resources | 52 | 0 | 1 |
| Laboratory Technician | 259 | 3 | 5 |
| Manager | 102 | 22 | 44 |
| Manufacturing Director | 145 | 4 | 9 |
| Research Director | 80 | 8 | 20 |
| Research Scientist | 292 | 3 | 5 |
| Sales Executive | 326 | 16 | 20 |
| Sales Representative | 83 | 0 | 0 |
| Total | 1.470 | 72 | 117 |