



GENERAL REPORT

Profit by Country



Country



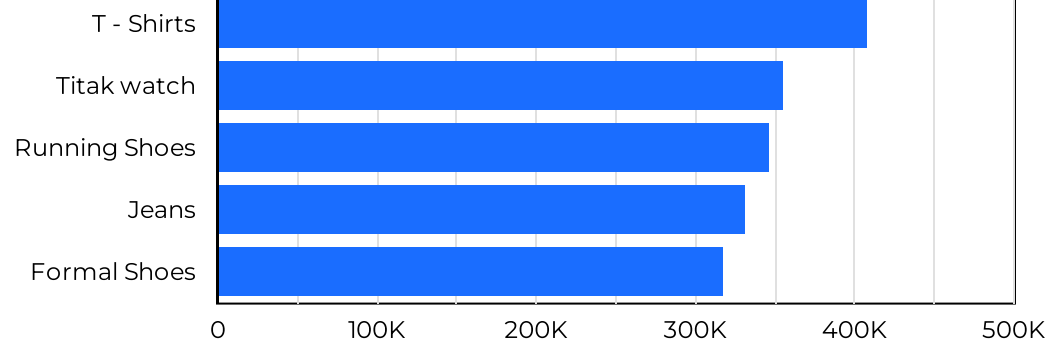
Months



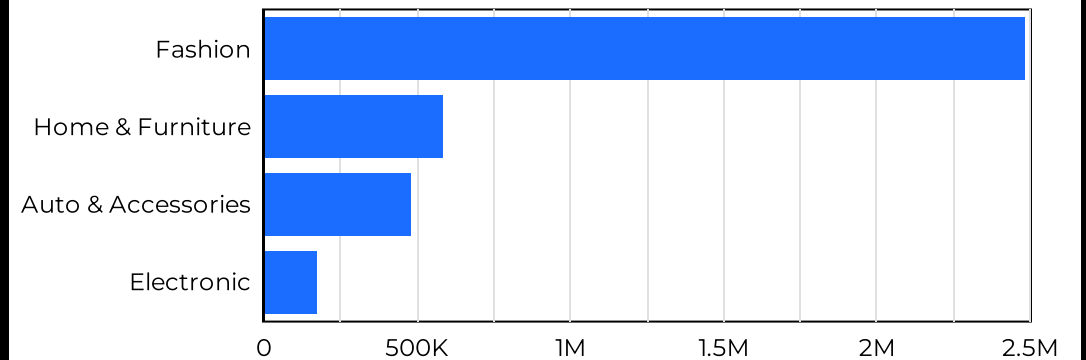
Total Profit
3.7M

Number of Order
366.0

5 Top Products



Category Products By Pro





SALES REPORT



Total Orders
153.8K



Total Sales
8.0M



Total Profit
3.7M

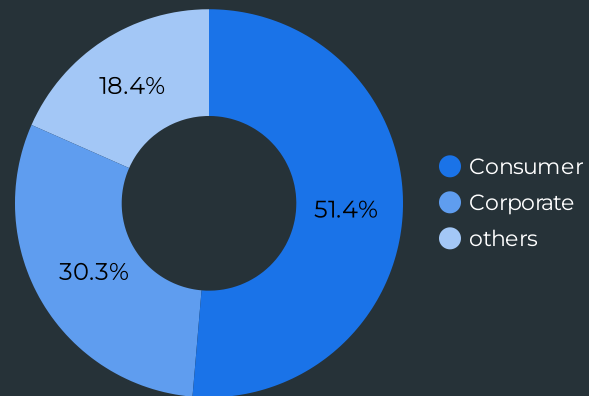


Order Date
366.0

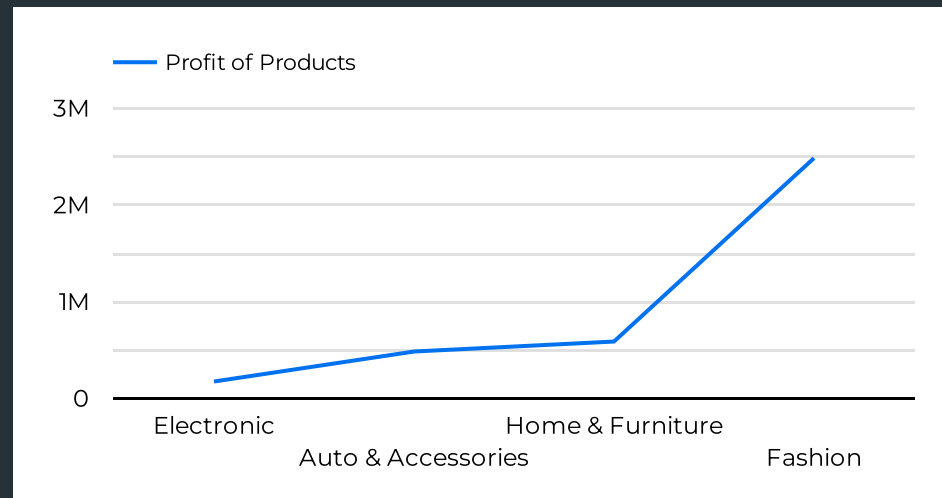


Total Countries
147.0

Profit of Segmen



Profit of Products



Filter Data

Country



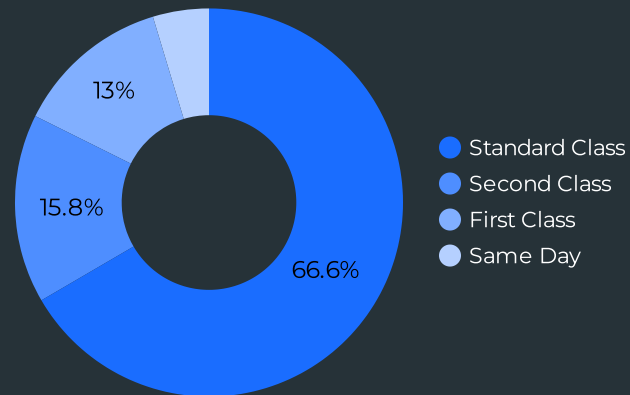
Product Category



Months



Profit of Ship Mode



Profit

	Product	Quantity	Sales	Profit ▾
1.	T - Shirts	8,346	692,912	407,717.3
2.	Titak watch	8,535	637,260	355,243.2
3.	Running Shoes	8,345	626,080	346,339.9
4.	Jeans	8,266	609,092	331,899.2
5.	Formal Shoes	8,438	595,335	318,379.6
6.	Shirts	8,237	547,624	275,253.6

1 - 42 / 42 < >