

Stock Performance Dashboard



Portfolio Value

\$51,256.15

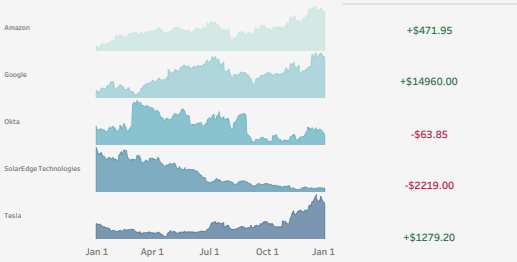
Profit/Loss

+\$ 14,426.30

Profit/Loss %

+39.2%


Individual Stock Performance



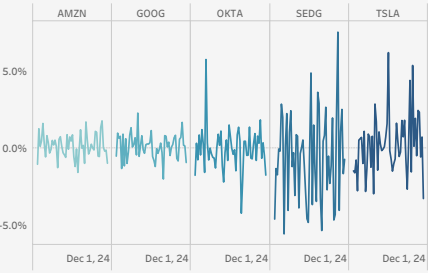
Portfolio Performance



Days with High/Low Volatility



Weekly Average Stock Volatility



Top 3 Holdings

