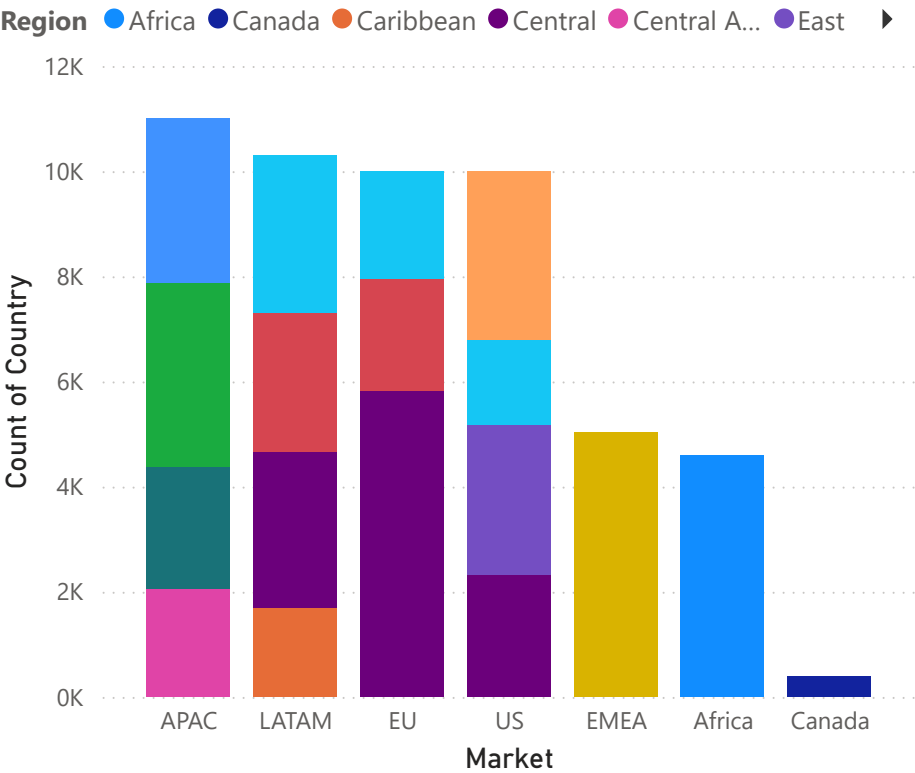
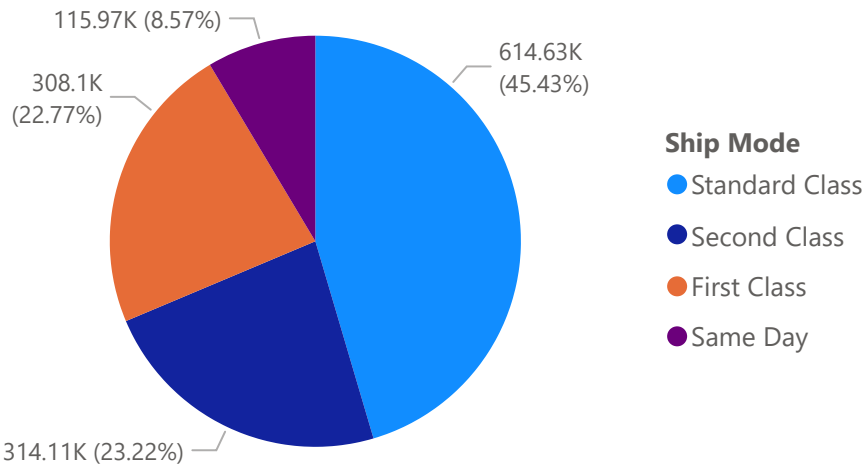


Count of Country by Market and Region



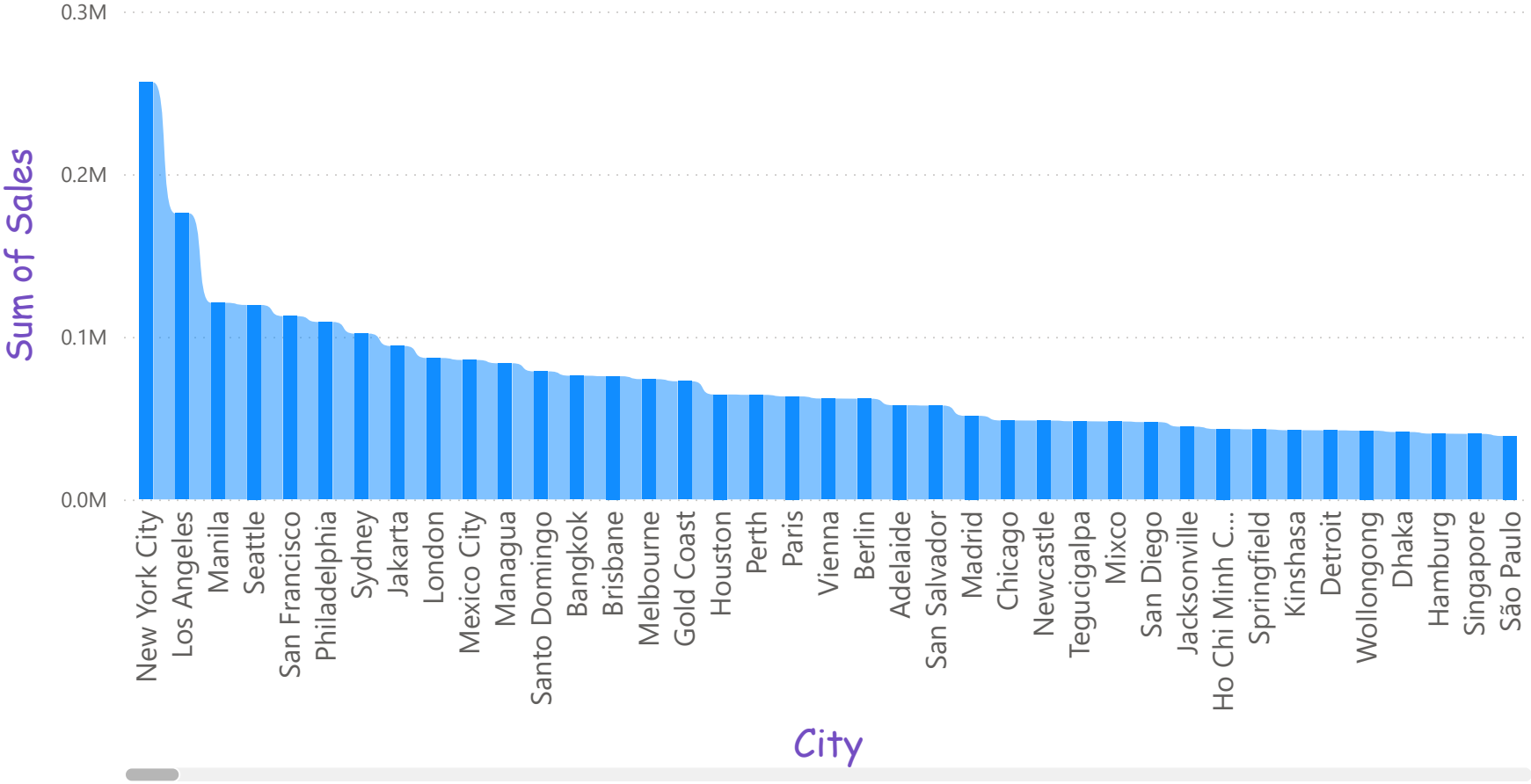
Country	Market	Region
Afghanistan	APAC	Central Asia
Albania	EMEA	EMEA
Algeria	Africa	Africa
Angola	Africa	Africa
Argentina	LATAM	South
Armenia	EMEA	EMEA
Australia	APAC	Oceania
Austria	EMEA	EMEA
Austria	EU	Central
Azerbaijan	EMEA	EMEA
Bahrain	EMEA	EMEA
Bangladesh	APAC	Central Asia

Sum of Shipping Cost by Ship Mode



Ship Mode	Sum of Shipping Cost
First Class	308,102.54
Same Day	115,973.72
Second Class	314,111.79
Standard Class	614,627.66
Total	1,352,815.70

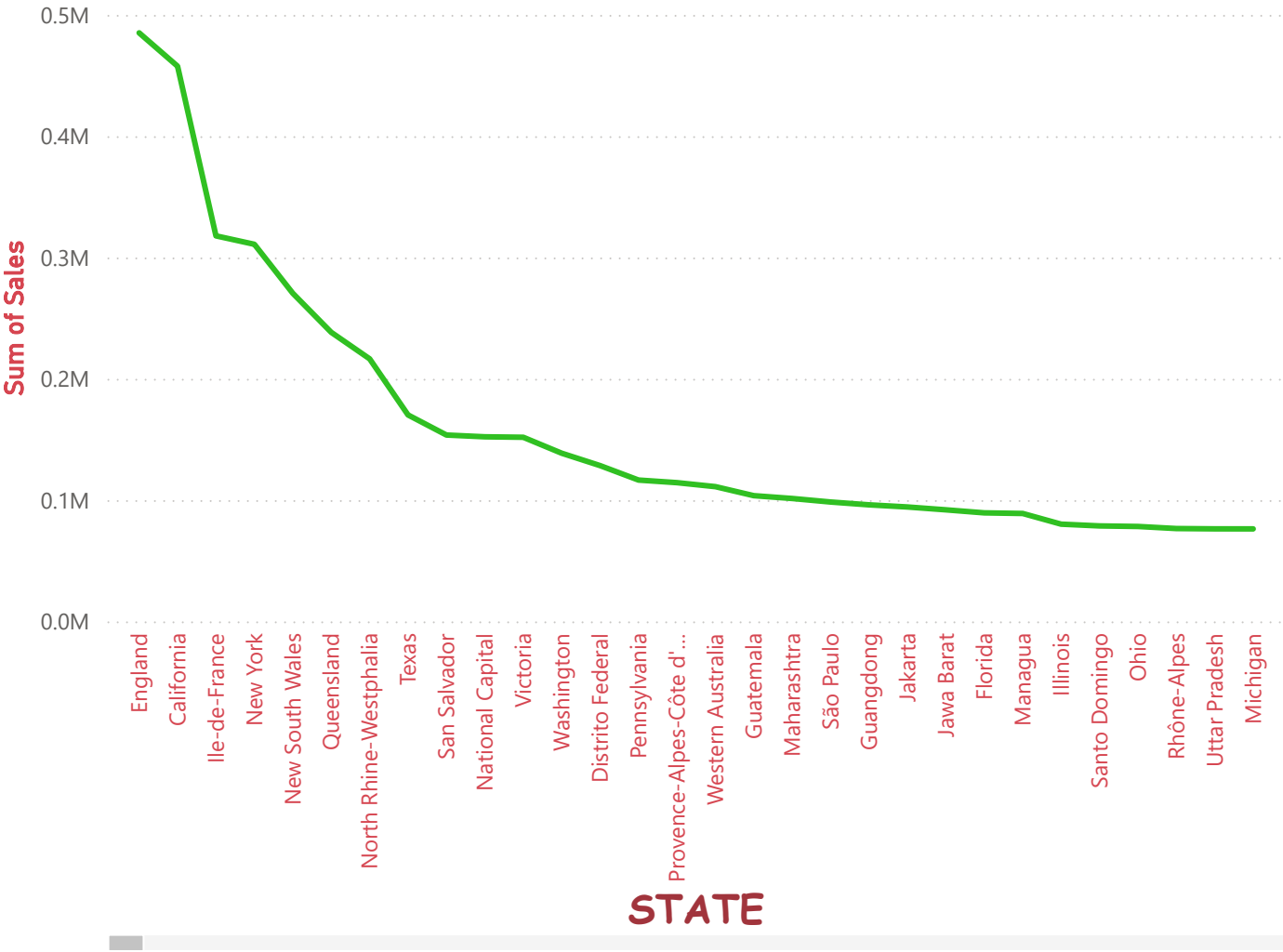
Sales by City



Sum of Sales	City
3,803.15	Aachen
979.70	Aalen
387.33	Aalst
1,064.12	Aba
1,354.95	Abadan
34.33	Abakaliki
217.83	Abbeville
295.74	Abbotsford
106.76	Abeokuta
1,573.35	Aberdeen
1,603.50	Abha
16,191.72	Abidjan
1.39	Abilene
928.26	Abreu e Lima
486.54	Abu Kabir
38.02	Abuja
409.08	Acámbaro
479.09	Acarigua
486.60	Acayucan
15,556.65	Accra
1,361.31	Acerra
1,299.16	Acireale
3,845.92	Açu
2,877.39	Acuña
4,182.66	Ad Diwaniyah
784.11	Ad Diwem
3,863.02	Adana
57,896.71	Adelaide
502.50	Adiyaman
621.48	Aewöl-li
181.10	Afragola
42.10	Afyon

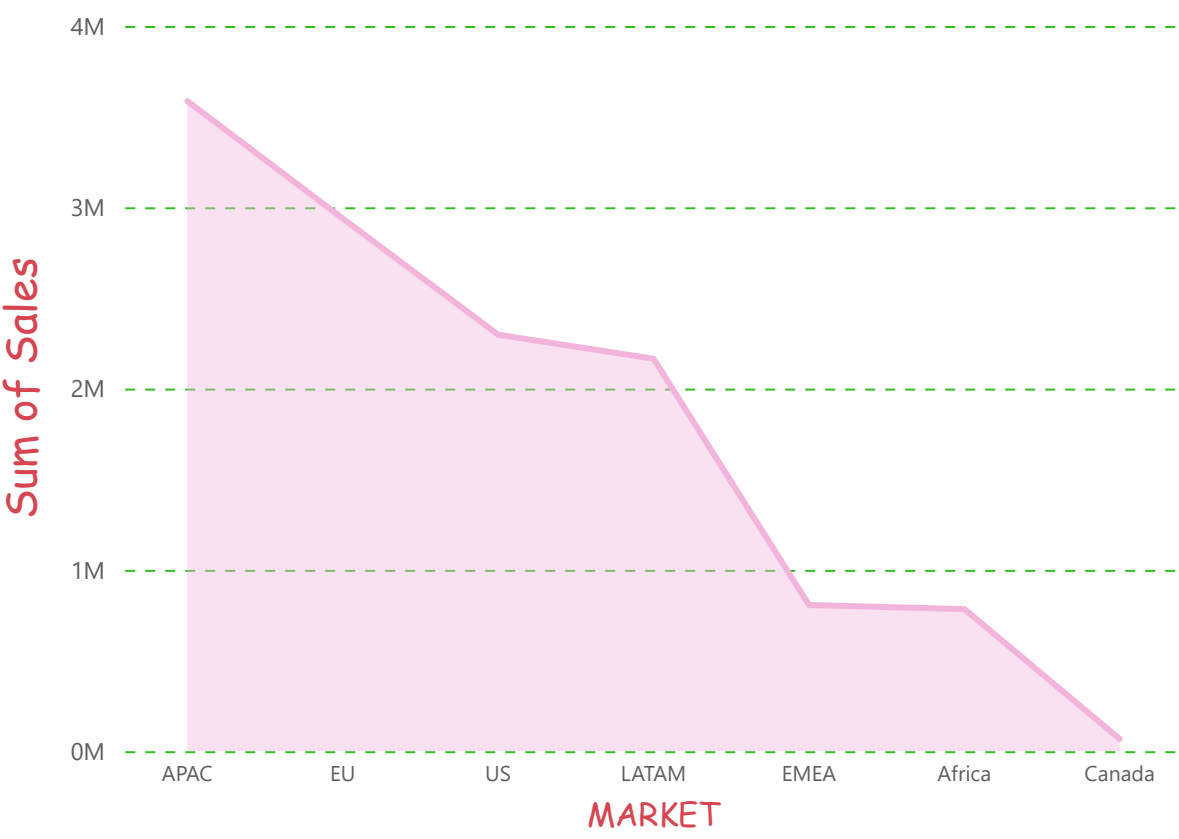
12,642,501.91

Sum of Sales by State



State	Sum of Sales
Abia	1,064.12
Abruzzi	6,723.75
Abuja Capital Territory	38.02
Aceh	337.51
Acre	701.98
Ad Dawhah	6,049.80
Adamaoua	774.09
Adamawa	186.11
Adana	5,463.72
Adiyaman	502.50
Afyonkarahisar	43.10
Aichi	1,596.72
'Ajman	209.99
Aksaray	110.20
Akwa Ibom	281.40
Al Bahr Al Ahmar	2,586.66
Al Basrah	13,257.21
Al Buhayrah	709.83
Al Fayyum	1,164.42
Al Gharbiyah	6,084.21
Al Hudaydah	78.98
Al Iskandariyah	19,899.39
Al Jawf	3,165.84
Total	12,642,501.91

Sales by Market



Market	Sum of Sales
Africa	783,773.21
APAC	3,585,744.13
Canada	66,928.17
EMEA	806,161.31
EU	2,938,089.06
LATAM	2,164,605.17
US	2,297,200.86
Total	12,642,501.91

Sales by Region

- Region
- Central
 - South
 - North
 - Oceania
 - Southeast Asia
 - North Asia
 - EMEA
 - Africa
 - Central Asia
 - West
 - East
 - Caribbean
 - Canada

Region	Sum of Sales
Africa	783,773.21
Canada	66,928.17
Caribbean	324,280.86
Central	2,822,302.52
Central Asia	752,826.57
East	678,781.24
EMEA	806,161.31
North	1,248,165.60
North Asia	848,309.78
Oceania	1,100,184.61
South	1,600,907.04
Southeast Asia	884,423.17
West	725,457.82
Total	12,642,501.91

