

SALES DASHBOARD

CTRL+click here to go back to the previous page in this report

11/4/2013

12/1/2014

Ask a question about your data

maximum discount

Product	Units Sold	Sale Price	Total Profits	Total Sales
Amarilla	1,696	131	29,061.57	195,831.40
Carretera	1,642	125	23,611.97	175,584.00
Montana	1,651	114	23,270.13	164,095.50
Paseo	1,707	110	23,397.81	169,647.95
Velo	1,487	99	18,953.94	143,125.05
Total	1,632	118	24,476.43	174,427.74

7.53M
Total Discounts

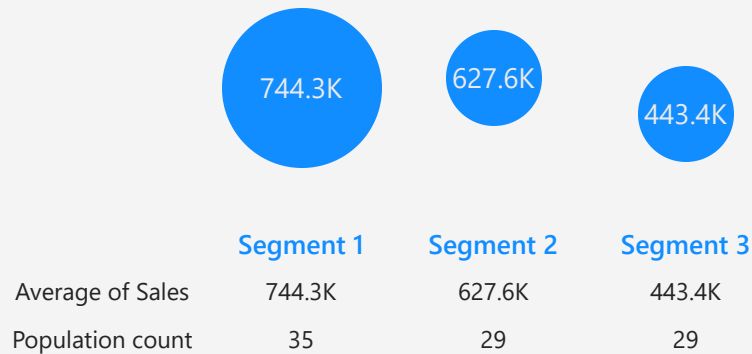


Operating Profit Analysis

Key influencers Top segments

When is Sales more likely to be ?

We found 3 segments and ranked them by Average o...

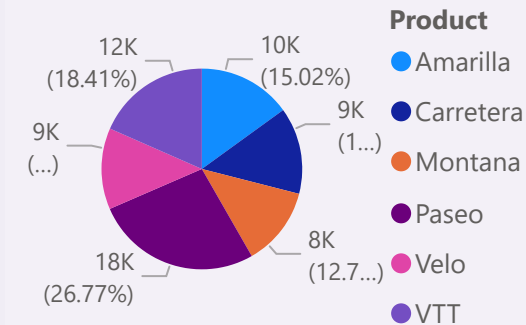


Sales analysis

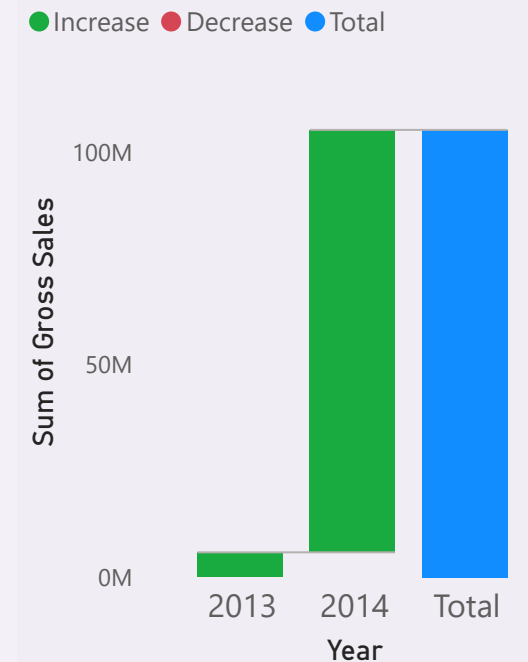
Sum of Sales and Sum of Profit by Country



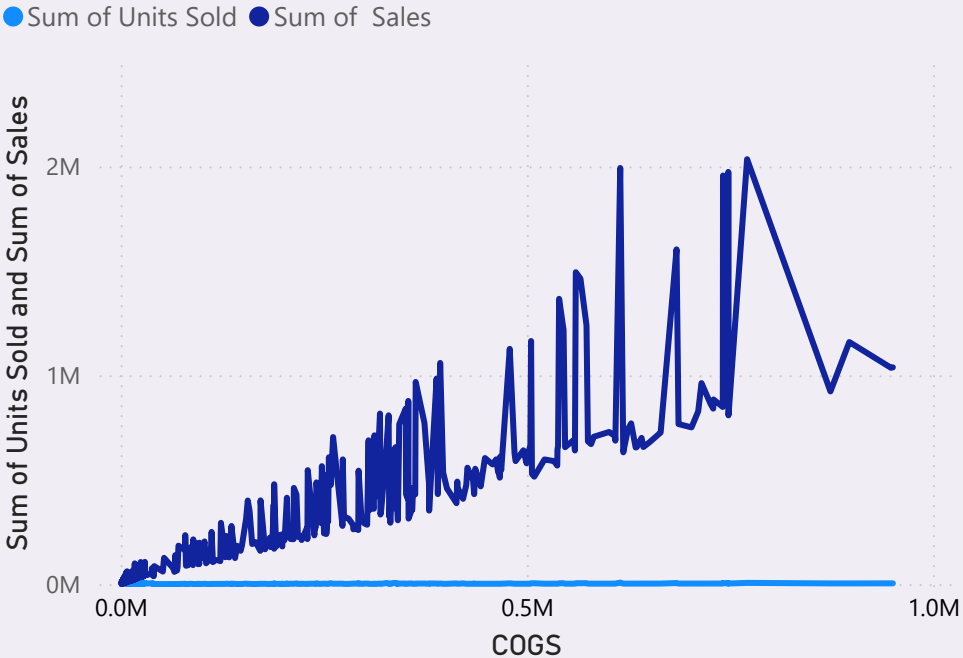
Sale Price by Product



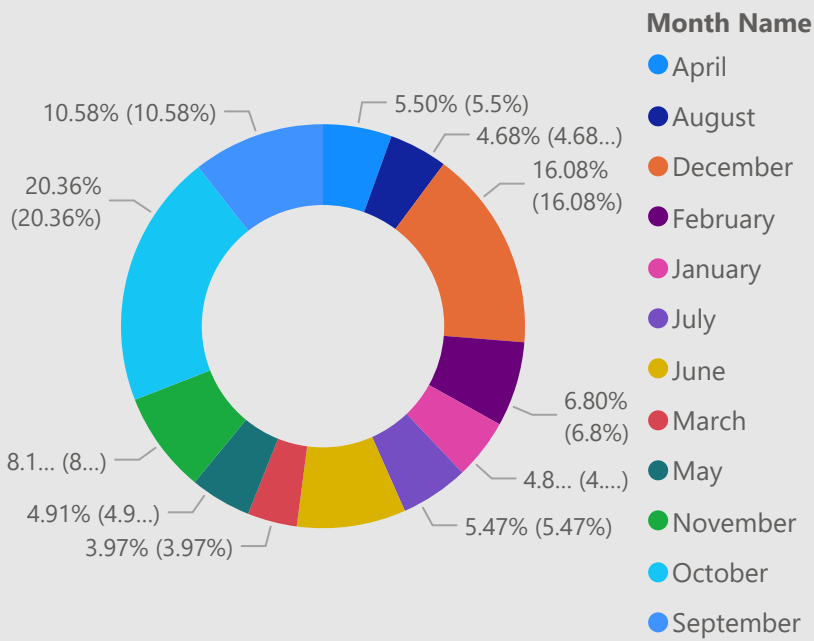
Sales by Year



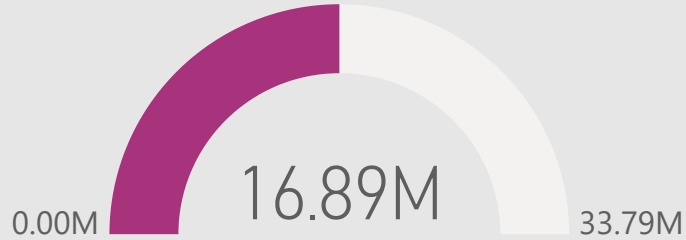
Units Sold and Sales by COGS



%GT Sum of Profit by Month Name



Sum of Profit



Sum of Discounts

