






































| Country | Average of Freight | KPI Goal on Average of Freight | KPI Status |
|----------------|--------------------|--------------------------------|---|
| Argentina | | | |
| Buenos Aires | 37.41 | 100.00 |  |
| Austria | | | |
| Graz | 206.85 | 100.00 |  |
| Salzburg | 118.61 | 100.00 |  |
| Belgium | | | |
| Bruxelles | 65.56 | 100.00 |  |
| Charleroi | 68.44 | 100.00 |  |
| Brazil | | | |
| Campinas | 35.82 | 100.00 |  |
| Resende | 21.63 | 100.00 |  |
| Rio de Janeiro | 49.57 | 100.00 |  |
| São Paulo | 84.05 | 100.00 |  |
| Canada | | | |
| Montréal | 107.25 | 100.00 |  |
| Tsawassen | 56.71 | 100.00 |  |
| Vancouver | 3.31 | 100.00 |  |
| Denmark | | | |
| Århus | 86.12 | 100.00 |  |
| København | 64.12 | 100.00 |  |
| Finland | | | |
| Helsinki | 15.10 | 100.00 |  |
| Oulu | 54.83 | 100.00 |  |
| France | | | |
| Lille | 127.59 | 100.00 |  |
| Lyon | 49.33 | 100.00 |  |
| Marseille | 79.87 | 100.00 |  |
| Nantes | 33.59 | 100.00 |  |
| Paris | 27.07 | 100.00 |  |
| Reims | 6.51 | 100.00 |  |
| Strasbourg | 56.70 | 100.00 |  |
| Toulouse | 45.42 | 100.00 |  |
| Versailles | 21.87 | 100.00 |  |
| Germany | | | |
| Aachen | 51.01 | 100.00 |  |
| Berlin | 37.60 | 100.00 |  |
| Brandenburg | 58.12 | 100.00 |  |
| Cunewalde | 200.20 | 100.00 |  |
| Frankfurt a.M. | 67.80 | 100.00 |  |
| Köln | 89.74 | 100.00 |  |
| Leipzig | 64.41 | 100.00 |  |
| Mannheim | 24.04 | 100.00 |  |
| München | 93.56 | 100.00 |  |
| Münster | 22.87 | 100.00 |  |
| Stuttgart | 43.29 | 100.00 |  |
| Ireland | | | |
| Cork | 145.01 | 100.00 |  |

| | | | |
|--------------------|--------------|---------------|---|
| Italy | | | |
| Bergamo | 46.98 | 100.00 | ● |
| Reggio Emilia | 26.63 | 100.00 | ● |
| Torino | 12.52 | 100.00 | ● |
| Mexico | | | |
| México D.F. | 40.10 | 100.00 | ● |
| Norway | | | |
| Stavern | 45.92 | 100.00 | ● |
| Poland | | | |
| Warszawa | 25.11 | 100.00 | ● |
| Portugal | | | |
| Lisboa | 49.22 | 100.00 | ● |
| Spain | | | |
| Barcelona | 7.60 | 100.00 | ● |
| Madrid | 31.96 | 100.00 | ● |
| Sevilla | 56.83 | 100.00 | ● |
| Sweden | | | |
| Bräcke | 88.32 | 100.00 | ● |
| Luleå | 86.64 | 100.00 | ● |
| Switzerland | | | |
| Bern | 45.91 | 100.00 | ● |
| Genève | 100.13 | 100.00 | ● |
| UK | | | |
| Cowes | 36.37 | 100.00 | ● |
| London | 56.32 | 100.00 | ● |
| USA | | | |
| Albuquerque | 118.57 | 100.00 | ● |
| Anchorage | 99.31 | 100.00 | ● |
| Boise | 215.60 | 100.00 | ● |
| Butte | 43.32 | 100.00 | ● |
| Elgin | 41.42 | 100.00 | ● |
| Eugene | 98.87 | 100.00 | ● |
| Kirkland | 23.34 | 100.00 | ● |
| Lander | 62.07 | 100.00 | ● |
| Portland | 28.50 | 100.00 | ● |
| San Francisco | 50.53 | 100.00 | ● |
| Seattle | 96.65 | 100.00 | ● |
| Walla Walla | 9.70 | 100.00 | ● |
| Venezuela | | | |
| Barquisimeto | 52.46 | 100.00 | ● |
| Caracas | 33.90 | 100.00 | ● |
| I. de Margarita | 56.15 | 100.00 | ● |
| San Cristóbal | 69.95 | 100.00 | ● |
| Grand Total | 78.24 | 100.00 | ● |