

ShopKool Documentation and User Guide

Table of Contents

1. Overview of ShopKool
 - Key Features
 - Benefits
 - Technical Implementation
 - Potential Areas for Enhancement
 - Use Cases
 - Conclusion
2. Getting Started
 - Logging In
 - Adding a Store
3. Managing Stores
 - Viewing Stores
4. Product Management
 - Viewing Products
 - Editing Multiple Products
5. Order Management
 - Viewing Orders
 - Editing Multiple Orders
6. Frequently Asked Questions (FAQ)
7. Support

Overview of ShopKool

ShopKool is a SaaS application designed to simplify and enhance the management of multiple WooCommerce stores. It provides store managers with the tools they need to efficiently update product and order information without navigating the cumbersome WooCommerce dashboard. Here's a detailed overview of ShopKool's features, functionalities, and benefits:

Key Features

1. **Multi-Store Management:**
 - Connect and manage multiple WooCommerce stores from a single interface.
 - Easily switch between stores using the sidebar navigation.
2. **Bulk Product Editing:**

- Update various product details such as price, sale price, featured status, weight, and more, simultaneously across multiple products.
 - Use filters to find specific products based on categories and other attributes.
 - Save time and reduce the hassle of editing products one by one through the WooCommerce dashboard.
3. **Bulk Order Management:**
- Update order statuses for multiple orders at once.
 - Manage orders efficiently, especially in stores with high order volumes.
4. **User-Friendly Interface:**
- Clean, intuitive dashboard that enhances user experience.
 - Sidebar navigation for quick access to stores, profile settings, and other utilities.
 - Easy-to-use forms for adding new stores and updating product or order information.
5. **Secure Login Options:**
- Supports login via email/password and Google account for convenience and security.

Benefits

- **Increased Efficiency:**
 - ShopKool significantly reduces the time required to manage product and order information, allowing store managers to focus on other critical aspects of their business.
- **Enhanced Productivity:**
 - With the ability to perform bulk updates, store managers can accomplish more in less time, improving overall productivity.
- **Scalability:**
 - As businesses grow and manage more stores, ShopKool scales with them, providing a robust solution for multi-store management.
- **Ease of Use:**
 - The application's user-friendly interface ensures that even users with minimal technical expertise can manage their stores effectively.

Technical Implementation

- **Platform:** Hosted on Vercel, ensuring reliable and scalable infrastructure.
- **Integration:** Uses WooCommerce API to connect and manage store data securely.

Potential Areas for Enhancement

- **Visual Feedback:** Adding loading indicators and success messages can improve user experience by providing clear feedback during operations.
- **Customization:** Allowing users to customize which product attributes are displayed and edited can provide a more personalized experience.

- **Advanced Features:** Introducing advanced analytics, automated tasks, and enhanced inventory management features can further expand the application's capabilities.

Use Cases

1. **Small to Medium-Sized E-commerce Businesses:**
 - ShopKool is ideal for businesses that manage multiple WooCommerce stores and need an efficient way to update product and order information.
2. **High-Volume Stores:**
 - Stores with frequent price changes or high order volumes can benefit significantly from the bulk editing features, saving time and reducing errors.
3. **Agencies and Developers:**
 - Web development agencies and freelancers managing multiple client stores can streamline their workflows using ShopKool.

Conclusion

ShopKool is a comprehensive solution for WooCommerce store management, addressing critical pain points related to multi-store management and bulk updates. Its user-friendly interface, efficient bulk editing capabilities, and scalability make it an invaluable tool for e-commerce store managers and developers alike.

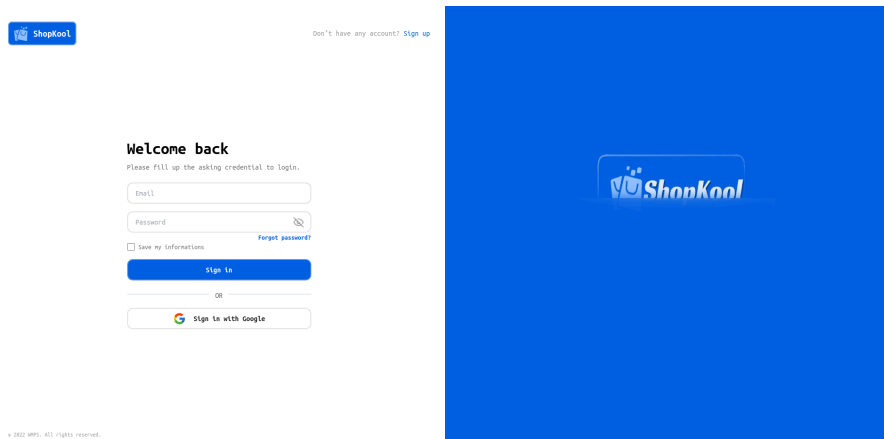
By continuously improving and expanding its features, ShopKool can maintain its position as a leading SaaS solution for WooCommerce store management, providing enhanced value to its users.

Getting Started

Logging In

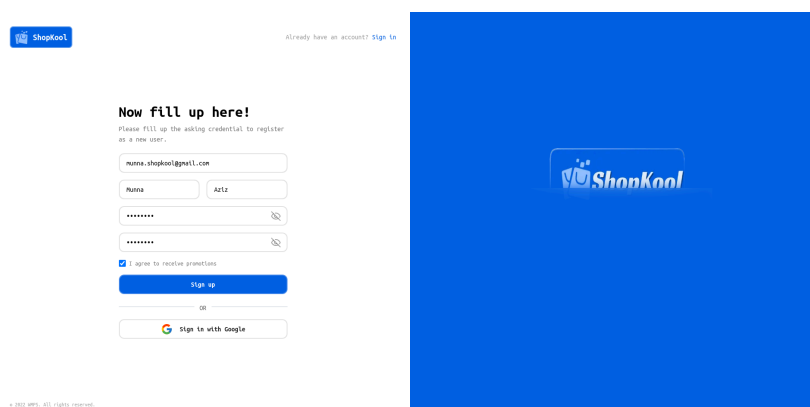
To start using ShopKool, you need to log in to the application. Follow these steps:

1. **Visit the ShopKool Login Page:** Open your web browser and go to the ShopKool login page.



2. Enter Your Credentials:

- **Email and Password:** Enter your registered email and password.
- **Google Account:** Alternatively, you can log in using your Google account by clicking the "Log in with Google" button.



3. **Access the Dashboard:** Once logged in, you will be directed to the ShopKool dashboard.

Adding a Store

To manage your WooCommerce stores, you first need to add them to ShopKool. Here's how:

1. Navigate to Add Store:

- On the dashboard, locate and click on the **"Add Store"** button.



2. Enter Store Details:

- **Shop URL:** Enter the URL of your WooCommerce store.
- **Shop Name:** Provide a name for your store.
- **Consumer Key (CK):** Enter your WooCommerce API Consumer Key.
- **Consumer Secret (CS):** Enter your WooCommerce API Consumer Secret.

3. Submit Information:

- Click the **"Submit"** button.
- Your store will now appear in the sidebar.

Managing Stores

Viewing Stores

Once you've added your stores, you can easily view and manage them:

1. Sidebar Navigation:

- All your connected stores will be listed in the sidebar.
2. **Select a Store:**
- Click on the store name to view its details.

Product Management

Viewing Products

To manage the products in your store:

1. **Select the Store:**
 - Click on the desired store from the sidebar.

SL	Image	Name & SKU Code	Regular Price	Sale Price	Stock	Manage Stock	Quantity	Featured	Total Sale	Category	Action
1		1 MILLION Parfum - Parfum de Homme - Decant - Masculin - Parfum SKU: N/A Last modified: 5-27-2024	\$ 2000	\$	In Stock	<input type="checkbox"/>		<input type="checkbox"/>	0	BALENO	
2		212 Via Rose ELIXIR - Parfum de Homme - Decant - Feminine - Eau de Parfum (L'ESSENCE) SKU: N/A Last modified: 5-27-2024	\$ 1000	\$	In Stock	<input type="checkbox"/>		<input type="checkbox"/>	1	La Vie Est Belle	
3		Amber Rouge Orientale - Parfum de Homme - Decant - Unisex - Eau de Parfum SKU: N/A Last modified: 5-27-2024	\$ 1000	\$	In Stock	<input type="checkbox"/>		<input type="checkbox"/>	0	ESSENCE AMBER	
4		Amore Official Good Girl Blush ELIXIR- Carolina Herrera - 1.5 oz (L'ESSENCE) SKU: N/A Last modified: 5-27-2024	\$ 2000	\$	In Stock	<input type="checkbox"/>		<input type="checkbox"/>	0	VERSACE	
5		Amore Official Sable - L'essence - 1.5oz SKU: N/A Last modified: 5-27-2024	\$ 1000	\$	In Stock	<input type="checkbox"/>		<input type="checkbox"/>	0	BIBI	
6		Amore Official Enriches - Pour Homme - 1.5oz SKU: N/A Last modified: 5-27-2024	\$ 1000	\$	In Stock	<input type="checkbox"/>		<input type="checkbox"/>	13	La Vie Est Belle	
7		Amore Official La Vie Est Belle - L'essence - 1.5oz SKU: N/A Last modified: 5-27-2024	\$ 1000	\$	In Stock	<input type="checkbox"/>		<input type="checkbox"/>	0	BIBI	

2. **Navigate to Products Tab:**
 - Click on the **"Products"** tab to view all products in the selected store.

Editing Multiple Products

ShopKool allows you to edit multiple products simultaneously:

























1. **Select Products:**
 - Use checkboxes to select the products you want to edit.
2. **Edit Product Information:**
 - Click the **"Edit"** button.
 - You can update various product details such as price, sale price, featured status, weight, etc.
3. **Save Changes:**
 - After making the necessary changes, click **"Save"** to apply the updates.

Order Management

Viewing Orders

To manage the orders in your store:

1. **Select the Store:**
 - Click on the desired store from the sidebar.
2. **Navigate to Orders Tab:**
 - Click on the **"Orders"** tab to view all orders in the selected store.

SL	Order number	Total items	Total amount	Discount	Date	Billing Name	Billing Address	Shipping Name	Shipping Address	Payment Method	Status	Action
1	328 rakan juel	2	\$ 288.00	\$ 8.00	2024-07-14		g juen 32-89 30		g juen 32-89 30	Cash on delivery	Pending	 
2	325 rakan juel	1	\$ 158.00	\$ 8.00	2024-07-14		g juen 32-89 30		g juen 32-89 30	Cash on delivery	Any Pending Processing On-hold completed	 
3	324 rakan juel	1	\$ 158.00	\$ 8.00	2024-07-11		g juen 32-89 30		g juen 32-89 30	Cash on delivery	Completed	 
4	323 rakan juel	2	\$ 388.00	\$ 8.00	2024-07-11		g juen 32-89 30		g juen 32-89 30	Cash on delivery	Refunded Failed Trash	 
5	322 rakan juel	1	\$ 158.00	\$ 8.00	2024-07-11		2d3 we're hun		2d3 we're hun	Cash on delivery	Processing	 
6	354 rakan 65	1	\$ 68888.8	\$ 8.00	2024-07-01		Stratford Flur		Stratford Flur	Cash on delivery	On-hold	 
7	313 rakan 65	1	\$ 1788.00	\$ 8.00	2024-07-01		Stratford Flur		Stratford Flur	Cash on delivery	On-hold	 
8	312 rakan 100	1	\$ 1788.00	\$ 8.00	2024-07-01		yefrly get-hip		yefrly get-hip	Cash on delivery	Pending	 
9	311 rakan 100	2	\$ 3888.00	\$ 8.00	2024-06-27		yefrly get-hip		yefrly get-hip	Cash on delivery	Completed	 
10	271 rakan dev	1	\$ 17888.8	\$ 8.00	2024-06-03		479 shiku 56-8		479 shiku 56-8	Cash on delivery	Refunded	 
11	270 rakan dev	1	\$ 1788.00	\$ 8.00	2024-06-03		479 shiku 56-8		479 shiku 56-8	Cash on delivery	Processing	 
12	268 rakan dev	1	\$ 13888.8	\$ 8.00	2024-06-02		479 shiku 56-8		479 shiku 56-8	Cash on delivery	Pending	 

Editing Multiple Orders

ShopKool allows you to edit multiple orders simultaneously:

1. **Select Orders:**
 - Use checkboxes to select the orders you want to edit.
2. **Edit Order Information:**
 - Click the **"Edit"** button.

- You can update various order details such as order status.
- 3. **Save Changes:**
 - After making the necessary changes, click "**Save**" to apply the updates.

Frequently Asked Questions (FAQ)

How do I find my WooCommerce API keys?

To find your WooCommerce API keys, follow these steps:

1. Go to your WooCommerce store's WordPress dashboard.
2. Navigate to **WooCommerce > Settings > Advanced > REST API**.
3. Click "**Add Key**" and generate your Consumer Key and Consumer Secret.

Can I manage multiple stores simultaneously?

Yes, ShopKool is designed to handle multiple WooCommerce stores. You can easily switch between stores from the sidebar.

What product information can I edit?

You can edit various product details including price, sale price, featured status, weight, and more.

Can I change the order status for multiple orders at once?

Yes, you can select multiple orders and change their status simultaneously.

Support

If you encounter any issues or have any questions, our support team is here to help. You can reach out to us via:

- **Email:** support@retailflow.com
- **Live Chat:** Available on our website during business hours
- **Help Center:** Visit our Help Center for detailed guides and tutorials

Thank you for choosing ShopKool! We are committed to making your WooCommerce store management experience as seamless as possible.