



Pizza Sales Report

Jan 15 - Dec 15

Pizza_category

All

01-01-2015

31-12-2015

Home

Best/Worst

818K

Total_Revenue

16.82

Average_Order_val

49574

Total Pizza

48620

Total_Pizza_Sold

1.02

Avg Pizzas per Order

BUSIEST DAYS & TIMES

DAYS

Orders are highest on Weekends , Friday/Saturday evenings

MONTHLY

There are maximum orders from month of July and January

SALES PERFORMANCE

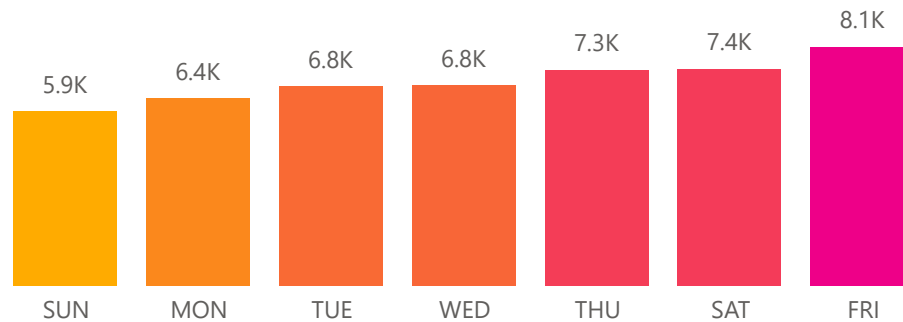
CATEGORY

Classic Category contributes to maximum sales & total orders

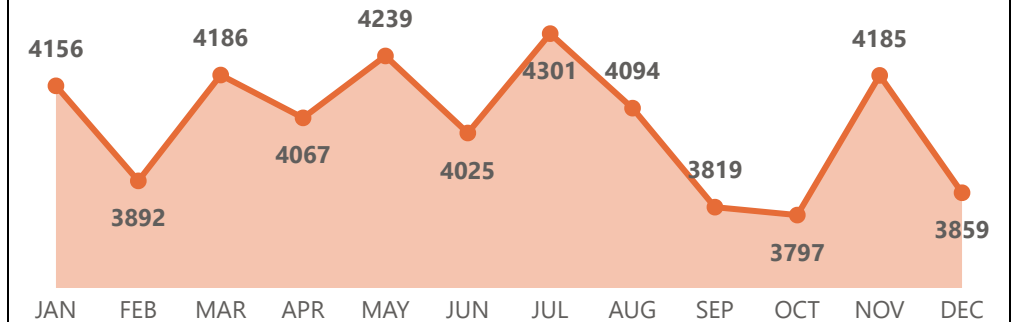
SIZE

Large size pizza contributes to maximum sales

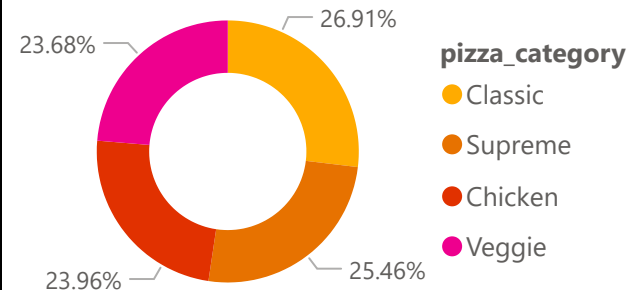
Daily Trend For Total Orders



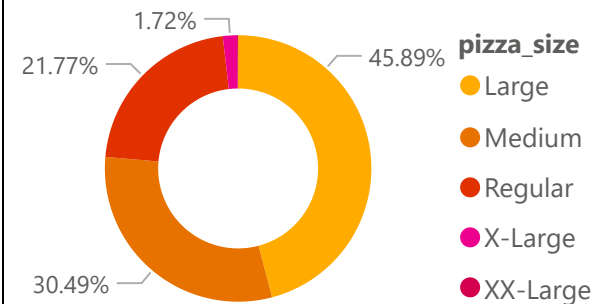
Monthly Trend For Total Orders



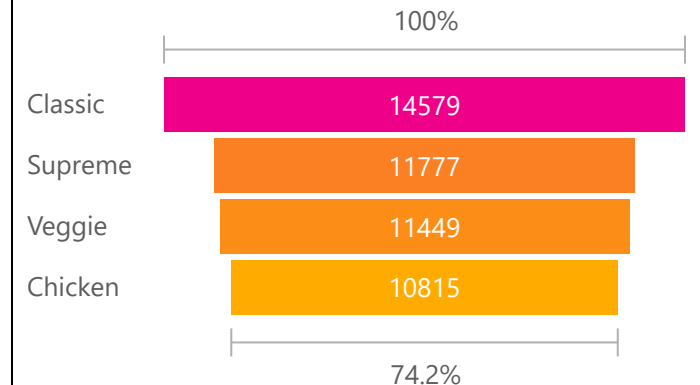
% of Sales by pizza_category



% of Sales by pizza size



Total_Pizza_Sold by pizza_category



[Home](#)

[Best/Worst](#)

BEST SELLERS

REVENUE

The Thai Chicken Pizza contributes to maximum Revenue

QUANTITY

The Classic Deluxe pizza contributes to maximum Total Quantities

TOTAL ORDERS

The Classic Deluxe pizza contributes to maximum Total Orders


SALES PERFORMANCE

CATEGORY

Classic Category contributes to maximum sales & total orders

SIZE

Large size pizza contributes to maximum sales



Pizza Sales Report

Jan 15 - Dec 15

Pizza_category

All

01-01-2015

31-12-2015

818K

Total_Revenue

16.82

Average_Order_val

49574

Total Pizza

48620

Total_Pizza_Sold

1.02

Avg Pizzas per Order

