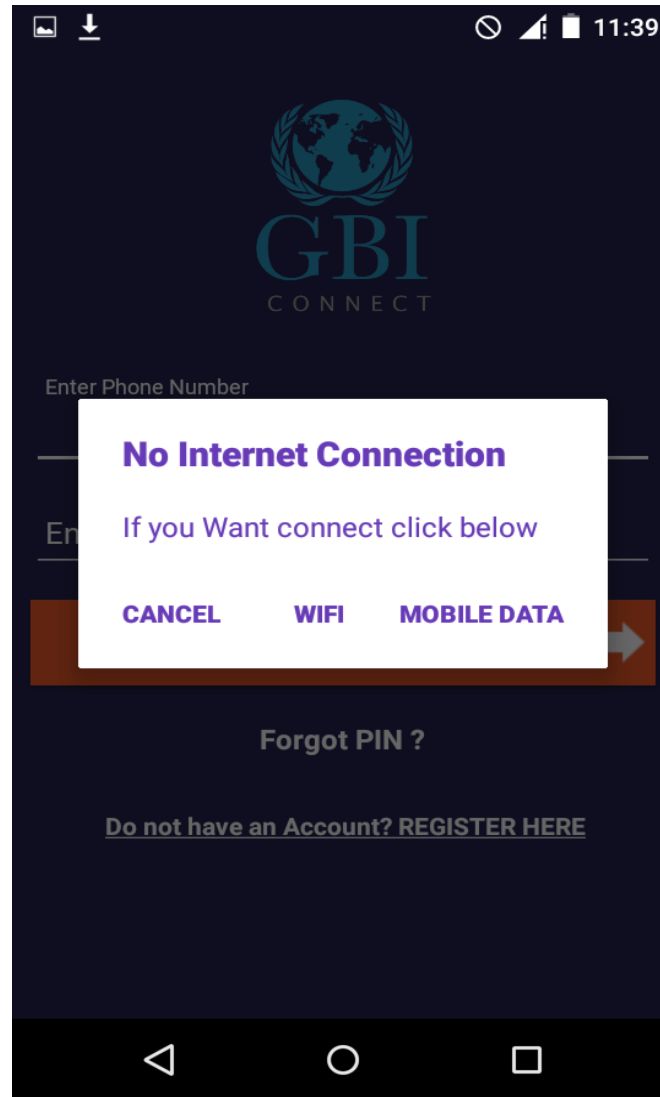



1 .This Is Splash Screen Of Application



2 .Login Screen If network is Not Connected will be Show AlertDailog with Settings



### 3. Login Screen



The image shows a mobile application login screen for 'GBI CONNECT'. The background is a dark blue color. At the top, there is a status bar with various icons and the time '15:40'. Below the status bar, the GBI CONNECT logo is centered, featuring a globe icon above the text 'GBI' and 'CONNECT' below it. The main content area contains two input fields: 'Enter Phone Number' and 'Enter Pin Number', both with white text and a vertical cursor line. Below these fields is a large orange button with the text 'SIGN IN' and a white right-pointing arrow. Underneath the button, the text 'Forgot PIN ?' is displayed. At the bottom of the screen, there is a link that reads 'Do not have an Account? REGISTER HERE' in white text. The bottom of the screen also features a black navigation bar with three white icons: a triangle, a circle, and a square.

Enter Phone Number

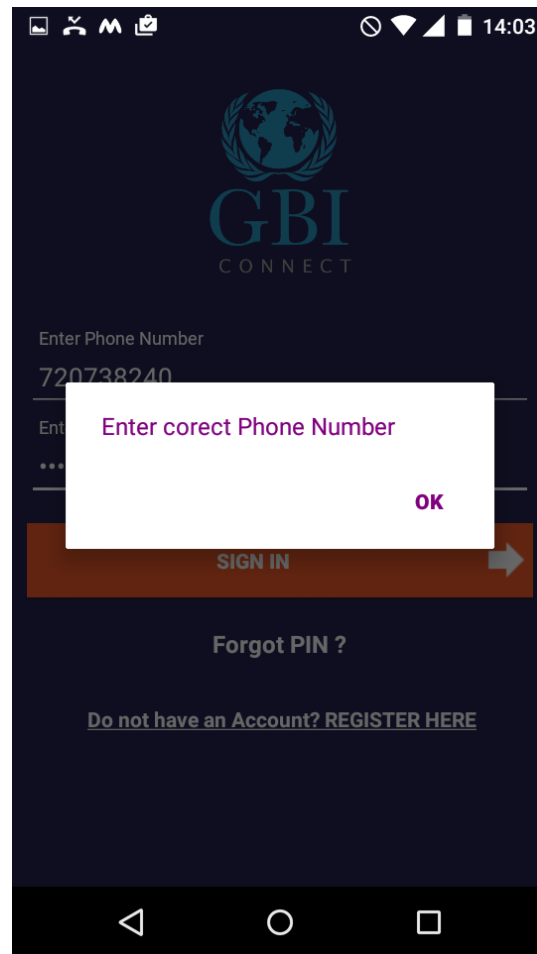
Enter Pin Number

**SIGN IN** ➔

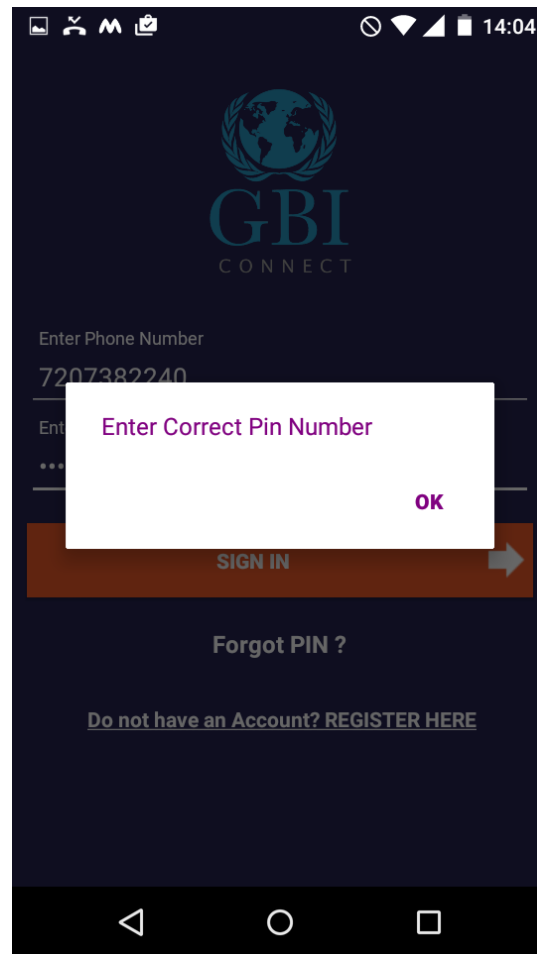
**Forgot PIN ?**

Do not have an Account? REGISTER HERE

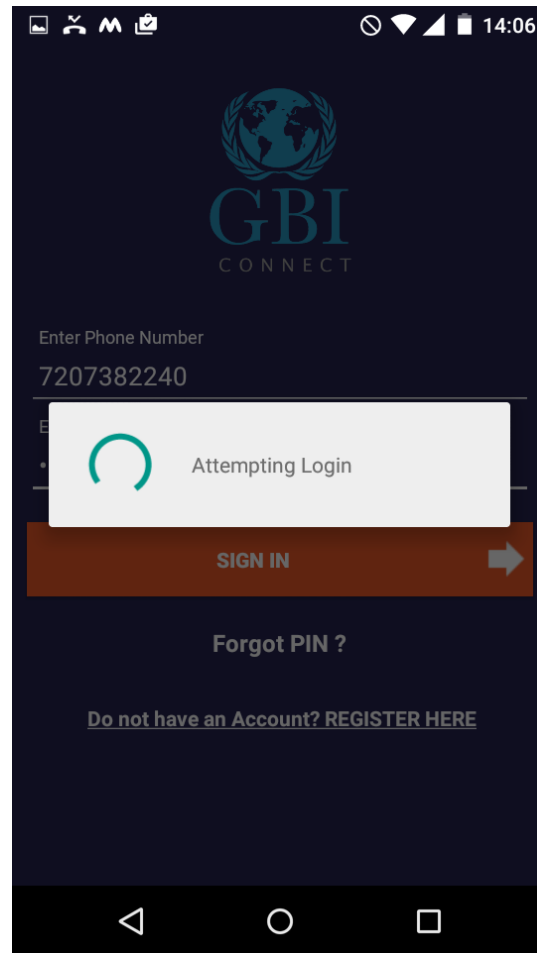
### 3.A If Enter Wrong Number Will be Show AlertDialog



3.B If Enter Wrong pin will show AlertDialog.



### 3.C After Enter credentials have Attempting Login

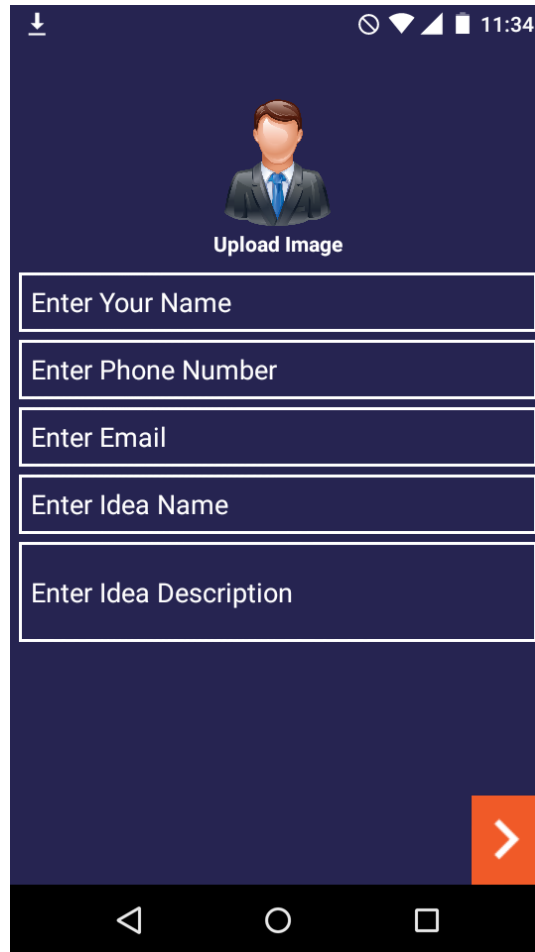


#### 4. Forgot Pin Screen.

Enter Phone Number

GET PIN

## 5. Registration Personal Information Screen



A mobile application registration screen with a dark blue background. At the top, there is a status bar with icons for download, signal, Wi-Fi, battery, and the time 11:34. Below the status bar is a placeholder for a profile picture, represented by a generic person icon in a suit, with the text "Upload Image" underneath. The main form consists of five stacked input fields with white borders and placeholder text: "Enter Your Name", "Enter Phone Number", "Enter Email", "Enter Idea Name", and "Enter Idea Description". At the bottom right of the form area is an orange button with a white right-pointing chevron. The bottom of the screen features a black Android navigation bar with white icons for back, home, and recent apps.

↓

11:34

Upload Image

Enter Your Name

Enter Phone Number

Enter Email

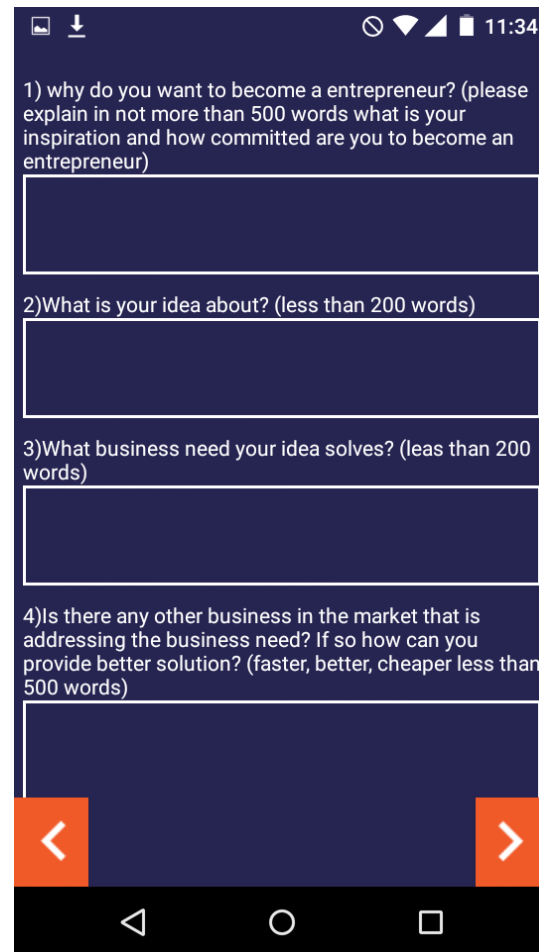
Enter Idea Name

Enter Idea Description

>



## 5.A Questionnaire First Screen

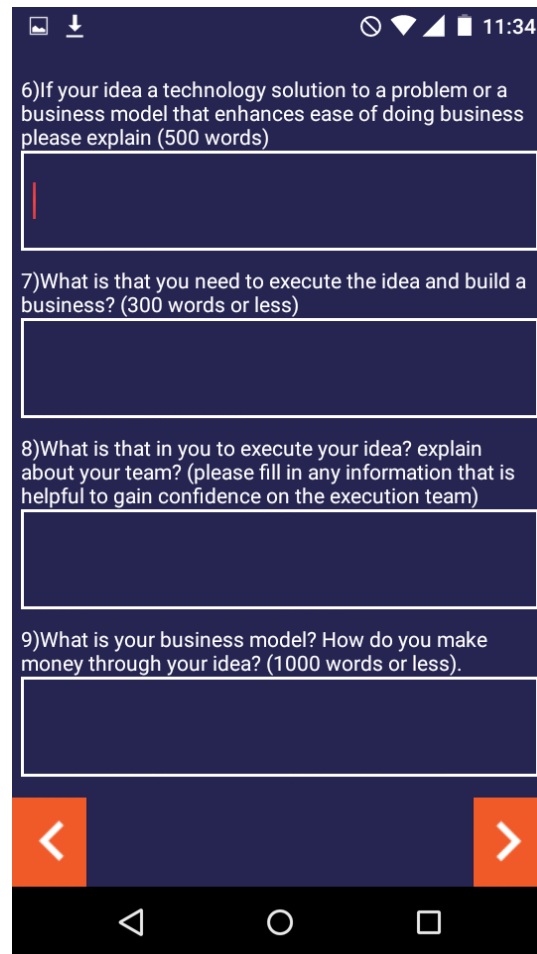


The image shows a mobile application interface for a questionnaire. The background is a dark blue color. At the top, there is a status bar with icons for a camera, a download arrow, a lock, Wi-Fi, cellular signal, and battery level, along with the time 11:34. The questionnaire consists of four questions, each followed by a large white text input area:

- 1) why do you want to become a entrepreneur? (please explain in not more than 500 words what is your inspiration and how committed are you to become an entrepreneur)
- 2)What is your idea about? (less than 200 words)
- 3)What business need your idea solves? (leas than 200 words)
- 4)Is there any other business in the market that is addressing the business need? If so how can you provide better solution? (faster, better, cheaper less than 500 words)

At the bottom of the screen, there are two orange buttons with white arrows: a left-pointing arrow on the left and a right-pointing arrow on the right. Below these buttons is a black navigation bar with three white icons: a back arrow, a circle, and a square.

## 5.B Questionnaire Second Screen



The screenshot shows a mobile application interface for a questionnaire. The background is a dark blue color. At the top, there is a status bar with icons for a camera, a download arrow, a circle with a slash, Wi-Fi, cellular signal, and battery level, along with the time 11:34. The questions are listed in white text. Each question is followed by a large, empty white rectangular box for the user to provide an answer. At the bottom of the screen, there is a navigation bar with two orange buttons containing white left and right arrow symbols. Below this is a black bar with the standard Android navigation icons: a triangle, a circle, and a square.

6) If your idea a technology solution to a problem or a business model that enhances ease of doing business please explain (500 words)

7) What is that you need to execute the idea and build a business? (300 words or less)

8) What is that in you to execute your idea? explain about your team? (please fill in any information that is helpful to gain confidence on the execution team)

9) What is your business model? How do you make money through your idea? (1000 words or less).

## 5.C Questionnaire Third Screen

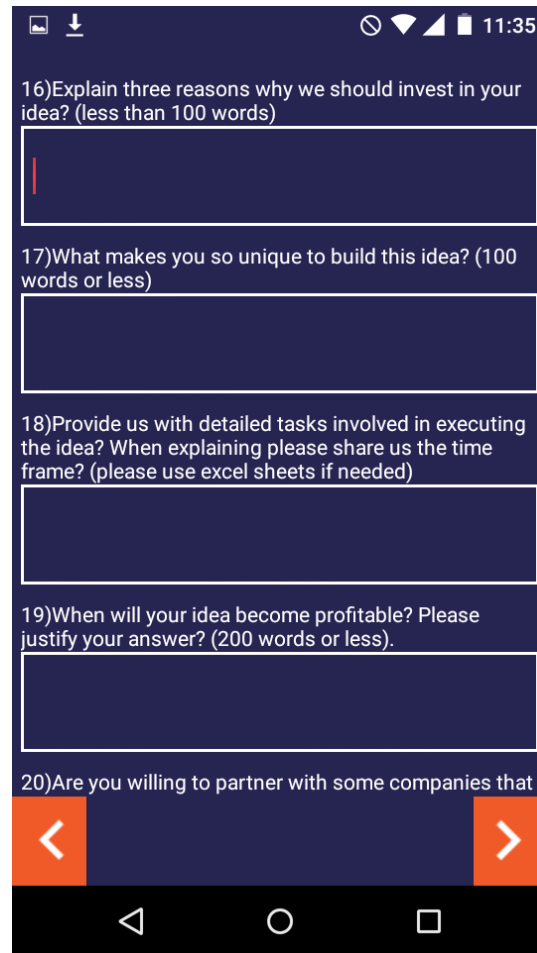
11)If you get funded how much equity are you willing to provide to the investor? What is the first phase of funding require to take idea to life? (less than 200 words).

12)let us imagine you built your product how do you plan to sell it to the customer? (250 words or less).

13)Define your customer? Tell us why he would be willing to buy your product or subscribe to your service? (1000 words or less)

14)Have you done market research on your idea? If so please explain the conclusions? (500 words or less)

## 5.D Questionnaire Fourth Screen



The screenshot shows a mobile application interface for a questionnaire. At the top, there is a status bar with icons for a camera, download, and connectivity, along with the time 11:35. The main content area contains four questions, each followed by a text input field. The questions are numbered 16 through 20. At the bottom, there are two orange buttons with white arrows pointing left and right, and a central black bar with three white navigation icons (back, home, recent apps).

16) Explain three reasons why we should invest in your idea? (less than 100 words)

17) What makes you so unique to build this idea? (100 words or less)

18) Provide us with detailed tasks involved in executing the idea? When explaining please share us the time frame? (please use excel sheets if needed)

19) When will your idea become profitable? Please justify your answer? (200 words or less).

20) Are you willing to partner with some companies that

## 5.E Questionnaire Fifth Screen

The screenshot shows a mobile application interface for a questionnaire. At the top, there is a status bar with icons for a camera, download, and network status, along with the time 11:35. The background is a dark blue color. The questions are listed in white text, each followed by a white rectangular text input field. At the bottom, there is a navigation bar with a white back arrow on the left and a red 'SUBMIT' button in the center. Below the navigation bar is a black bar with white Android navigation icons (back, home, recent apps).

21) State one reason why we should consider your idea for investment? (250 words or less).

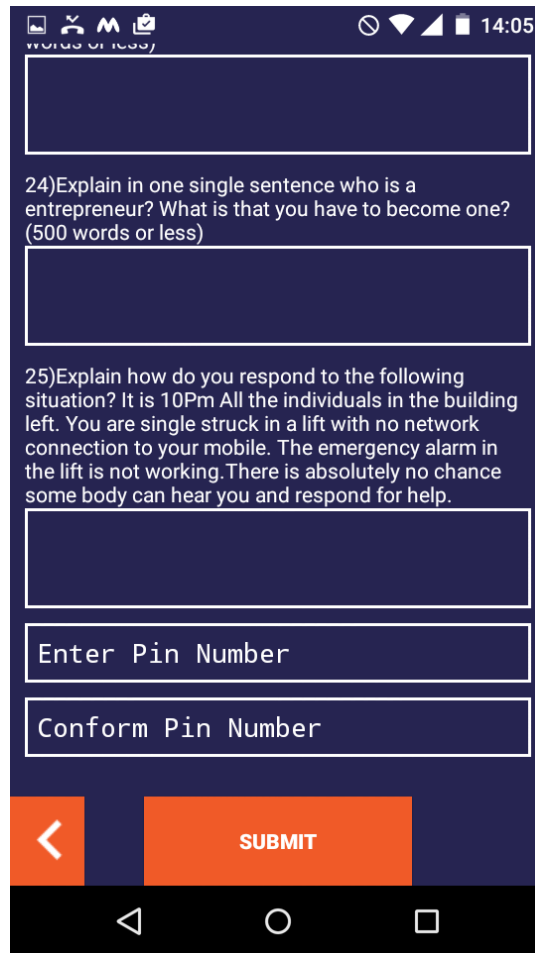
22) Explain us the industry sector your idea is getting into along with details of why your idea will succeed in the industry? (500 words or less).

23) If we reject the idea what are your next steps? (500 words or less)

24) Explain in one single sentence who is a entrepreneur? What is that you have to become one? (500 words or less)

< SUBMIT

## 5.F Pin And Confirm Pin Functionality In Questionnaire Fifth Screen



words or less

24) Explain in one single sentence who is a entrepreneur? What is that you have to become one? (500 words or less)

25) Explain how do you respond to the following situation? It is 10Pm All the individuals in the building left. You are single struck in a lift with no network connection to your mobile. The emergency alarm in the lift is not working. There is absolutely no chance some body can hear you and respond for help.

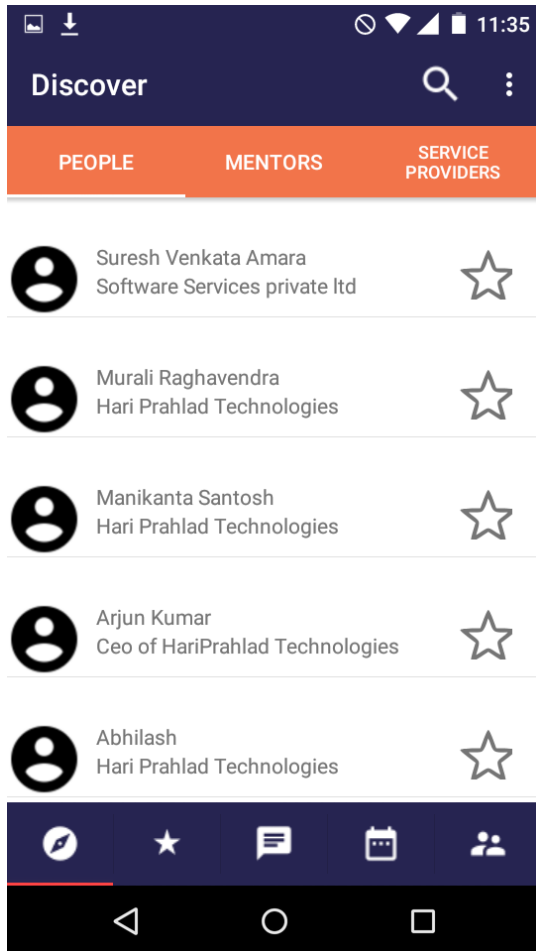
Enter Pin Number

Conform Pin Number

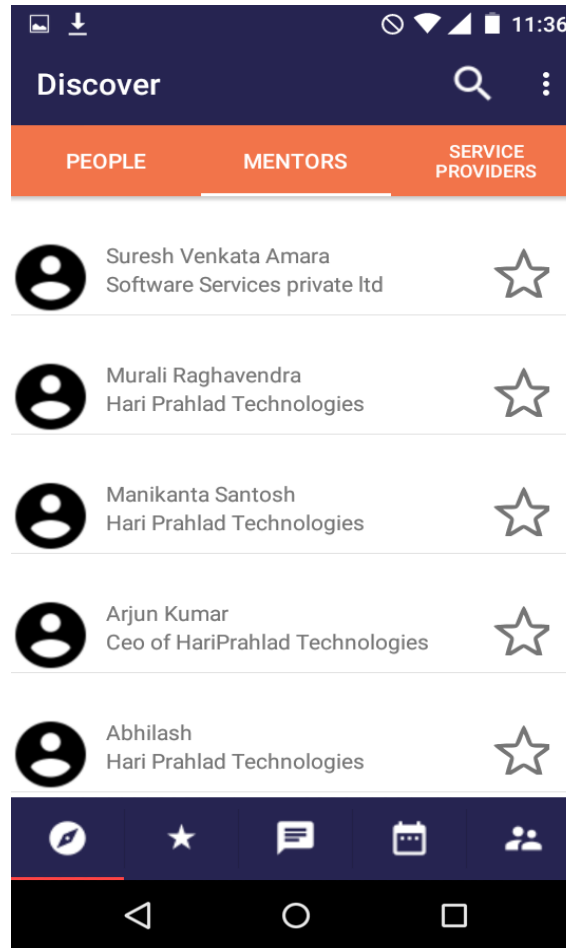
< SUBMIT

## 6.A Home screen with Discovery Tab

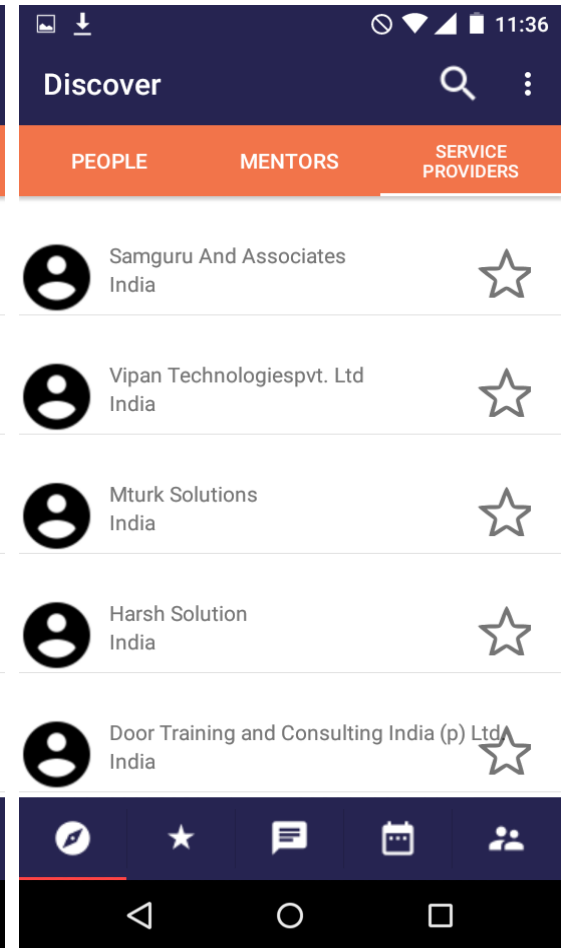
In Discovery Peoples Fragment



In Discovery Mentors Fragment

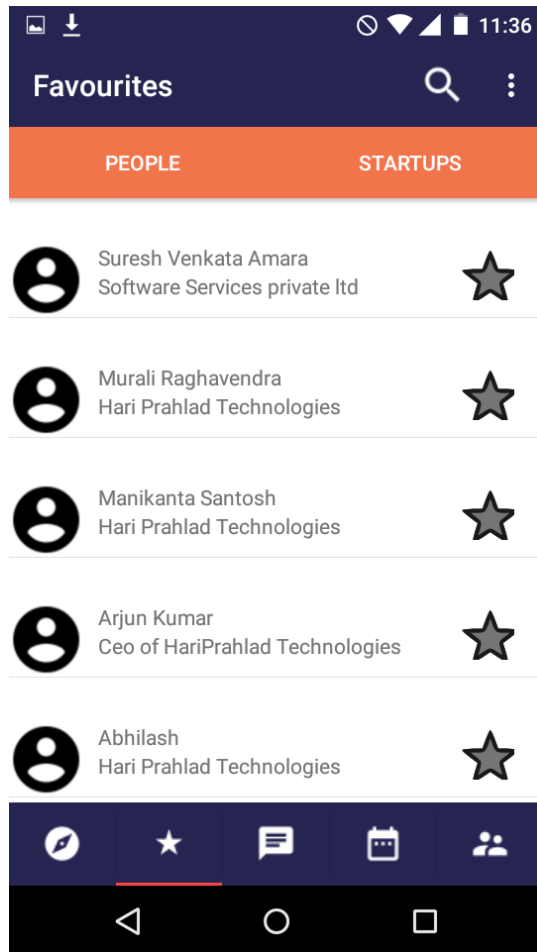


In Discovery Service Providers Fragment

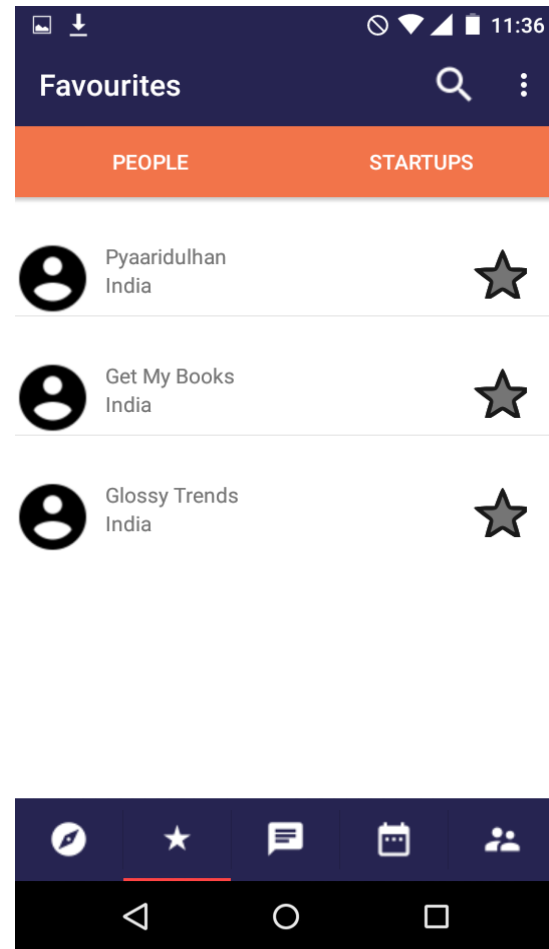


## 6.B Home screen with Favorites Tab

Favorites With Peoples Fragment



Favorites With Startups Fragment

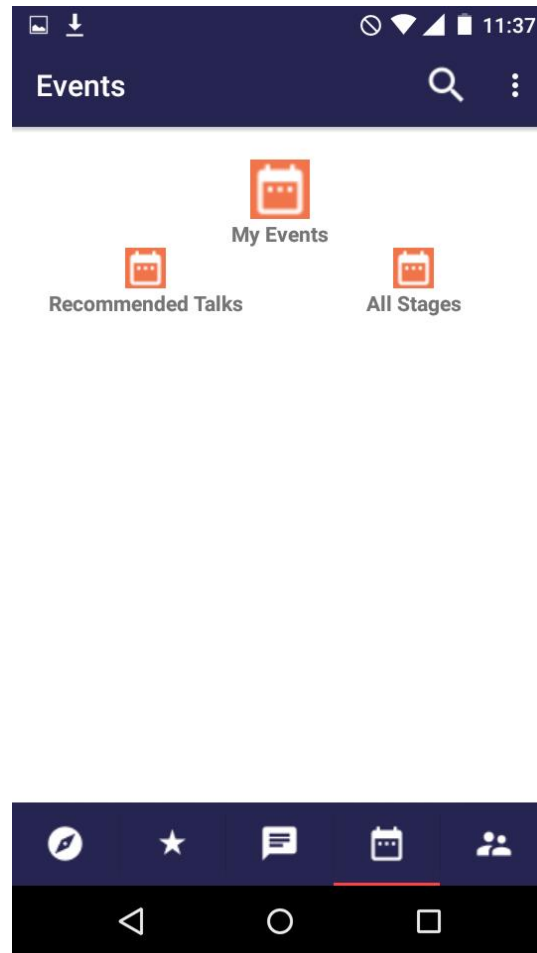




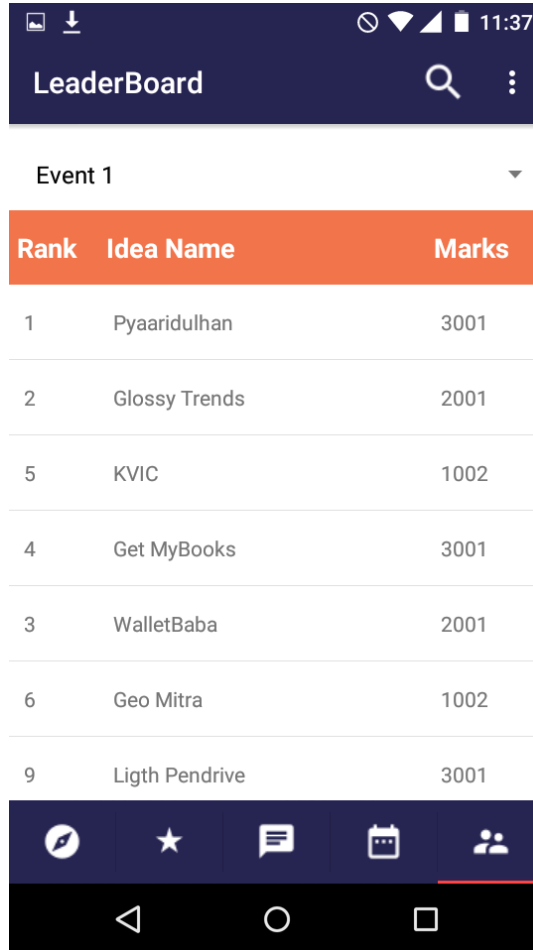
## 6.C Home screen with Chat Tab



## 6.D Home screen with Shedule Tab



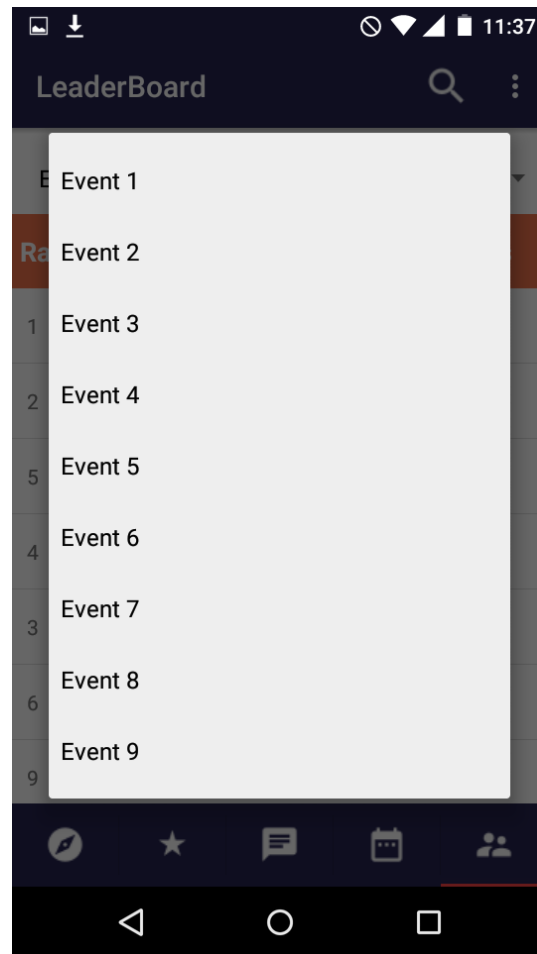
## 6.E Home screen with Leader Board Tab



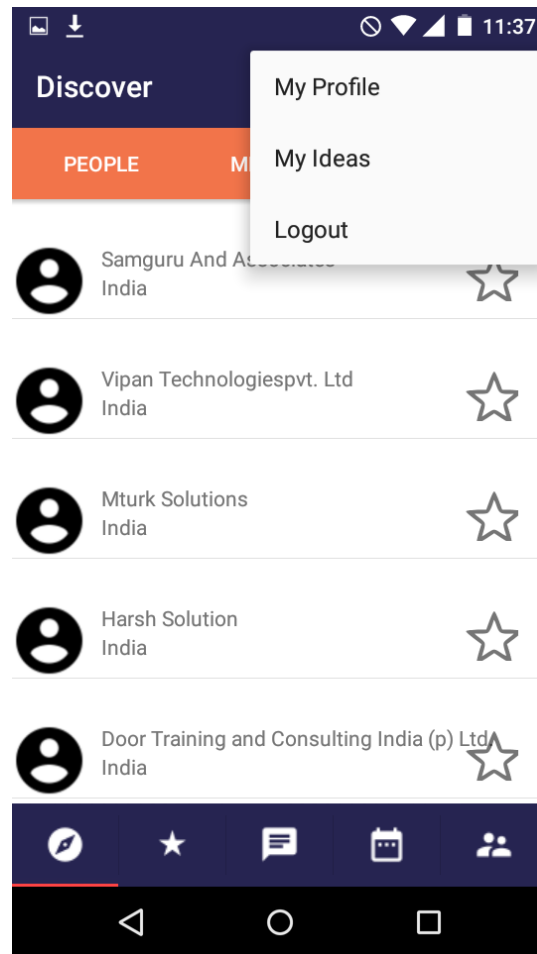
Rank	Idea Name	Marks
1	Pyaaridulhan	3001
2	Glossy Trends	2001
5	KVIC	1002
4	Get MyBooks	3001
3	WalletBaba	2001
6	Geo Mitra	1002
9	Ligth Pendrive	3001

## 6.E.1 Home screen with Leader Board Tab

If We Click On Spinner Will be Show No.of Events.

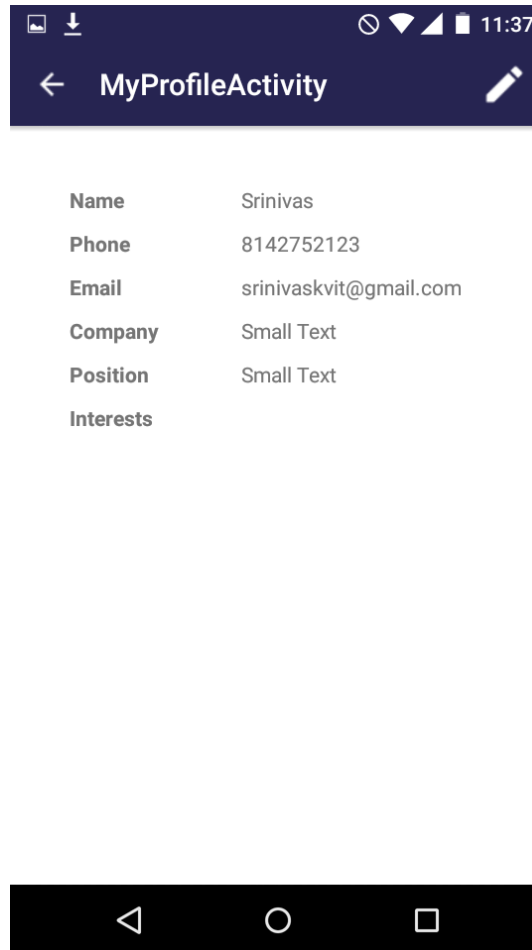


## 7. When We Click On Options Menu Showing No.of Options



## 7.A This is A My Profile Activity Screen

If We Want Upload Profile Click On ActionBar then showing upload Profile Screen.



<b>Name</b>	Srinivas
<b>Phone</b>	8142752123
<b>Email</b>	srinivaskvit@gmail.com
<b>Company</b>	Small Text
<b>Position</b>	Small Text
<b>Interests</b>	

## 7.A.1 Upload Profile Screen

MyProfileActivity

Enter New Name

Enter New Number

Enter New Email

Company Name

Position

Interests

☐ Advertising ☐ BigData ☐ Design ☐ VR

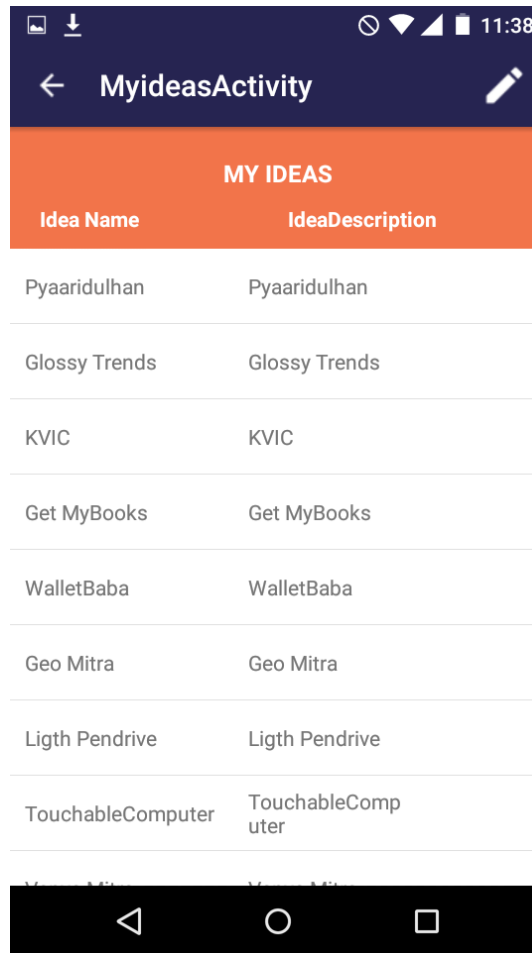
☐ Gaming ☐ Hardware ☐ Entrepreneurship

☐ Marketing ☐ UI ☐ UX ☐ Open Source

SUBMIT

## 7.B My Ideas Screen

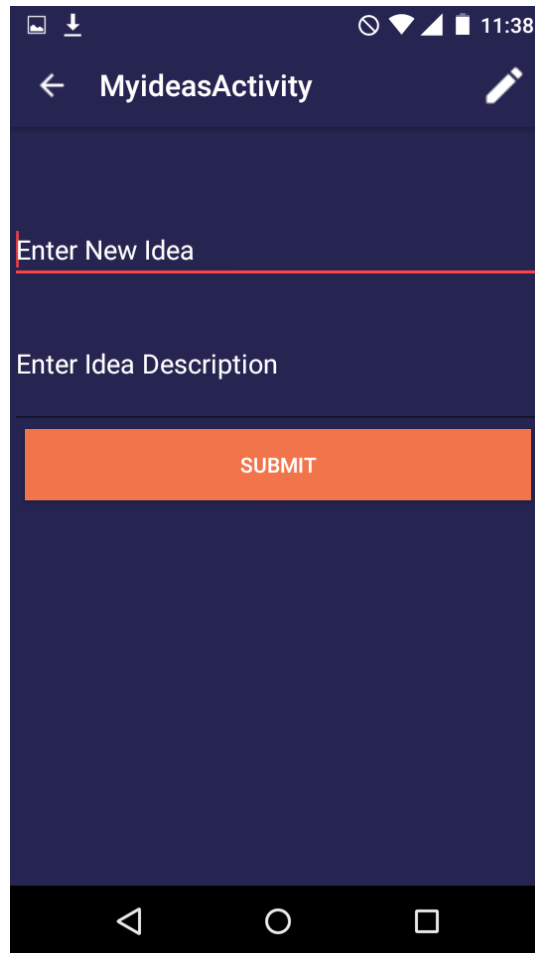
If We Want Add new Idea Click On Actionbar then showing New Idea Screen.



MY IDEAS	
Idea Name	IdeaDescription
Pyaaridulhan	Pyaaridulhan
Glossy Trends	Glossy Trends
KVIC	KVIC
Get MyBooks	Get MyBooks
WalletBaba	WalletBaba
Geo Mitra	Geo Mitra
Ligth Pendrive	Ligth Pendrive
TouchableComputer	TouchableComputer



## 7.B.1 Add New Idea Screen



The screenshot shows a mobile application interface for adding a new idea. The screen has a dark blue background. At the top, there is a status bar with icons for signal, Wi-Fi, and battery, and the time 11:38. Below the status bar is a header bar with a back arrow, the text "MyideasActivity", and a pencil icon. The main content area contains two text input fields. The first field is labeled "Enter New Idea" and has a red underline. The second field is labeled "Enter Idea Description". Below these fields is a large orange button with the text "SUBMIT". At the bottom of the screen is a black navigation bar with three white icons: a triangle, a circle, and a square.

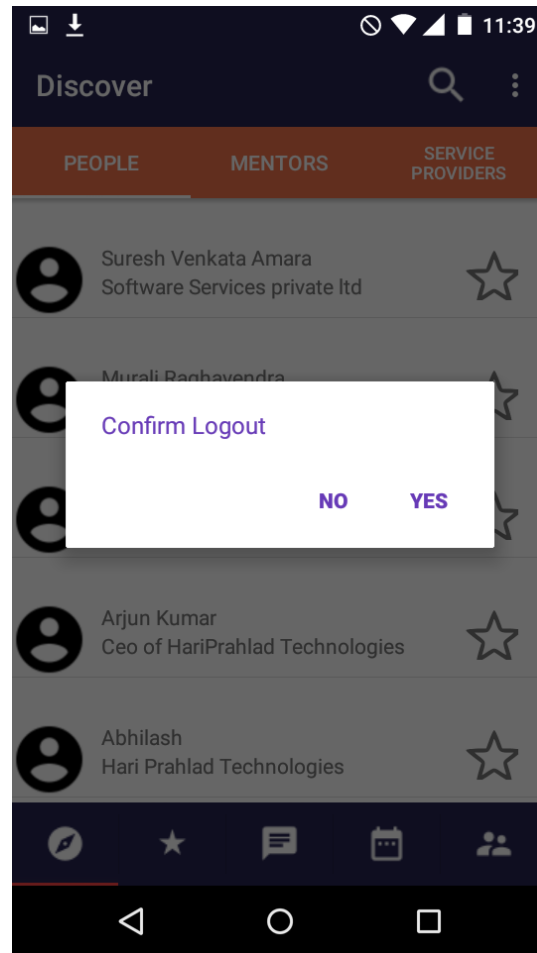
MyideasActivity

Enter New Idea

Enter Idea Description

SUBMIT

8 If Click On Logout its Asking Confirmation With Alertdialog.



8 If Click Back button in Login Screen its Asking Confirmation With Alertdialog.

