



Formação Power Bi Analyst

Desafio de projeto DIO

Sales Report

Selecione a data

01/09/2013

01/12/2014



118,73 Mi

Total de Vendas

1,13 Mi

Unidades Vendidas

9,21 Mi

Soma de Discounts

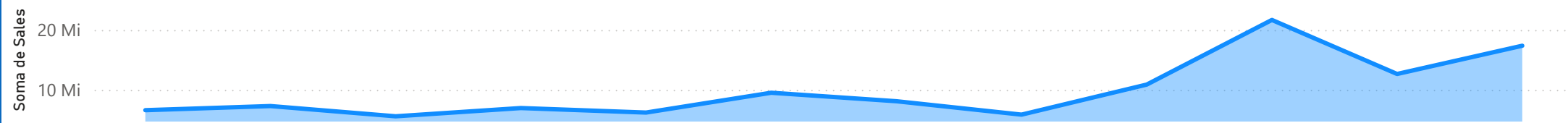
9,21 Mi

Soma de Discounts

101,83 Mi

Soma de COGS

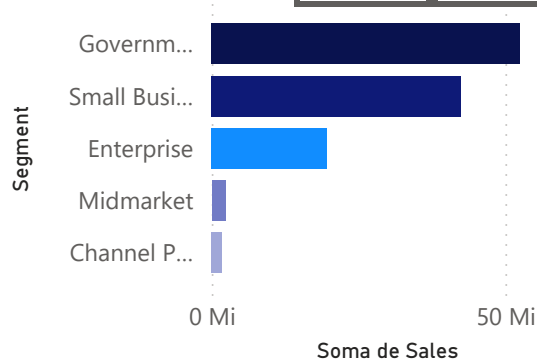
Soma de Sales por Mês



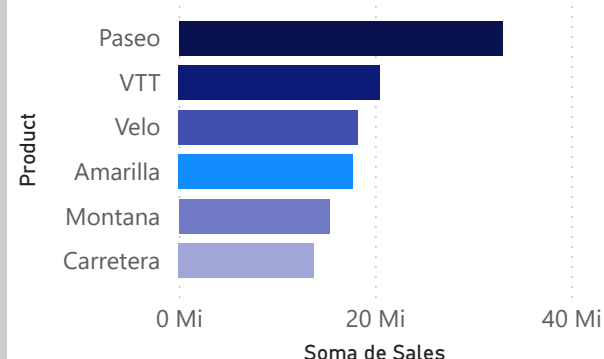
Sales x Segment

bar chart

pie chart



Sales x Product



Sales x country

tree map

Map chart





Formação Power Bi Analyst

Desafio de projeto DIO

Report de Lucro Detalhado

2013

2014

Country



Soma de Profit
16.893.702,26

Canada
3.529.228,89

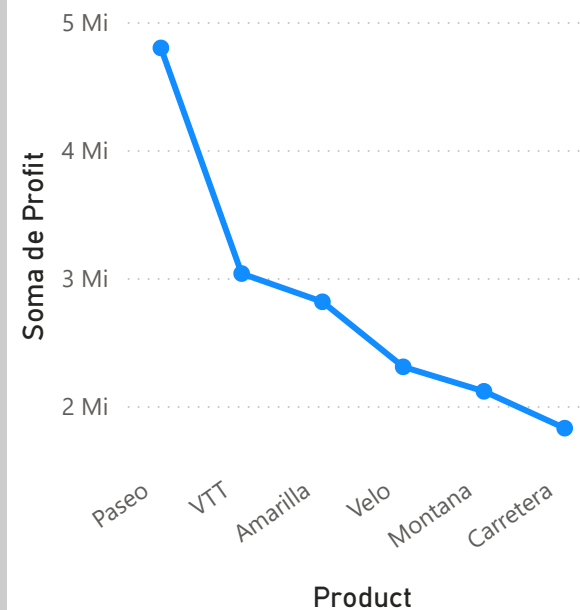
France
3.781.020,78

Germany
3.680.388,82


Mexico
2.907.523,11

United States of Ameri...
2.995.540,66

Soma de Profit por Product



Soma de Profit por Segment



Soma de Profit por Trimestre

