

HR Dashboard

Department

All

Position

All

Active Status

All

State

All

Gender

All

311

Head Count

104

Attrition

33.44%

Attrition %

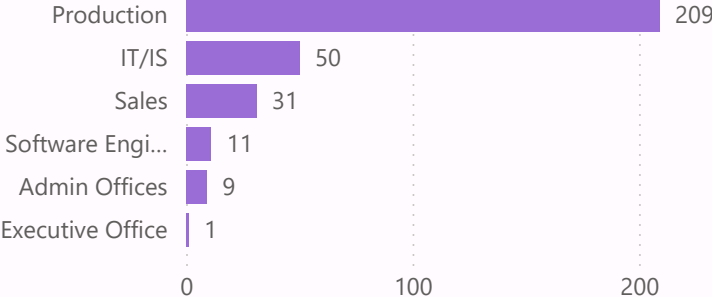
69.02K

Avg Salary

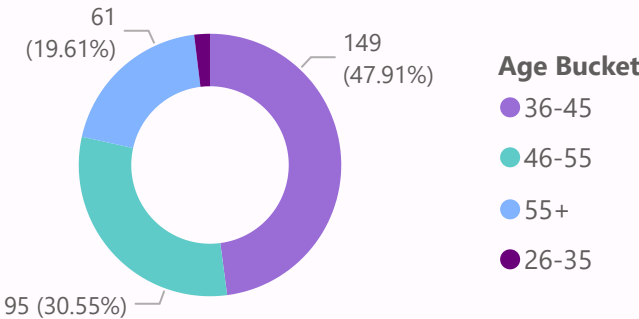
47.41

Avg Age

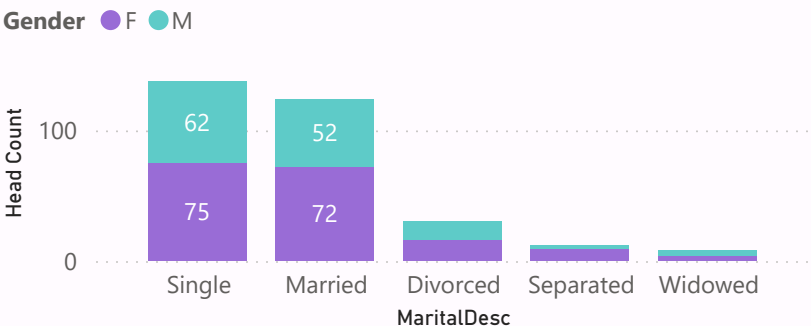
Head Count by Department



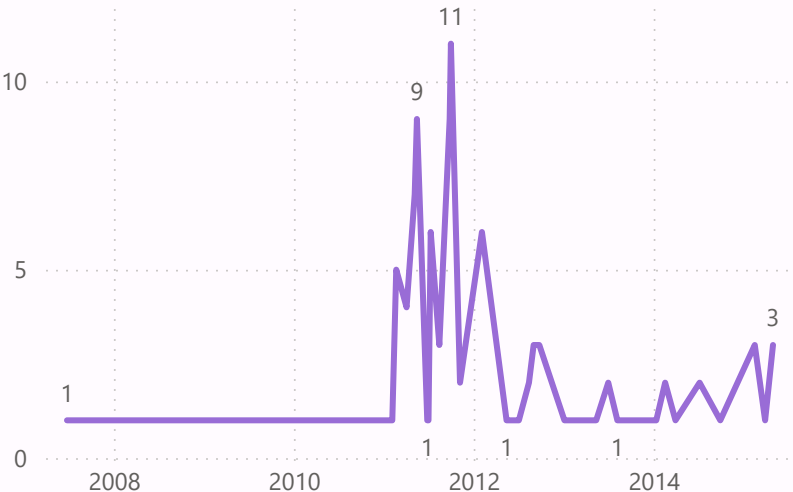
Head Count by Age Group



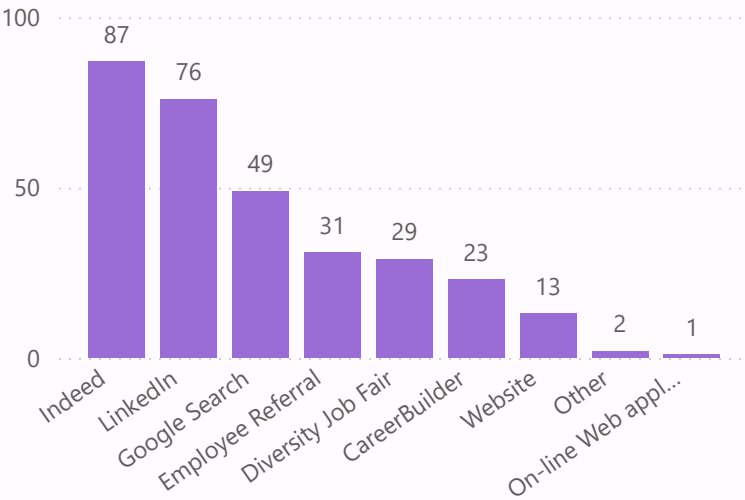
Head Count by MaritalStatus and Gender



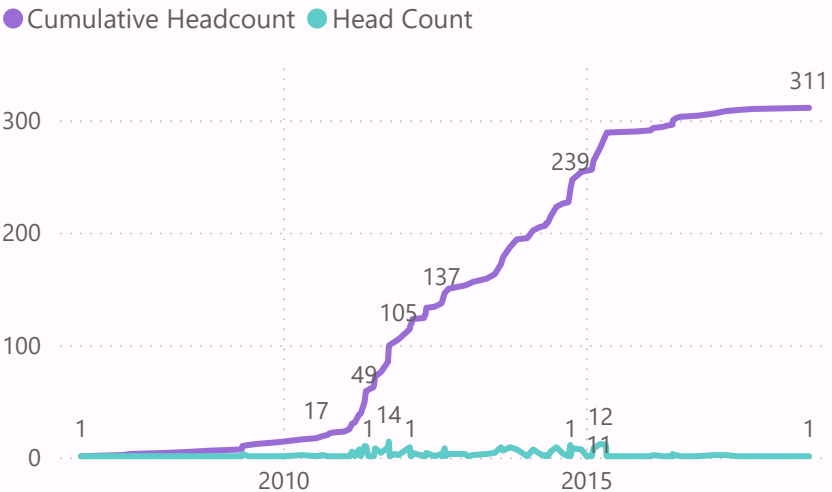
Yearly Attrition



Head Count by RecruitmentSource



Yearly HeadCount





HR Dashboard - Detailed View

311

Head Count

EmpID	Employee_Name	EmploymentStatus	EmpSatisfaction	EmpStatusID	Gender	State	Zip	Salary
10001	Candie, Calvin	Active	3	1	M	MA	2169	\$72,640
10002	Anderson, Linda	Active	5	1	F	MA	1844	\$57,568
10003	Billis, Helen	Active	3	1	F	MA	2031	\$62,910
10006	Driver, Elle	Active	5	1	F	CA	90007	\$74,241
10007	Harrison, Kara	Active	4	1	F	MA	1886	\$62,065
10008	Lindsay, Leonara	Active	4	1	F	CT	6070	\$51,777
10009	Jeannite, Tayana	Active	4	1	F	MA	1821	\$60,724
10010	Zamora, Jennifer	Active	5	1	F	MA	2067	\$2,20,450
10011	Rivera, Haley	Active	5	1	F	MA	2171	\$46,738
10012	Barbossa, Hector	Active	4	1	M	TX	78230	\$92,328
10013	Torrence, Jack	Active	3	1	M	ND	58782	\$64,397
10015	Foss, Jason	Active	5	1	M	MA	1460	\$1,78,000
10016	Petrowsky, Thelma	Active	5	1	F	MA	1886	\$93,554
10017	Liebig, Ketsia	Active	3	1	F	MA	2110	\$77,915
10018	Girifalco, Evelyn	Active	4	1	F	MA	2451	\$57,815
10019	Corleone, Vito	Active	5	1	M	MA	2030	\$1,70,500
10020	Robinson, Elias	Active	5	1	M	MA	1730	\$63,353
10021	Osturnka, Adeel	Active	3	1	M	MA	2478	\$47,414
10023	Beak, Kimberly	Active	3	2	F	MA	2145	\$70,131
Total								\$2,14,65,433