

INDEX	
JAN-2018 BBA WEEKDAY	
ENROLLMENT STATISTICS	
SNO	PARTICULAR
1	NATIONALITY WISE
2	LOCAL & INTERNATIONAL WISE
3	LOCATION WISE
4	GENDER WISE
5	TIMING WISE
6	PROGRAM WISE
7	MEDIA WISE
8	DISCOUNTS AVAILED
9	YEAR OF COMPLETION OF HIGH SCHOOL
10	SCHOOL WISE
11	TOC WISE
12	WORK & WORK LOCATION WISE

ENROLLMENT STATISTICS OF JAN-2018 BATCH

NATIONALITY WISE

From Date : 10/04/2018

Print Date : 10/04/2018 10:00:23 pm

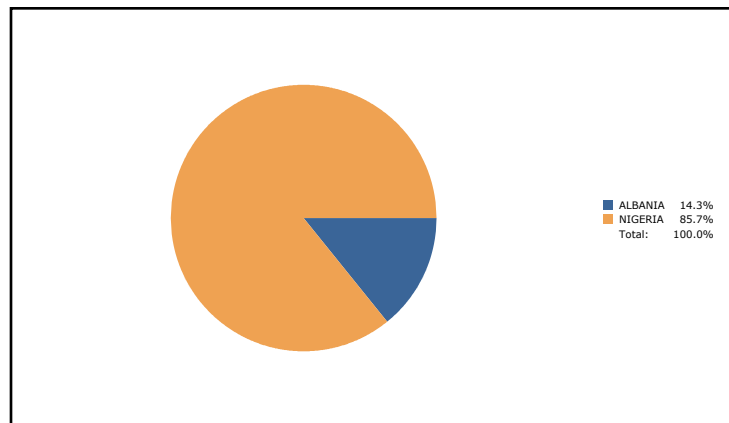
Excel Sheet:1

UNDER GRADUATE

NATIONALITY WISE			
Nationality	No.Of Students	IN %	Today's Enrollment
ALBANIA	1	14.29	0
NIGERIA	6	85.71	0
TOTAL:	7	100.00	0



NATIONALITY WISE



ENROLLMENT STATISTICS OF JAN-2018 BATCH

LOCAL & INTERNATIONAL WISE


Print Date : 10/04/2018 10:00:26 pm

Excel Sheet:2

UNDER GRADUATE

LOCAL & INTERNATIONAL MARKET WISE			
Particulars	No.Of Students	IN %	Today's Enrollment
LOCAL MARKET	7	100.00	0
TOTAL:	7	100.00	0

LOCAL AND INTERNATIONAL MARKET WISE



INTERNATIONAL MARKET COUNTRY WISE			
Particulars	No.Of Students	IN %	Today's Enrollment
TOTAL:			

ENROLLMENT STATISTICS OF JAN-2018 BATCH - LOCATION WISE

Print Date : 10/04/2018 10:00:34 pm

Excel Sheet:3

UNDER GRADUATE

Location	No.Of Students	IN %	Today's Enrollment
AFRICAN			
KMC	0	0.00	0
NASSARAWA	0	0.00	0
DALA	0	0.00	0
SUB TOTAL	0	0	
TOTAL	0		0

CONSOLIDATED LOCATION WISE - AFRICAN & NON-NON AFRICAN			
Location	No.Of Students	IN %	Today's
KANO	6	85.71	0
UYO	1	14.29	0
KMC	0	0.00	0
NASSARAWA	0	0.00	0
DALA	0	0.00	0
INTERNATIONAL	0	0.00	0
TOTAL	7	100	0

Location	No.Of Students	IN %	Today's Enrollment
NON AFRICAN			
KMC	0	0.00	0
NASSARAWA	0	0.00	0
DALA	0	0.00	0
SUB TOTAL	0	0	
TOTAL	0		0

AFRICAN/NOAFRICAN/INTERNATIONAL



Location	No.Of Students	IN %	Today's Enrollment
INTERNATIONAL			
INTERNATIONAL	0	0.00	0
SUB TOTAL	0	0	
TOTAL	0		0

ENROLLMENT STATISTICS OF JAN-2018 BATCH

GENDER WISE

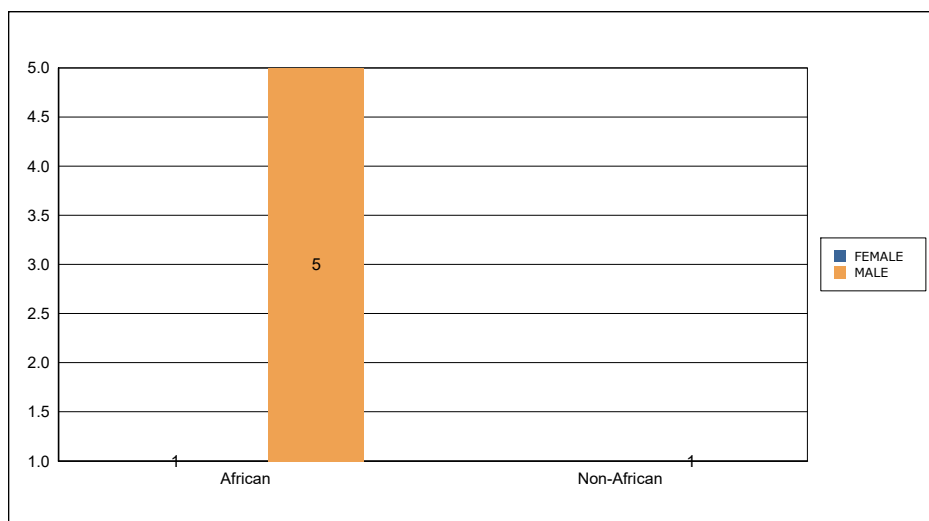
Print Date : 10/04/2018 10:00:41 pm

Excel Sheet:4

UNDER GRADUATE

GENDER WISE			
Gender	No.Of Students	IN %	Today's Enrollment
African			
FEMALE	1	16.67	0
MALE	5	83.33	0
SUB TOTAL	6	100.00	
Non-African			
MALE	1	100.00	0
SUB TOTAL	1	100.00	
TOTAL	7		0

CONSOLIDATED GENDER WISE - ARAB & NON-ARAB & INTERNATIONAL			
Gender	No.Of Students	IN %	Today's Enrollment
FEMALE	1	14.29	0
MALE	6	85.71	0
TOTAL	7	100.00	0

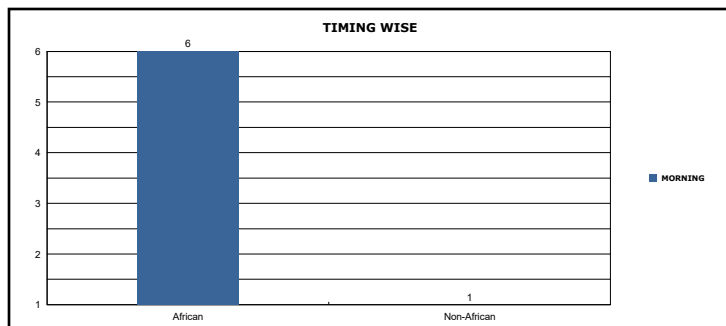


ENROLLMENT STATISTICS OF JAN-2018 BATCH

TIMING WISE - UNDERGRADUATE WEEKDAY

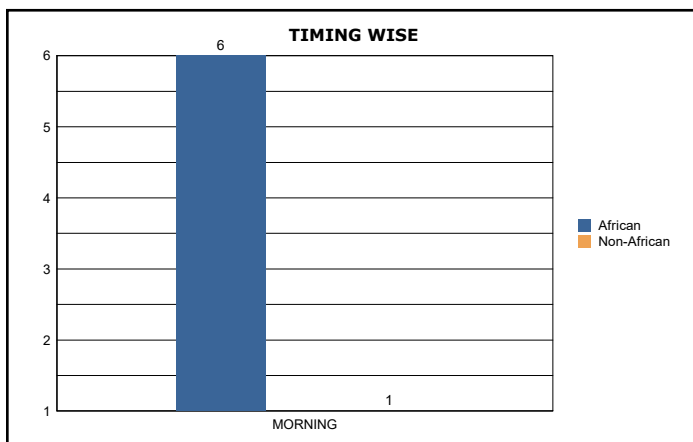
Print Date : 10/04/2018 10:00:50 pm

Excel Sheet:5



ENROLLMENT STATISTICS OF JAN-2018 BATCH-BBA-WEEKDAY		
TIMING WISE		
TIMING	NO.OF STUDENTS	IN %
African		
MORNING	6	100.00
Sub Total	6	100.00
Non-African		
MORNING	1	100.00
Sub Total	1	100.00
TOTAL	7	

ENROLLMENT STATISTICS OF JAN-2018 BATCH-BBA-WEEKDAY		
CONSOLIDATED TIMING WISE		
TIMING	NO.OF STUDENTS	IN %
MORNING	7	100.00
TOTAL	7	100.00



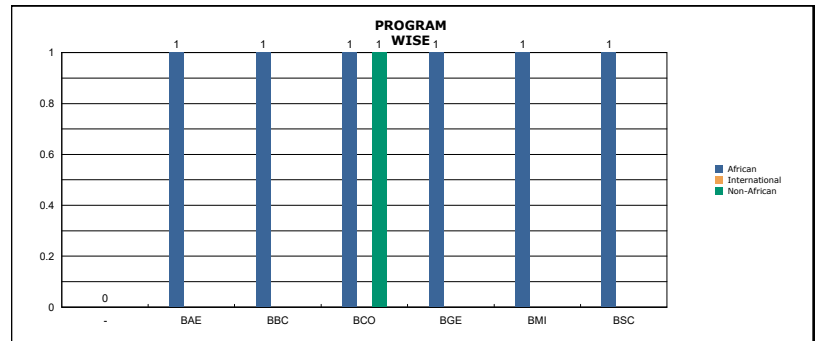
PROGRAM WISE

Print Date : 10/04/2018 10:01:05 pm

Excel Sheet:6

PROGRAM WISE			
Program	No.Of Students	IN %	Today's Enrollment
SUB TOTAL			
TOTAL			

CONSOLIDATED PROGRAM WISE - AFRICAN & NON-AFRICAN & INTERNATIONAL			
Program	No.Of Students	IN %	Today's Enrollment
BAE	1	14.29	0
BBC	1	14.29	0
BCO	2	28.57	0
BGE	1	14.29	0
BMI	1	14.29	0
BSC	1	14.29	0
TOTAL	7	100.00	0



ENROLLMENT STATISTICS OF JAN-2018 BATCH

MEDIA WISE

Print Date : 10/04/2018 10:01:08 pm

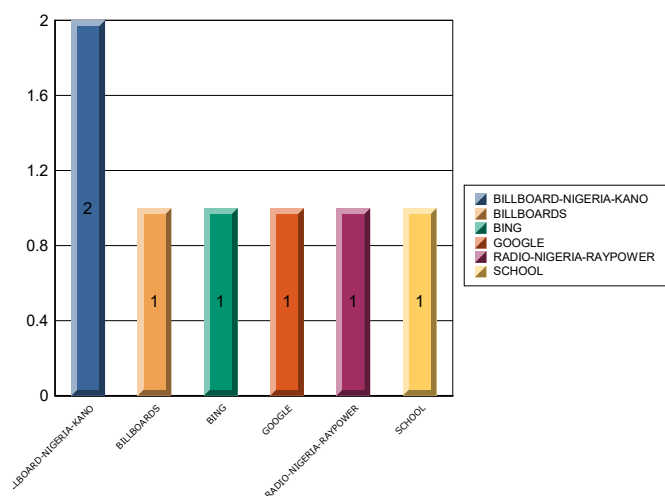
Excel Sheet:7

ENROLLMENT STATISTICS OF JAN-2018 BATCH - UNDERGRADUATE - WEEKDAY

Media Source	No.Of Students	IN %	Today's Enrollment
African			
BILLBOARD-NIGERIA-KANO	2	33.33	0
BILLBOARDS	1	16.67	0
BING	1	16.67	0
RADIO-NIGERIA-RAYPOWER	1	16.67	0
SCHOOL	1	16.67	0
SUB TOTAL	6	100.00	
Non African			
GOOGLE	1	100.00	0
SUB TOTAL	1	100.00	
International			
-	0	0.00	0
SUB TOTAL	0	0.00	
TOTAL	7		0

ENROLLMENT STATISTICS OF JAN-2018 BATCH - UNDERGRADUATE - WEEKDAY

Media Source	No.Of Students	IN %
BILLBOARD-NIGERIA-KANO	2	28.57
BILLBOARDS	1	14.29
BING	1	14.29
GOOGLE	1	14.29
RADIO-NIGERIA-RAYPOWER	1	14.29
SCHOOL	1	14.29
TOTAL	7	100



DISCOUNTS AVAILABLE

Print Date : 10/04/2018 10:01:23 pm

Excel Sheet:8

SCHOLARSHIP / FEE WAIVER AVAILABLE								
Particulars	AFRICAN		NON-AFRICAN		INTERNATIONAL		TOTAL	
	No.Of Students	IN %	No.Of Student	IN %	No.Of Students	IN %	No.Of Students	IN %
TOTAL								

ENROLLMENT STATISTICS OF JAN-2018 BATCH

YEAR OF COMPLETION OF HIGH SCHOOL - UNDERGRADUATE

Print Date : 10/04/2018 10:01:32 pm

Excel Sheet:9

ENROLLMENT STATISTICS OF JAN-2018 BATCH-BBA

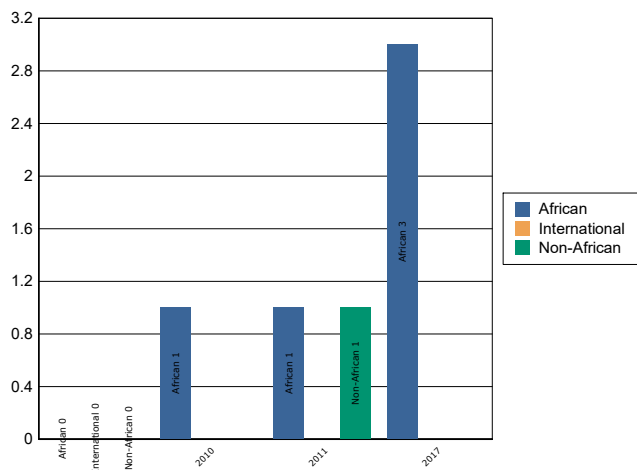
YEAR OF COMPLETING HIGH SCHOOL WISE

year	No.Of Students	IN %
African		
	0	0.00
2010	1	20.00
2011	1	20.00
2017	1	20.00
2017	2	40.00
SUB TOTAL	5	100.00
Non-African		
	0	0.00
2011	1	100.00
SUB TOTAL	1	100.00
International		
	0	0.00
SUB TOTAL	0	0.00
TOTAL	6	

ENROLLMENT STATISTICS OF JAN-2018 BATCH-BBA

CONSOLIDATED YEAR OF COMPLETING HIGH SCHOOL WISE

Year	No.Of Students	IN %
	0	0.00
2010	1	16.67
2011	2	33.33
2017	3	50.00
TOTAL	6	100.00



ENROLLMENT STATISTICS OF JAN-2018 BATCH - BBA

SCHOOL WISE

Print Date : 10/04/2018 10:01:36 pm
Excel Sheet:10

SCHOOL WISE - UNDERGRADUATE WEEKDAY		
Particulars	No.Of Students	IN %
LOCAL		
KMC		
African	0	0.00
Non-African	0	0.00
SUB TOTAL	0	0.00
OUTSIDE UAE		
African		
RUMFA COLLEGE	2	100.00
SUB TOTAL	2	100.00
NASSARAWA		
African		
	0	0.00
Non-African		
	0	0.00
SUB TOTAL	0	0.00
DALA		
African		
	0	0.00
Non-African		
	0	0.00
SUB TOTAL	0	0.00
LOCAL TOTAL	2	100.00
GRAND TOTAL	2	100.00

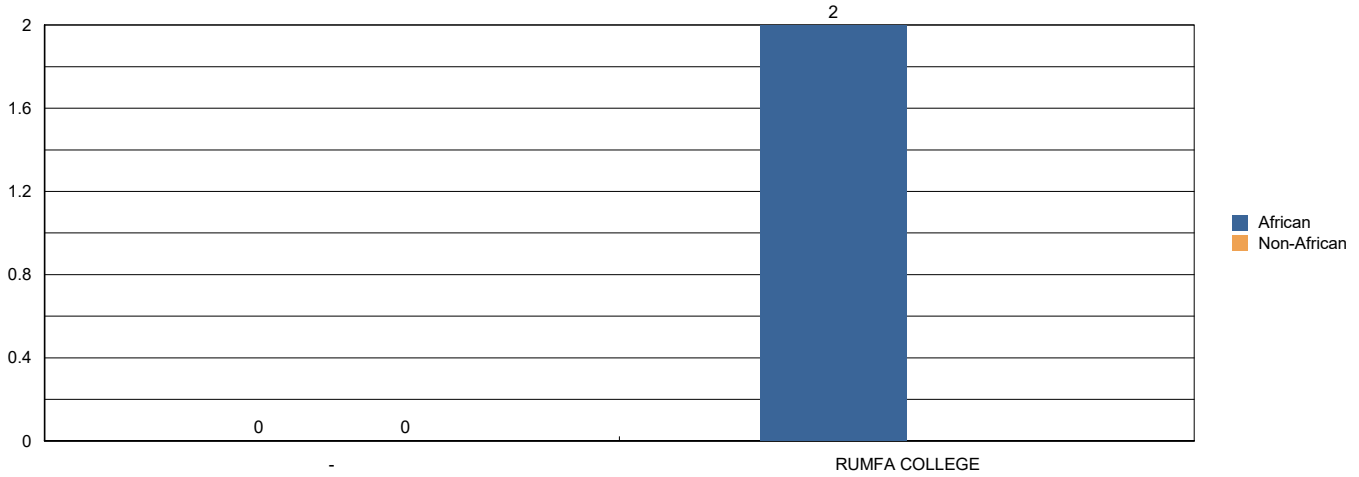
CITY SCHOOL WISE - UNDERGRADUATE WEEKDAY		
Particulars	No.Of Students	IN %
LOCAL		
KMC		
ARAB	0	
NON-ARAB	0	
OUTSIDE UAE	2	100.00
ARAB	2	
NASSARAWA	0	0.00
ARAB	0	
NON-ARAB	0	
DALA	0	0.00
ARAB	0	
NON-ARAB	0	
TOTAL	2	100.00

ENROLLMENT STATISTICS OF JAN-2018 BATCH - BBA

SCHOOL WISE

Print Date : 10/04/2018 10:01:36 pm
Excel Sheet:10

SCHOOL WISE



ENROLLMENT STATISTICS OF JAN-2018 BATCH

TOC WISE - BBA

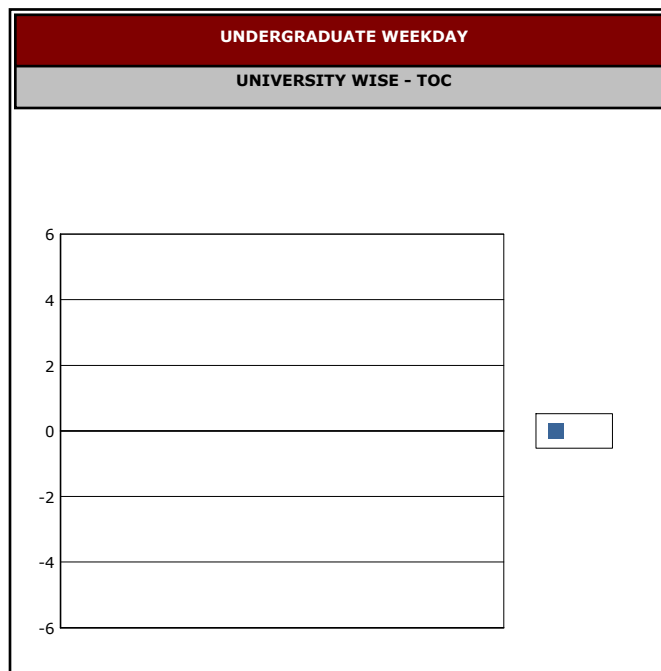
Print Date : 10/04/2018 10:01:52 pm

Excel Sheet:11

JNDERGRADUATE WEEKDAY		
TOC WISE		
Particulars	No.Of Students	IN%
African	0	0.00
Non-African	0	0.00
International	0	0.00
TOTAL	0	0.00



JNDERGRADUATE WEEKDAY		
UNIVERSITY WISE - TOC		
Particulars	No.Of Students	IN%
TOTAL		



ENROLLMENT STATISTICS OF JAN-2018 BATCH

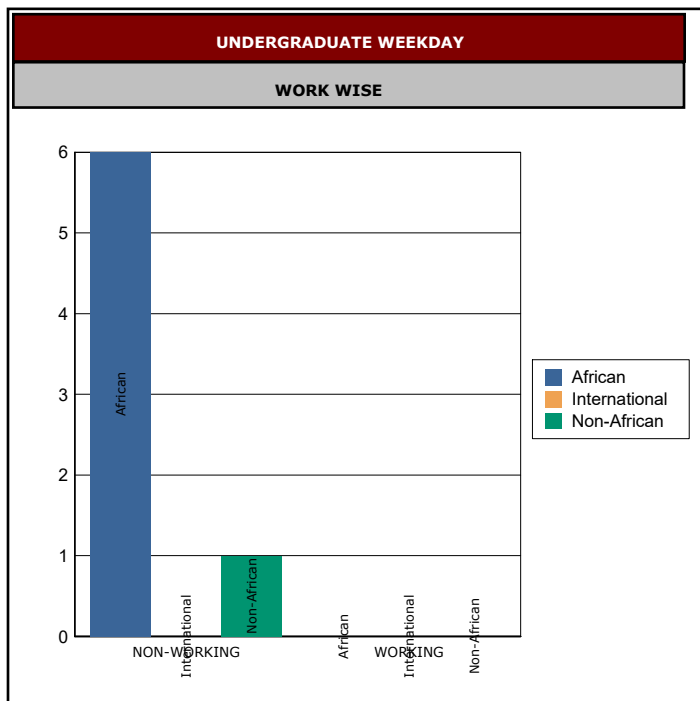
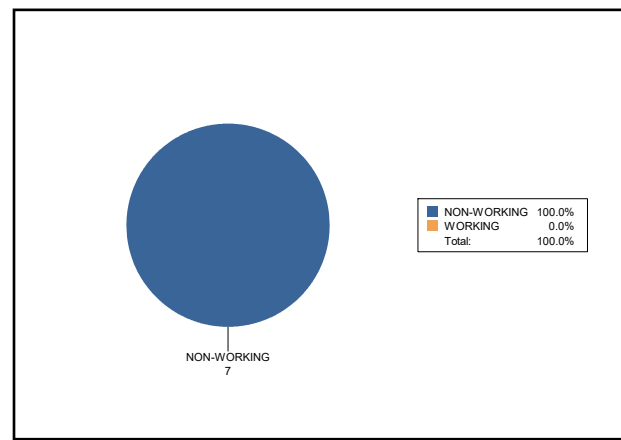
WORK & WORK LOCATION WISE

Print Date : 10/04/2018 10:01:55 pm

Excel Sheet:12

UNDERGRADUATE WEEKDAY		
WORK WISE		
Particulars	No.Of Students	IN%
African		
NON-WORKING	6	100.00
WORKING	0	0.00
SUB TOTAL	6	100.00
Non-African		
NON-WORKING	1	100.00
WORKING	0	0.00
SUB TOTAL	1	100.00
International		
NON-WORKING	0	0.00
WORKING	0	0.00
SUB TOTAL	0	0.00
TOTAL	7	

UNDERGRADUATE WEEKDAY		
WORK WISE		
Particulars	No.Of Students	IN%
NON-WORKING	7	100.00
WORKING	0	0.00
TOTAL	7	



ENROLLMENT STATISTICS OF JAN-2018 BATCH

WORK & WORK LOCATION WISE

Print Date : 10/04/2018 10:01:55 pm

Excel Sheet:12

UNDERGRADUATE WEEKDAY		
WORK LOCATION WISE		
Particulars	No.Of Students	IN%
African		
DALA	0	0.00
KMC	0	0.00
NASSARAWA	0	0.00
SUB TOTAL	0	0.00
Non-African		
DALA	0	0.00
KMC	0	0.00
NASSARAWA	0	0.00
SUB TOTAL	0	0.00
International		
INTERNATIONAL	0	0.00
SUB TOTAL	0	0.00
TOTAL	0	

UNDERGRADUATE WEEKDAY	
WORK LOCATION WISE	
<div> <div>Dala</div> <div>0.0%</div> </div> <div> <div>INTERNATIONAL</div> <div>0.0%</div> </div> <div> <div>KMC</div> <div>0.0%</div> </div> <div> <div>Nassarawa</div> <div>0.0%</div> </div> <div> <div>Total:</div> <div>100.0%</div> </div>	