

System Requirements:

Windows 7 or above (Windows 10 Preferred)

Python 3.8 or above

The BOT is written in Python language, to use this BOT you've should have to install Python version 3.8 or above.

Download and Install from (www.python.org/downloads/)

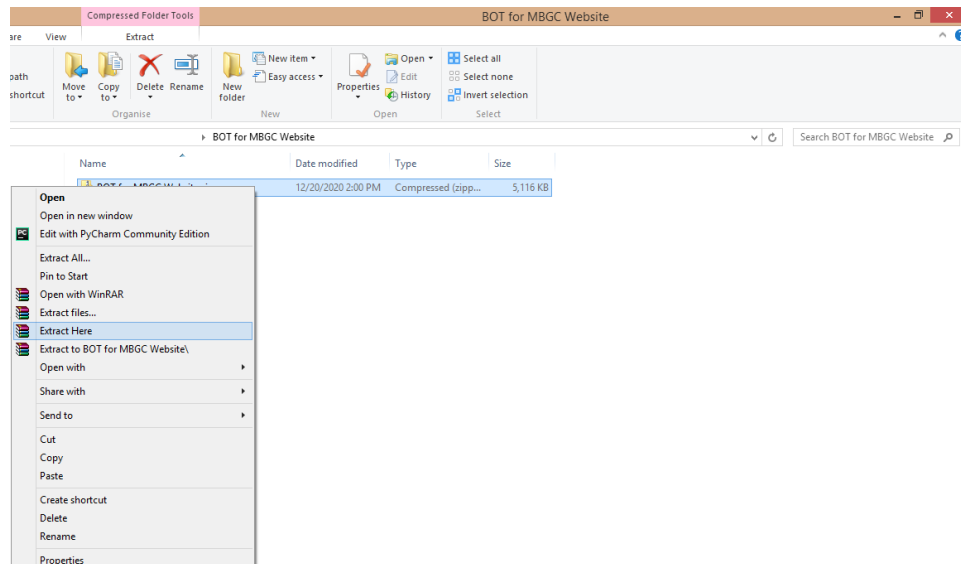
Selenium for python

After successful install of python, open CMD (Command Prompt) and Install selenium documentation is available on this link

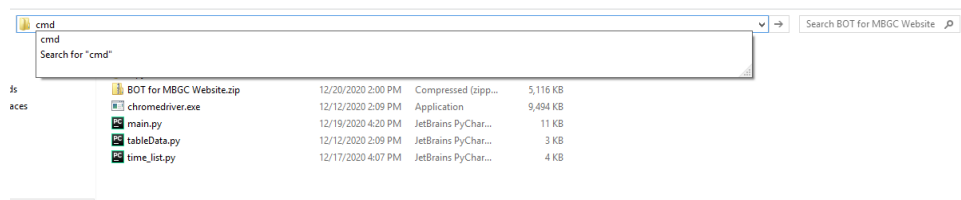
(selenium-python.readthedocs.io/installation.html)

Steps to run the BOT:

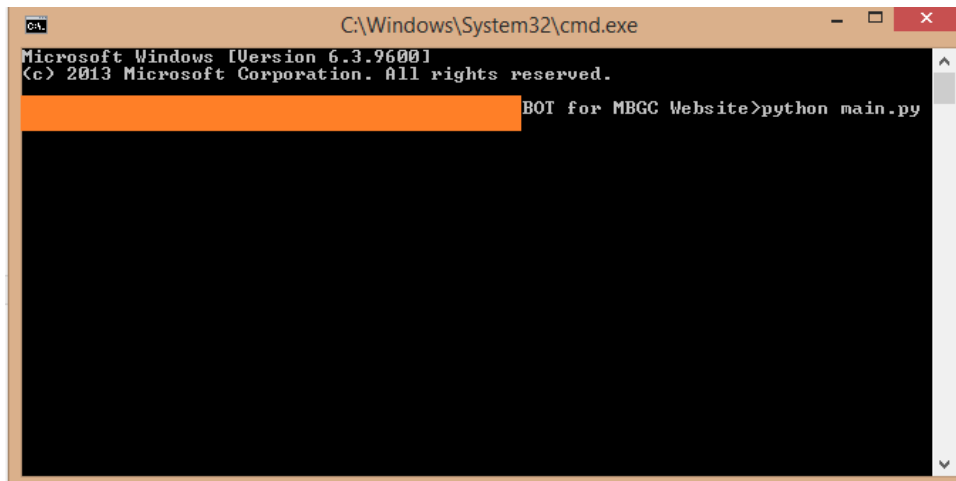
Extract your zip file by just right click on the zip file and click on Extract Here or Extract All. (This step is for only first time)



Write cmd on address bar and press enter to open cmd in current location.



Write (python main.py) on cmd to run the BOT.



```
C:\Windows\System32\cmd.exe
Microsoft Windows [Version 6.3.9600]
(c) 2013 Microsoft Corporation. All rights reserved.

BOT for MBGC Website>python main.py
```

The image shows a Windows Command Prompt window with a black background and white text. The title bar at the top reads 'C:\Windows\System32\cmd.exe'. The window contains the following text: 'Microsoft Windows [Version 6.3.9600]', '(c) 2013 Microsoft Corporation. All rights reserved.', and 'BOT for MBGC Website>python main.py'. The text 'BOT for MBGC Website>' is highlighted with an orange background. The window has a standard Windows interface with a title bar, a scroll bar on the right, and a close button in the top right corner.