


# HR ANALYTICS DASHBOARD



Total Employees

1470



Attrition Count

237



Attrition Rate

16.12



Active Employees

1233



Average Age

37

Female


Male

Divorced

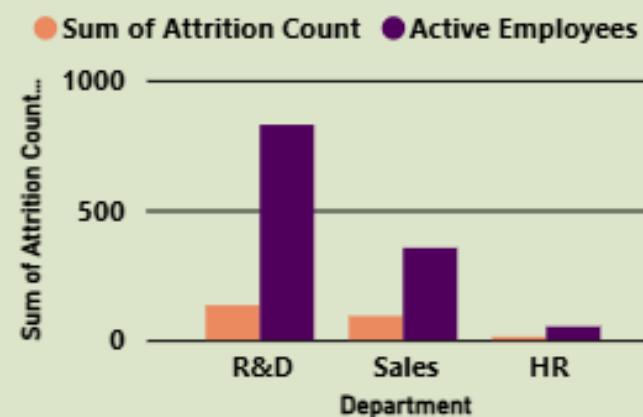
Married

Single

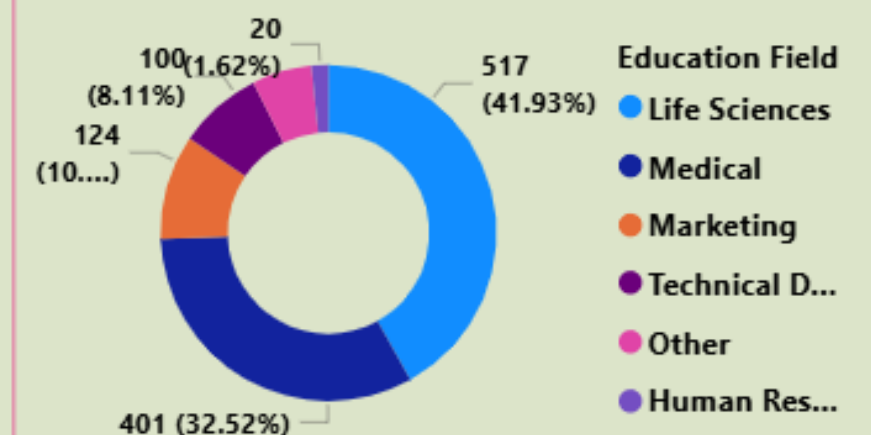
## Average of Monthly Income by Job Role



## Sum of Attrition Count and Active Employees by Department



## Active Employees by Education Field



## Performance Rating by Department

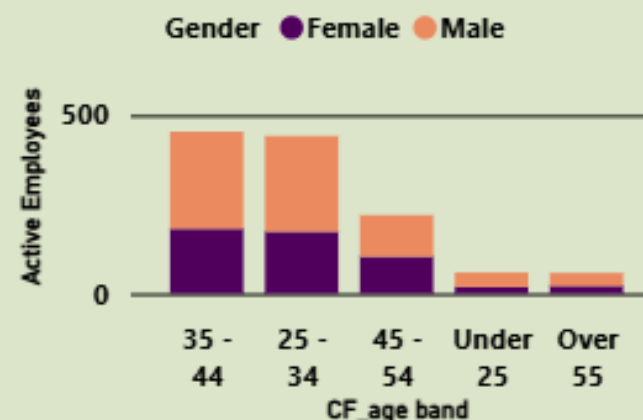
● R&D ● Sales ● HR



## Active Employees by Education



## Active Employees by CF\_age band and Gender



## Job Satisfaction Rating

Job Role	1	2	3	4	Total
Healthcare Representative	24	17	42	39	122
Human Resources	5	14	10	11	40
Laboratory Technician	36	40	54	67	197
Manager	20	19	26	32	97
Manufacturing Director	24	30	45	36	135
Research Director	15	15	26	22	78
Research Scientist	41	43	75	86	245
Total	223	234	369	407	1233