

blinkit

India's Last Minute App

FILTER PANEL

Outlet Location Type

Tier 1

Outlet Size

All

Item Type

All

\$336.40K

TOTAL SALE



\$141

AVG SALES



2388

NO OF ITEMS



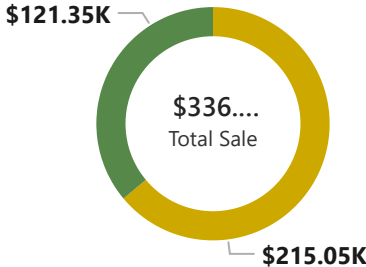
3.9

AVG RATING



FAT CONTENT

Low Fat Regular

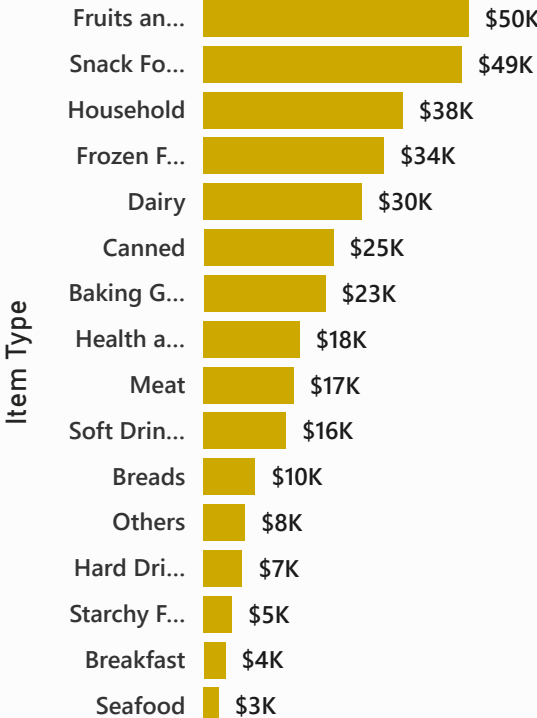


FAT BY OUTLET

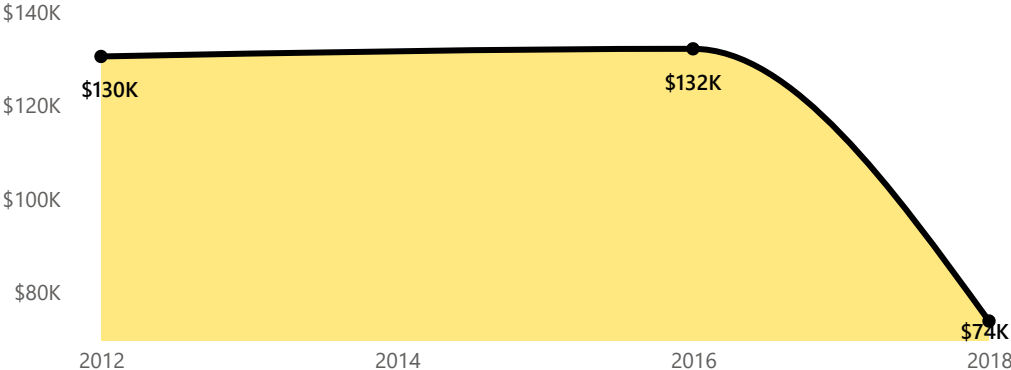
Low Fat Regular



ITEM TYPE

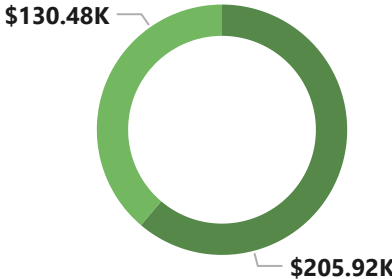


OUTLET ESTABLISHMENT



OUTLET SIZE

Small Medium



OUTLET LOCATION

Tier 1

336.40K

OUTLET TYPE

Outlet Type	Total Sale	No of Items	Avg Sales	Avg Rating	Item Visibility
Grocery Store	\$73.81K	528	\$140	4	0.11
Supermarket Type1	\$262.59K	1860	\$141	4	0.06

blinkit

India's Last Minute App

FILTER PANEL

Outlet Location Type

Tier 3

Outlet Size

All

Item Type

Dairy

\$39.55K

TOTAL SALE



\$150

AVG SALES



263

NO OF ITEMS



4.0

AVG RATING



FAT CONTENT

Low Fat Regular



FAT BY OUTLET

Low Fat Regular



ITEM TYPE

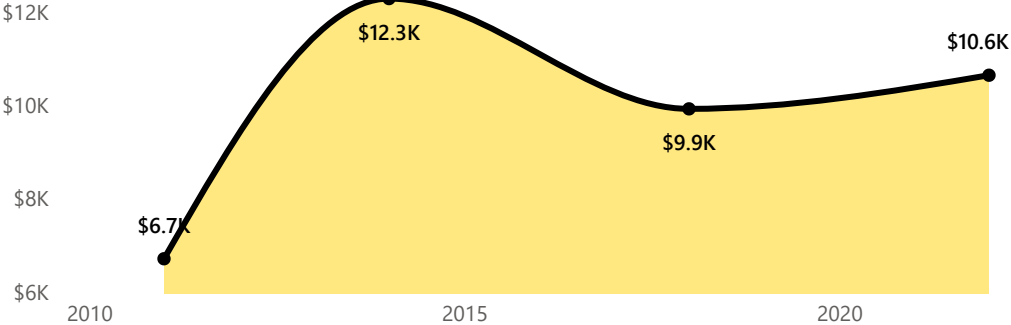
Item Type

Dairy



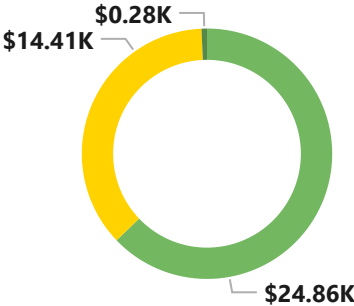
\$150

OUTLET ESTABLISHMENT



OUTLET SIZE

Medium High Small



OUTLET LOCATION

Tier 3

39.55K

OUTLET TYPE

Outlet Type	Total Sale	No of Items	Avg Sales	Avg Rating	Item Visibility
Grocery Store	\$6.71K	43	\$156	4	0.12
Supermarket Type1	\$12.28K	80	\$154	4	0.07
Supermarket Type2	\$10.64K	73	\$146	4	0.07

blinkit

India's Last Minute App

FILTER PANEL

Outlet Location Type

Tier 2

Outlet Size

High

Item Type

All

\$84.61K

TOTAL SALE



\$144

AVG SALES



588

NO OF ITEMS



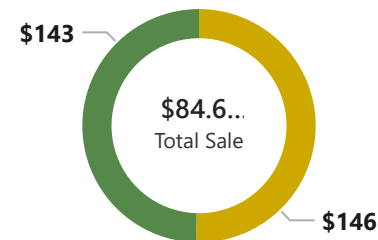
3.9

AVG RATING



FAT CONTENT

Low Fat Regular



FAT BY OUTLET

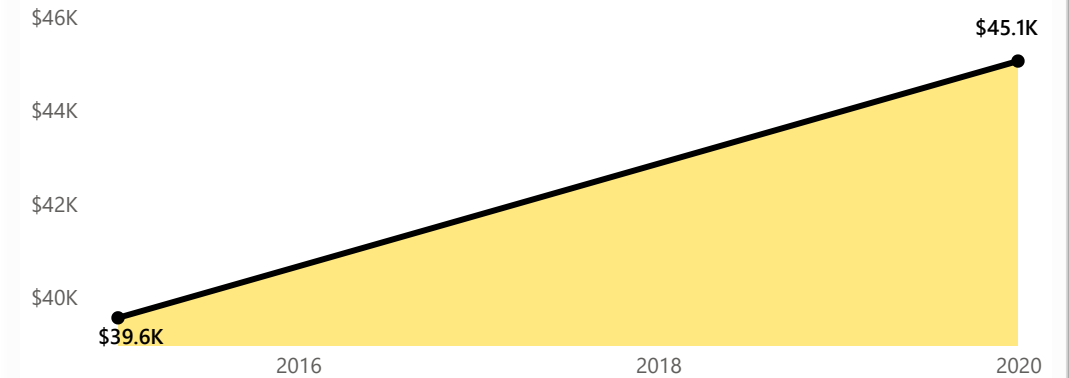
Low Fat Regular



ITEM TYPE

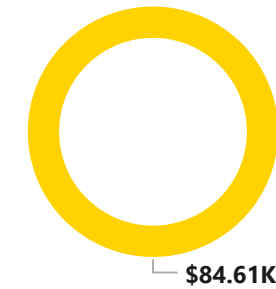
Item Type	Total Sale
Breakfast	\$170
Seafood	\$159
Canned	\$151
Fruits and Vegetables	\$149
Dairy	\$148
Starchy Foods	\$148
Household	\$145
Breads	\$143
Snack Foods	\$143
Soft Drinks	\$140
Meat	\$140
Frozen Foods	\$138
Baking Goods	\$137
Others	\$136

OUTLET ESTABLISHMENT



OUTLET SIZE

High



OUTLET LOCATION

Tier 2

84.61K

OUTLET TYPE

Outlet Type	Total Sale	No of Items	Avg Sales	Avg Rating	Item Visibility
Supermarket Type1	\$84.61K	588	\$144	4	0.06

blinkit

India's Last Minute App

FILTER PANEL

Outlet Location Type

Tier 1

Outlet Size

Small

Item Type

Snack Foods

\$27.92K

TOTAL SALE



\$143

AVG SALES



195

NO OF ITEMS



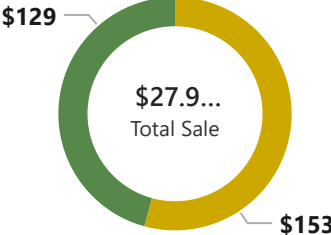
4.0

AVG RATING



FAT CONTENT

Low Fat Regular



FAT BY OUTLET

Low Fat Regular



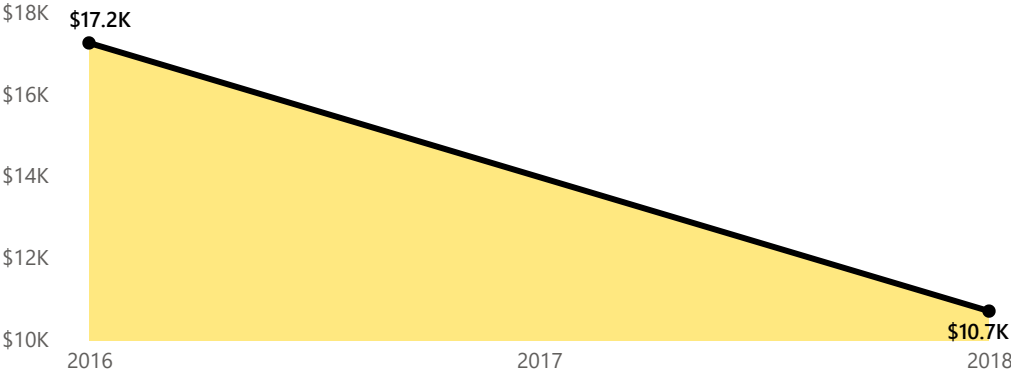
ITEM TYPE

Item Type

Snack Foods



OUTLET ESTABLISHMENT



OUTLET SIZE

Small



OUTLET LOCATION

Tier 1

27.92K

OUTLET TYPE

Outlet Type	Total Sale	No of Items	Avg Sales	Avg Rating	Item Visibility
Grocery Store	\$10.68K	75	\$142	4	0.11
Supermarket Type1	\$17.24K	120	\$144	4	0.06