

# HR ANALYSIS DASHBOARD

Gender

Female

Male

EducationField

JobRole

SalarySlab

1470

Total Employees

238

Attrition Count

16.2

Attrition Rate

37

Average Age

6.50K

Average Monthly Income

7

Average Years at Comp...

1232

Active Employees

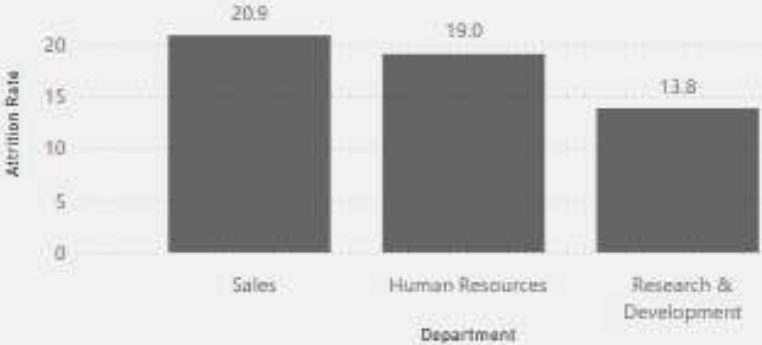
## Attrition Analysis

## Employee Analysis

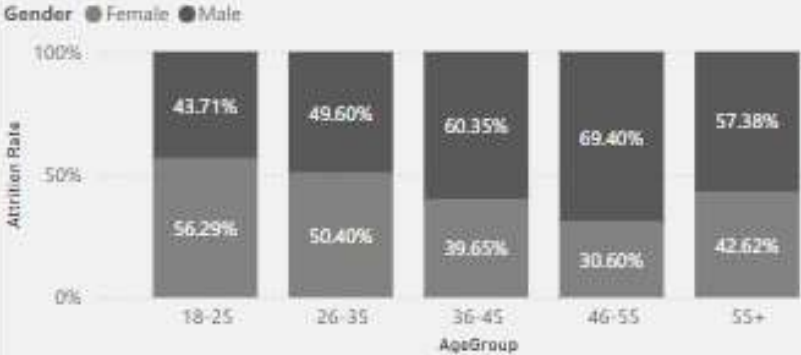
## Employee Analysis 2

## Satisfaction Analysis

Attrition Rate by Department



Attrition Rate by AgeGroup and Gender



Attrition Count by Job Role and Job Satisfaction

JobRole	1	2	3	4	Total
Healthcare Representative	2	2	1	4	9
Human Resources	5	2	3	2	12
Laboratory Technician	20	8	21	13	62
Manager	1	2	1	1	5
Manufacturing Director	2	2	4	2	10
Research Director		1	1		2
Research Scientist	13	10	15	9	47
Sales Executive	17	9	18	14	58
Sales Representative	7	10	9	7	33
Total	67	46	73	52	238

Average of PercentSalaryHike by SalarySlab



# HR ANALYSIS DASHBOARD

Gender

Female

Male

EducationField

JobRole

SalarySlab

1470

Total Employees

238

Attrition Count

16.2

Attrition Rate

37

Average Age

6.50K

Average Monthly Income

7

Average Years at Comp...

1232

Active Employees

## Attrition Analysis

## Employee Analysis

## Employee Analysis 2

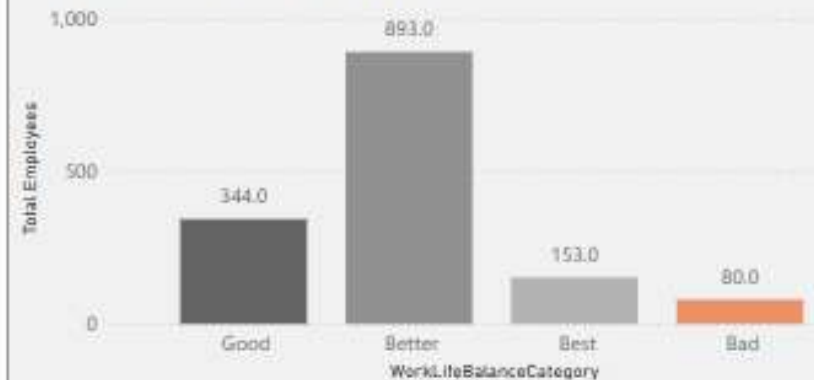
## Satisfaction Analysis

### Total Employees by Distance From Home


DistanceFromHom... ● Near ● Far ● Too Far



### Total Employees by Work Life Balance

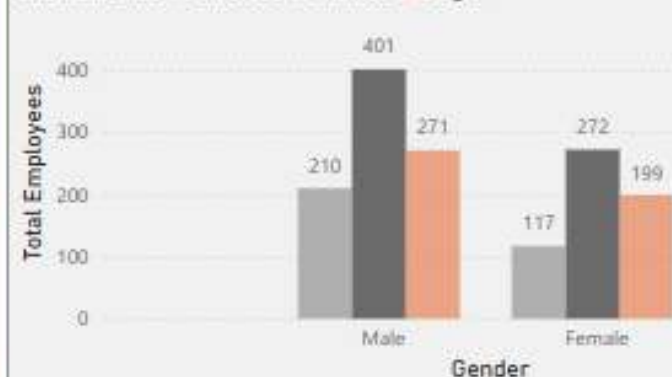


### Average Monthly Income by JobLevel



### Total Employees by Gender and MaritalStatus

MaritalStatus ● Divorced ● Married ● Single



# HR ANALYSIS DASHBOARD

Gender

Female

Male

EducationField

JobRole

SalarySlab

...

1470

Total Employees

238

Attrition Count

16.2

Attrition Rate

37

Average Age

6.50K

Average Monthly Income

7

Average Years at Comp...

1232

Active Employees

## Attrition Analysis

## Employee Analysis

## Employee Analysis 2

## Satisfaction Analysis

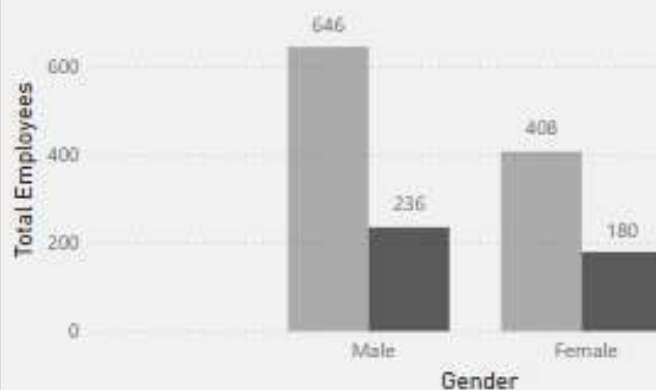
### Total Employees by JobRole and JobInvolvementCategory

JobInvolvementCategory ● High ● Low ● Medium ● Outstanding



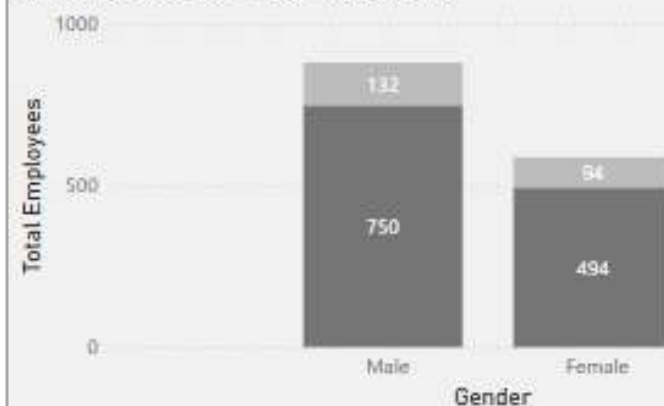
### Total Employees by Gender and OverTime

OverTime ● No ● Yes



### Total Employees by Gender and PerformanceRating

PerformanceRating ● High ● Outstanding



# HR ANALYSIS DASHBOARD

Gender

Female

Male

EducationField

JobRole

SalarySlab

1470

Total Employees

238

Attrition Count

16.2

Attrition Rate

37

Average Age

6.50K

Average Monthly Income

7

Average Years at Comp...

1232

Active Employees

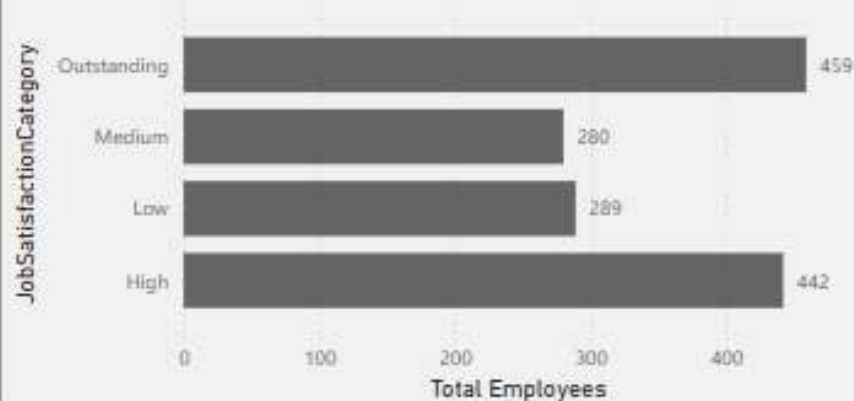
## Attrition Analysis

## Employee Analysis

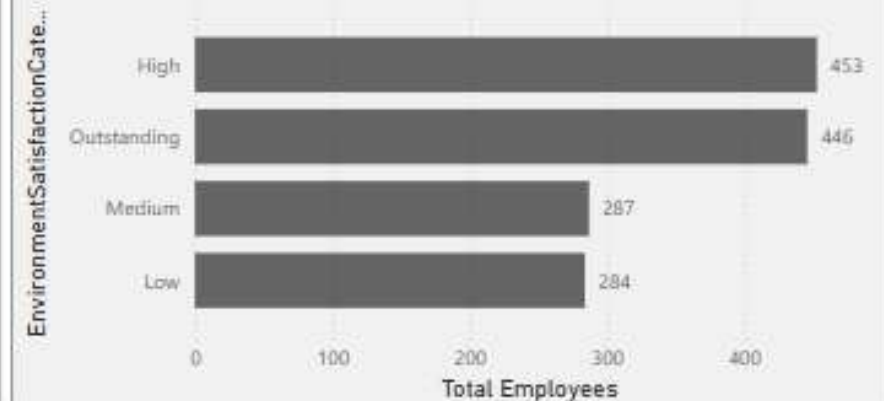
## Employee Analysis 2

## Satisfaction Analysis

Total Employees by JobSatisfactionCategory



Total Employees by EnvironmentSatisfactionCategory



Total Employees by RelationshipSatisfactionCategory

