

Blinkit

India's Last min app

Outlet Location Type

All

Outlet Size

All

Item Type

All

\$1M

TOTAL SALES



\$141

AVG SALES



8523

NO OF ITEMS



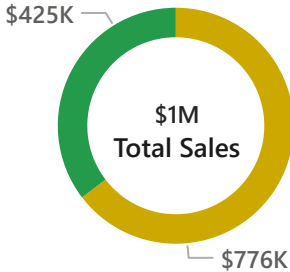
3.9

AVG OF RATING



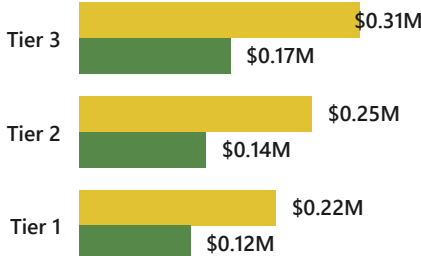
FAT CONTENT

Low Fat Regular

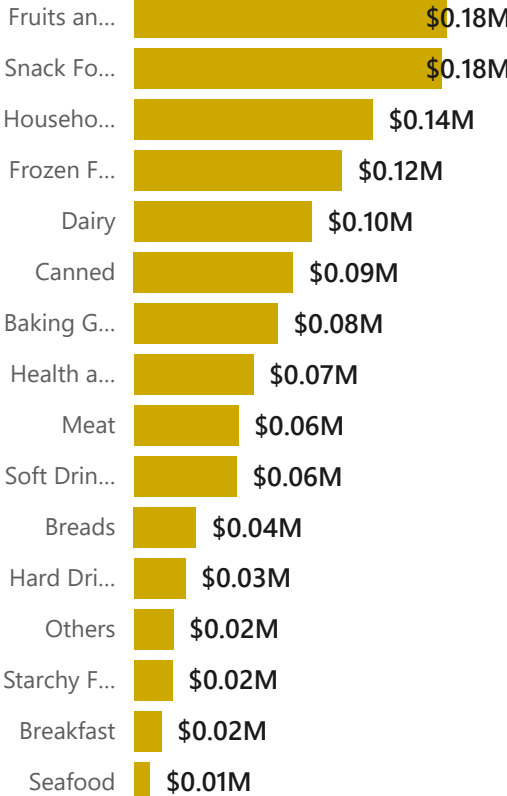


FAT BY OUTLET

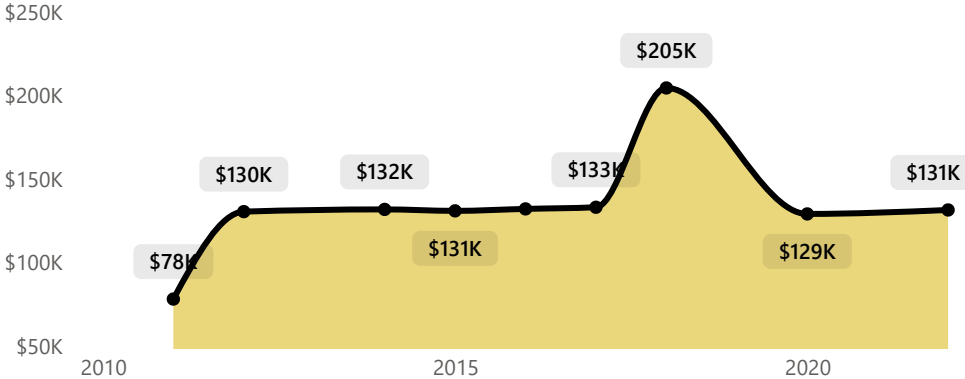
Low Fat Regular



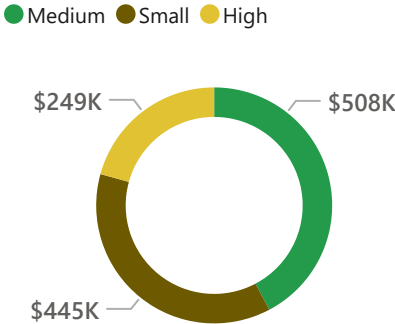
ITEM TYPE



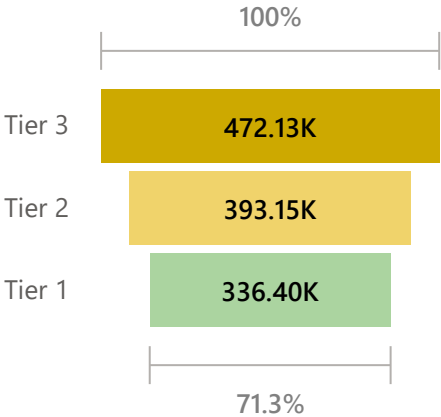
OUTLET ESTABLISHMENT



OUTLET SIZE



OUTLET LOCATION



OUTLET TYPE

Outlet Type	Total Sales	No of Items	Avg Sales	Avg of Rating	Item Visibility
Supermarket Type2	\$131K	928	\$141.68	4	56.62
Grocery Store	\$152K	1083	\$140.29	4	113.57
Supermarket Type1	\$788K	5577	\$141.21	4	338.65
Supermarket Type3	\$131K	935	\$139.80	4	54.80