



1.7bn
Revenue

7.3K
REVPAR

2.5K
DSRN

57.9%
occupa%

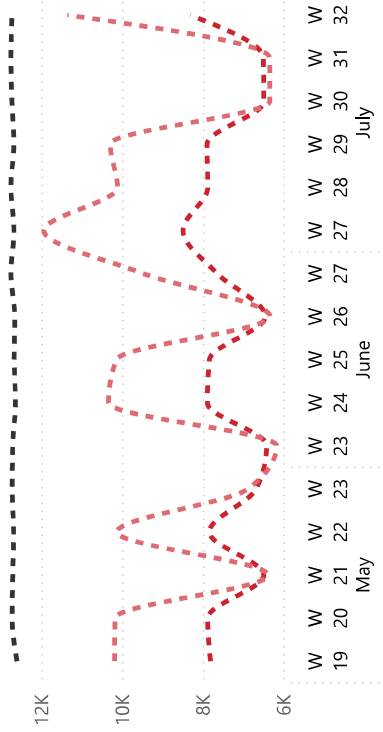
12.7K
ADR

70.1%
realisation%

| Day_type | REVPAR | occupa% | ADR | realisation% |
|----------|----------|---------|-----------|--------------|
| weekend | 7,971.63 | 62.64% | 12,725.49 | 70.59% |
| weekday | 7,101.15 | 55.99% | 12,683.18 | 69.95% |
| Total | 7,347.15 | 57.87% | 12,696.12 | 70.15% |

Trends by key matrix

● REVPAR ● ADR ● occupa%



week no

| | | | | | | |
|----|----|----|----|----|----|----|
| W | W | W | W | W | W | W |
| 19 | 20 | 21 | 22 | 23 | 24 | 25 |

filter by room t...

All

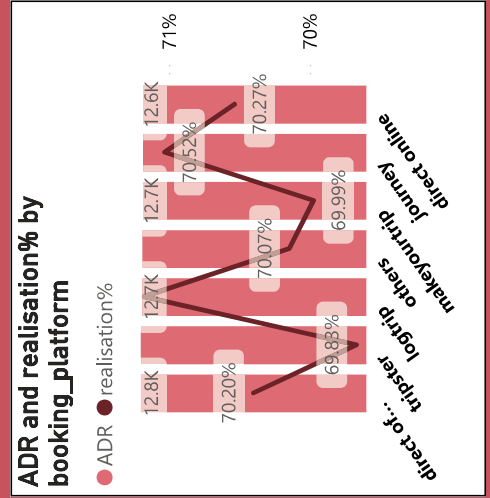
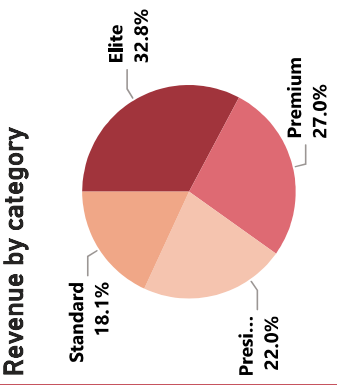
filter by city

All

May 25

Jun 25

Jul 25



| property_id | property_name | revenue | REVPAR | occupa% | ADR | DBRN | DSRN | DURN | realisation% | cancel% | avg_rati |
|-------------|---------------|---------|--------|---------|--------|-------|-------|-------|--------------|---------|----------|
| 16562 | Atliq Bay | 56M | 1,541 | 58.41% | 11,709 | 52 | 398 | 36 | 69.29% | 25.27% | 3 |
| 17562 | Atliq Bay | 52M | 1,418 | 58.41% | 15,162 | 37 | 398 | 26 | 69.63% | 25.44% | 2 |
| 18562 | Atliq Bay | 69M | 1,891 | 58.41% | 9,444 | 80 | 398 | 56 | 70.18% | 24.70% | 4 |
| 19562 | Atliq Bay | 82M | 2,252 | 58.41% | 14,185 | 63 | 398 | 45 | 70.46% | 24.33% | 4 |
| 16561 | Atliq Blu | 58M | 1,648 | 62.02% | 13,113 | 48 | 382 | 34 | 69.87% | 25.51% | 4 |
| 17561 | Atliq Blu | 74M | 2,103 | 62.02% | 14,262 | 56 | 382 | 39 | 69.98% | 24.52% | 4 |
| 18561 | Atliq Blu | 56M | 1,595 | 62.02% | 8,678 | 70 | 382 | 49 | 70.46% | 24.17% | 4 |
| 19561 | Atliq Blu | 73M | 2,076 | 62.02% | 12,720 | 62 | 382 | 44 | 69.79% | 24.65% | 3 |
| 16560 | Atliq City | 55M | 1,402 | 59.51% | 11,705 | 51 | 426 | 36 | 71.13% | 24.12% | 3 |
| 17560 | Atliq City | 88M | 2,245 | 59.51% | 14,634 | 65 | 426 | 45 | 69.55% | 25.06% | 3 |
| 18560 | Atliq City | 61M | 1,557 | 59.51% | 9,191 | 72 | 426 | 51 | 70.99% | 24.03% | 4 |
| 19560 | Atliq City | 82M | 2,089 | 59.51% | 13,694 | 65 | 426 | 45 | 69.13% | 26.38% | 4 |
| 16559 | Atliq Exotica | 118M | 2,893 | 57.26% | 16,142 | 80 | 445 | 56 | 70.37% | 24.61% | 4 |
| 17559 | Atliq Exotica | 94M | 2,296 | 57.26% | 15,304 | 67 | 445 | 47 | 70.81% | 24.01% | 4 |
| 18559 | Atliq Exotica | 48M | 1,169 | 57.26% | 9,103 | 57 | 445 | 40 | 70.61% | 24.35% | 2 |
| Total | | 1673M | 7,192 | 57.87% | 12,726 | 1,429 | 2,528 | 1,002 | 70.15% | 24.83% | 3 |

