

Python anywhere

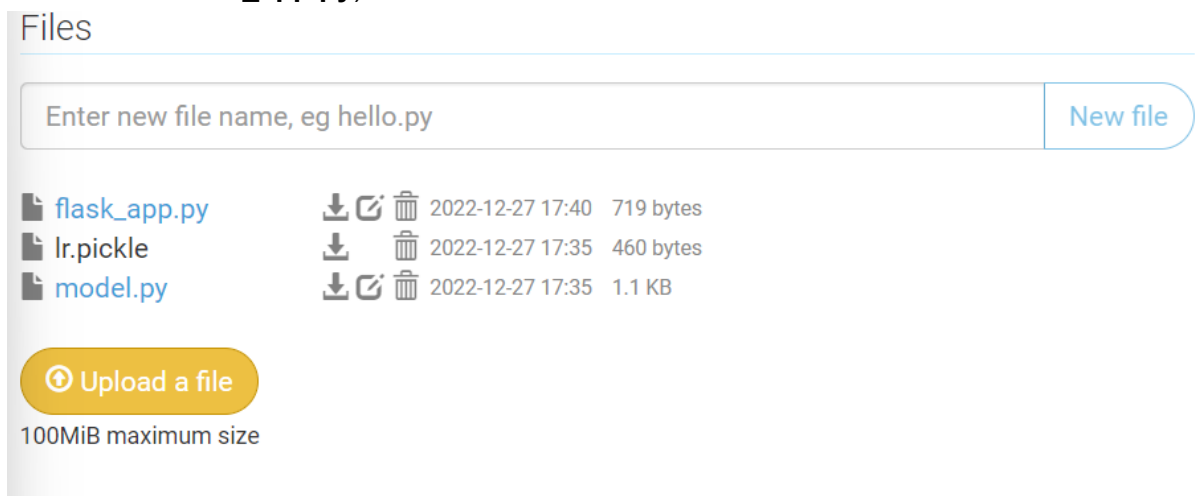
Via the website

Step 1:

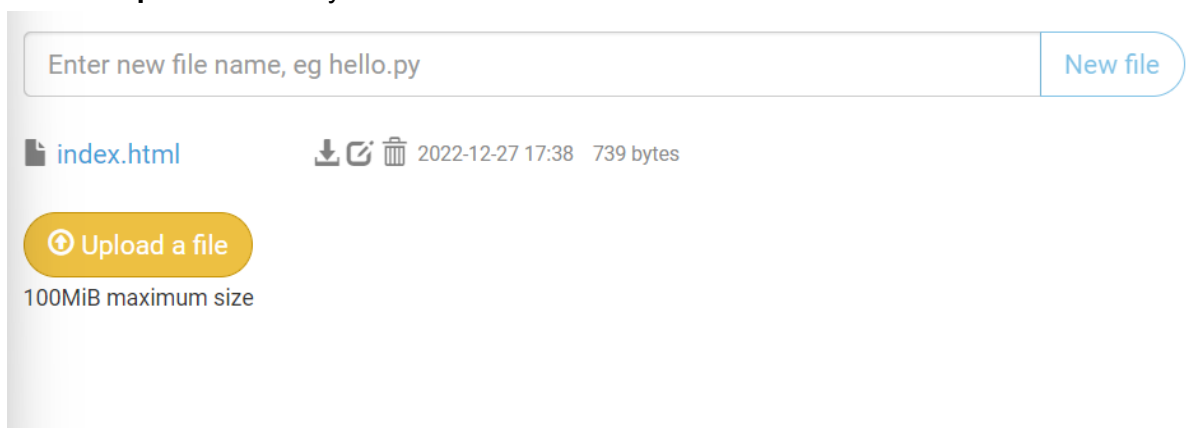
- Create **pythonanywhere** account

Step 2:

- Upload the necessary files in the **files** section (ensure that the main flask application file is named **flask_app.py**)



-
- In the **templates** directory



Step 3:

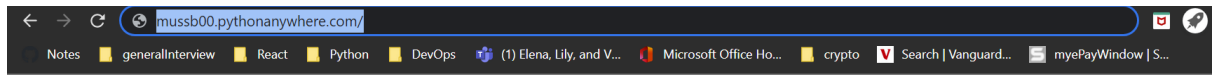
- Create a web app by clicking on the

[Dashboard](#) [Consoles](#) [Files](#) **Web** [Tasks](#) [Databases](#)

-
- Once created the web app should appear as so



-
- Finally the website should be hosted at the corresponding address



House Price Predictor

area

Area (in square feet) >

house age

House Age >

submit >

House price should be 68419.3

-