

An Overview of India in 2011 Census

1.21bn

Sum of Total Population

624M

Sum of Males

586M

Sum of Females

940

Sum of Females/ 1000Males

3.287M

Sum of Area in Km2

74%

Sum of Literacy

82%

Sum of Males Literacy

65%

Sum of Females Literacy

382

Sum of Peoples/ Km2

1.82T

Sum of GDP in USD

Expected Overview of India in 2021 Census

1.39bn

Sum of Total Population

724M

Sum of Males

669M

Sum of Females

925

Sum of Females/ 1000Males

3.287M

Sum of Area in Km2

78%

Sum of Literacy

84%

Sum of Males Literacy

72%

Sum of Females Literacy

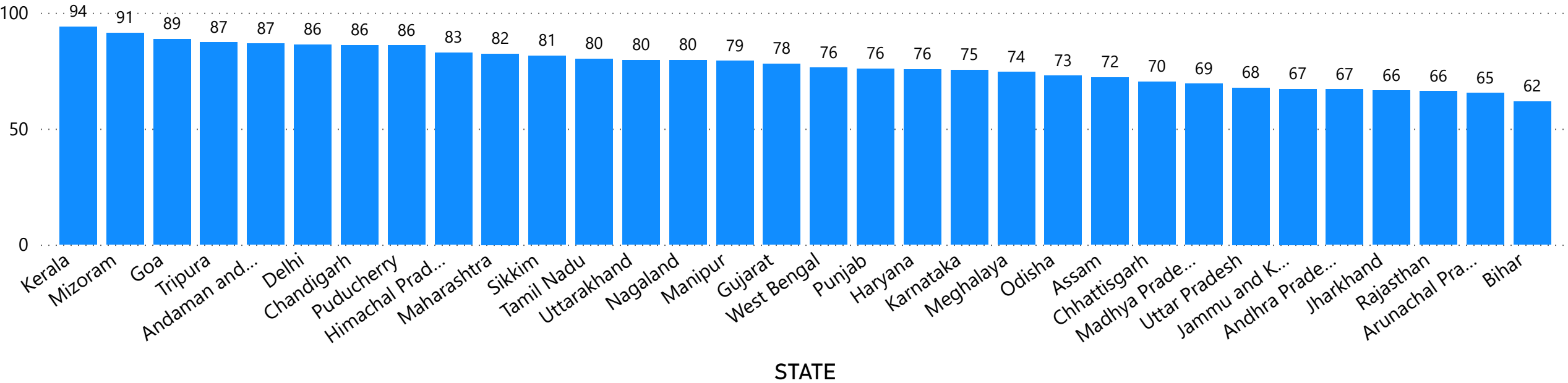
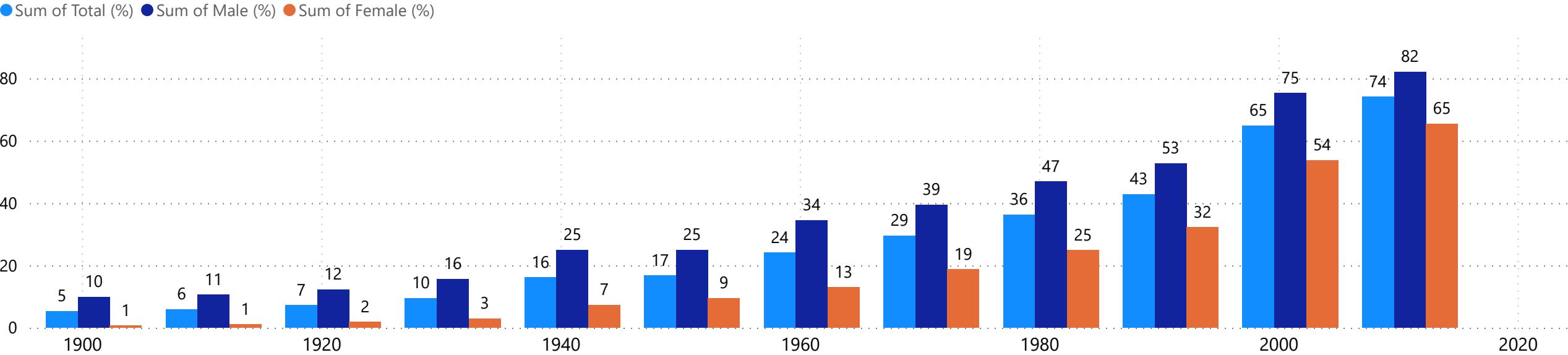
468

Sum of Peoples/ Km2

3.18T

Sum of GDP in USD

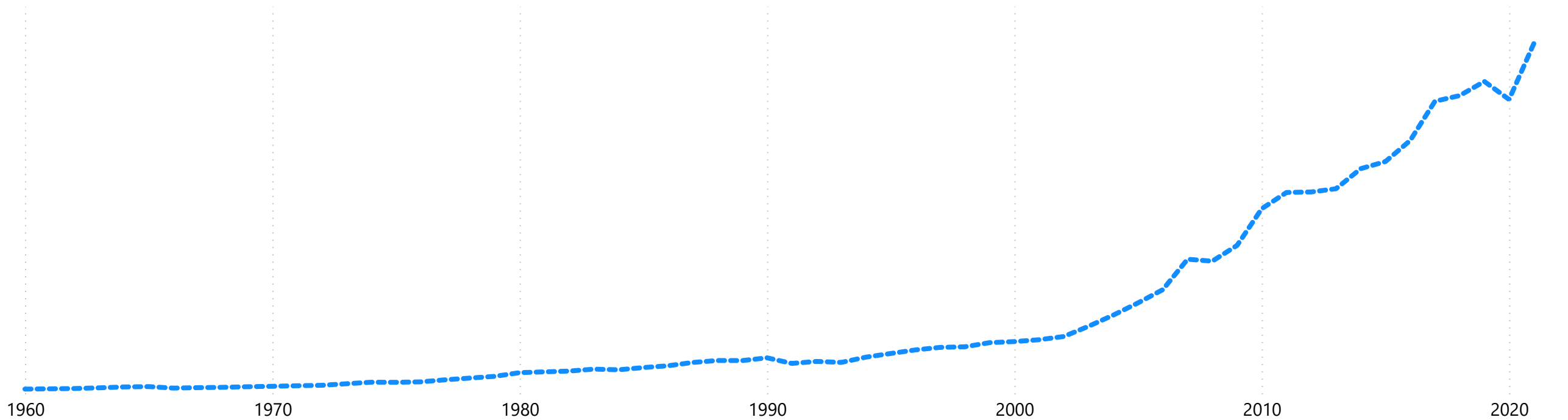
Literacy Rate by State/ UT

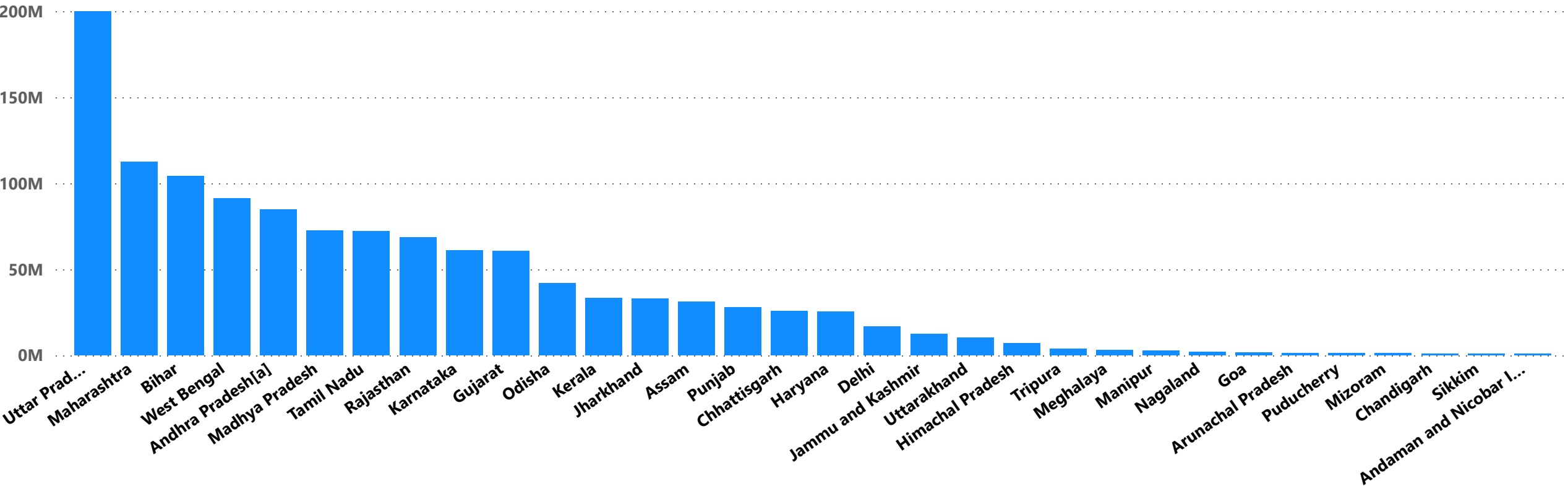


GDP Growth % by Year



GDP Growth in USD by Years





Population by Decades							
Religions	1951	1961	1971	1981	1991	2001	2011
Hinduism	0.841	0.8345	0.8273	0.823	0.8153	0.8046	0.800
Islam	0.098	0.1069	0.1121	0.1175	0.1261	0.1343	0.140
Christianity	0.023	0.0244	0.026	0.0244	0.0232	0.0234	0.020
Other/ No Rel	0.008	0.008	0.0041	0.0042	0.0044	0.008	0.010
Buddhism	0.0074	0.0074	0.007	0.007	0.0077	0.0077	0.010
Jainism	0.0046	0.0046	0.0048	0.0047	0.004	0.0041	0.000

