

ROAD ACCIDENT ANALYSIS

Total CY Casualties

195.7K

-11.9%

Total CY Accidents

144.4K

-11.7%

CY Fatal Casualties

1.5K

-35.6%

CY Serious Casualties

18.8K

-14.5%

CY Slight Casualties

124.1K

-10.8%

Casualties By Vehicle Type



Agricultural vehicle

399



Bike

15610



Bus

6573



Car

155804



Other

1446



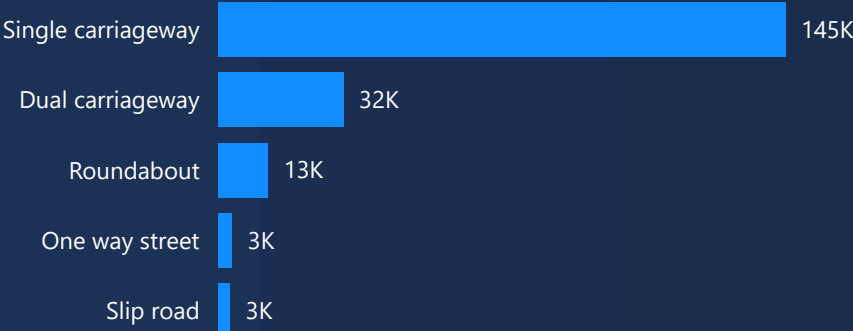
Van

15905

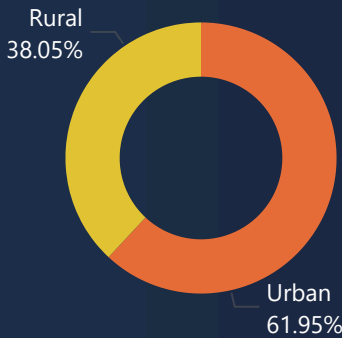
CY Casualties vs PY Casualties Monthly Trend



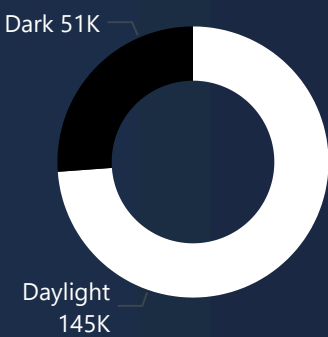
Casualties by Road_Type



CY Casualties by Urban/Rural



Casualties By Light Condition



Casualties By Location

