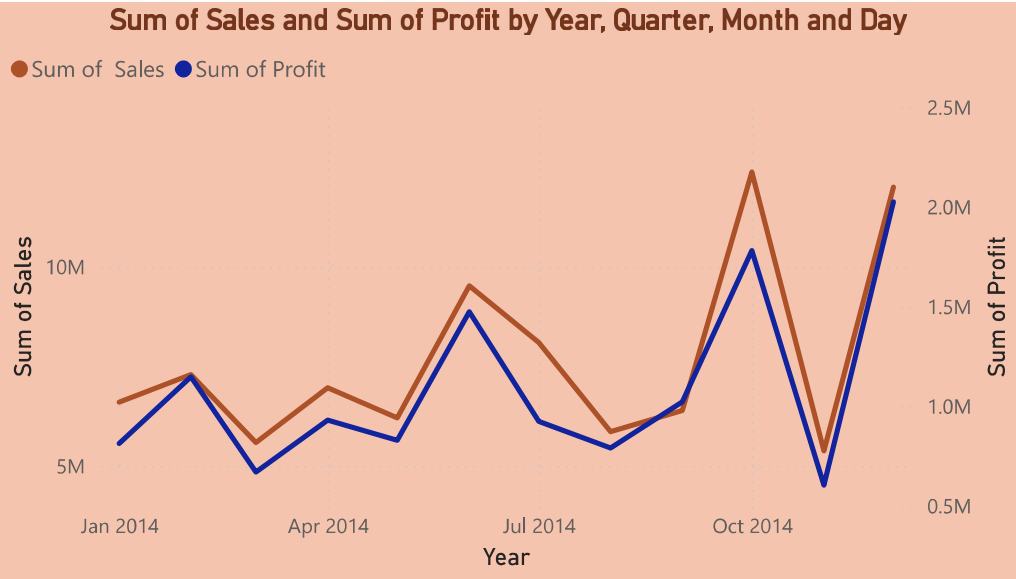


# Global Sales and Profit Report



Segment	Country	Product	Sum of S
Government	Canada	Paseo	2,868,5
Government	Mexico	Paseo	2,873,2
Government	France	Amarilla	1,993,8
Government	United States of America	Paseo	2,007,9
Government	France	Paseo	1,900,3
Government	Germany	Velo	1,810,1
Government	France	Velo	1,579,8
Government	Mexico	Carretera	1,662,4
Small Business	United States of America	Paseo	2,908,2
Total			92,311,0

Total Sales

92.31M

Total Sales

Total Profit

13.02M

Total Profit

Year, Quarter, Month

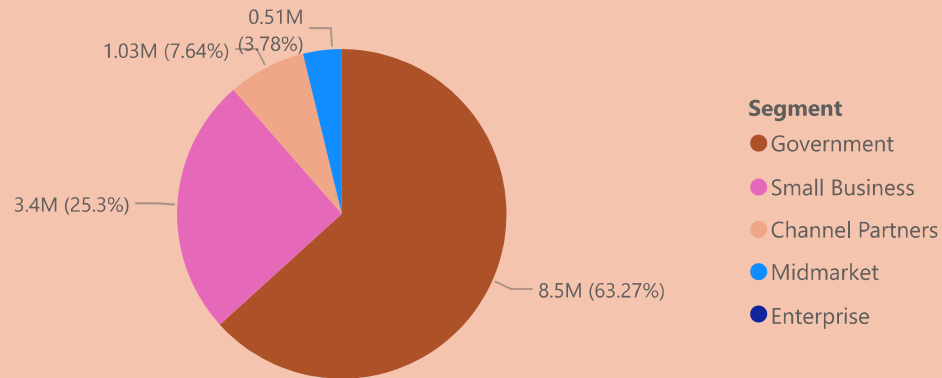
2013

2014

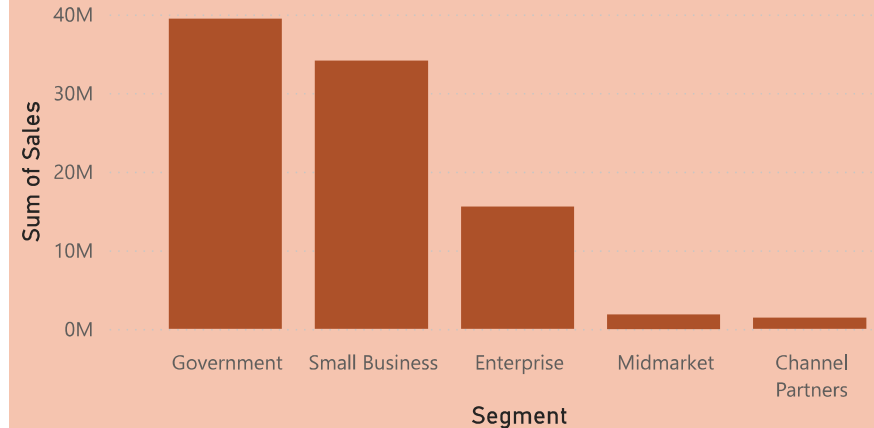


# Segment Wise Sales and Profit Analysis

Sum of Profit by Segment



Sum of Sales by Segment



Year, Quarter, Month

2013

2014

Country, Segment

Canada

Channel Partners

Enterprise

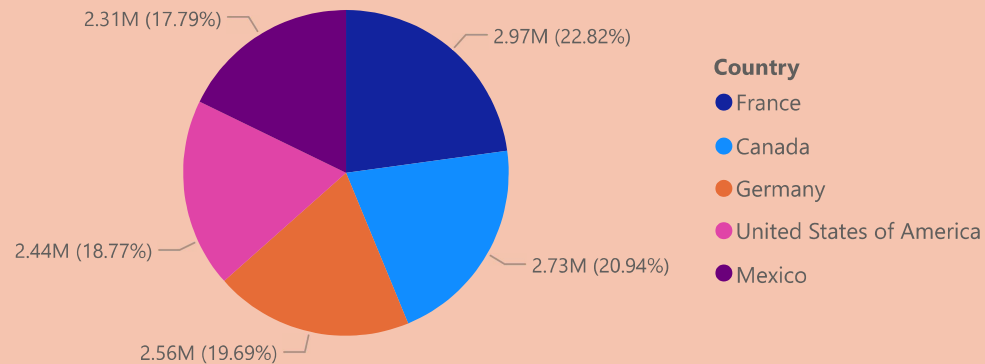
Segment	Sum of Profit
Government	8,501,527.89
Small Business	3,399,244.50
Channel Partners	1,026,913.86
Midmarket	508,339.63
Enterprise	-420,788.13
Total	13,015,237.75

Segment	Sum of Sales
Channel Partners	1,402,503.36
Enterprise	15,562,131.88
Government	39,418,575.39
Midmarket	1,835,639.63
Small Business	34,092,244.50
Total	92,311,094.75

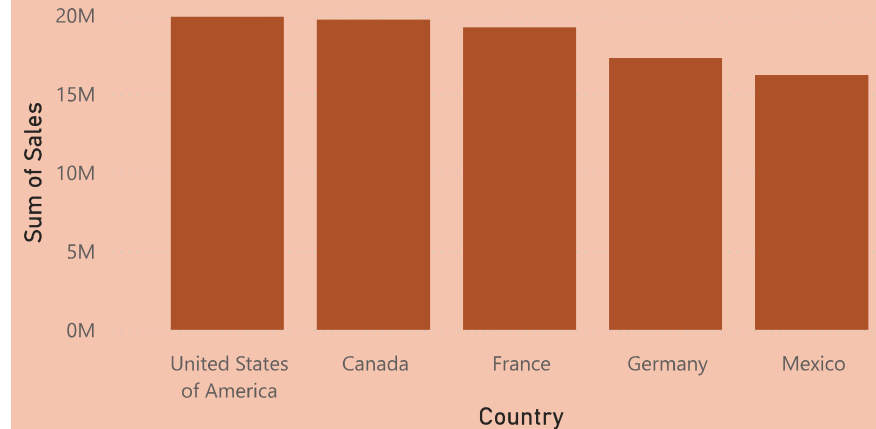


# Country Wise Sales and Profit Analysis

Sum of Profit by Country



Sum of Sales by Country



Year, Quarter, Month

2013

2014

Country, Segment

Canada

Channel Partners

Enterprise

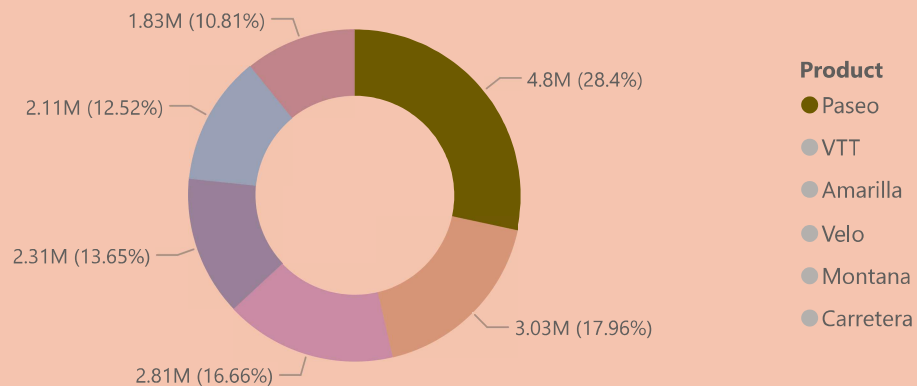
Country	Sum of Profit
France	2,969,688.61
Canada	2,725,557.11
Germany	2,562,169.35
United States of America	2,442,969.84
Mexico	2,314,852.85
Total	13,015,237.75

Country	Sum of Sales
United States of America	19,905,415.34
Canada	19,711,766.10
France	19,221,377.11
Germany	17,277,605.35
Mexico	16,194,930.85
Total	92,311,094.75

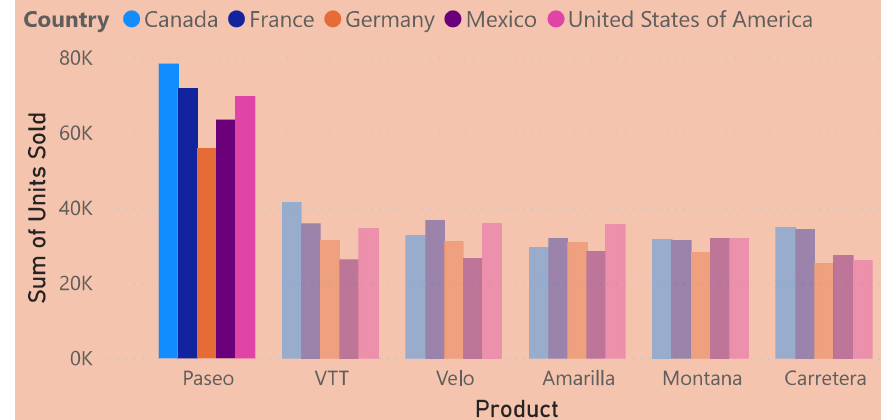


# Product Wise Sales and Profit Analysis

Sum of Profit by Product



Sum of Units Sold by Product and Country



Year, Quarter, Month

2013

2014

Product	Sum of Sales
Paseo	33,011,143.95
Total	33,011,143.95

Product	Country	Sum of Units Sold
Paseo	Canada	78,191.50
Paseo	France	71,606.00
Paseo	Germany	55,693.50
Paseo	Mexico	63,282.00
Paseo	United States of America	69,466.50
Total		338,239.50

Country, Segment

Canada

Channel Partners

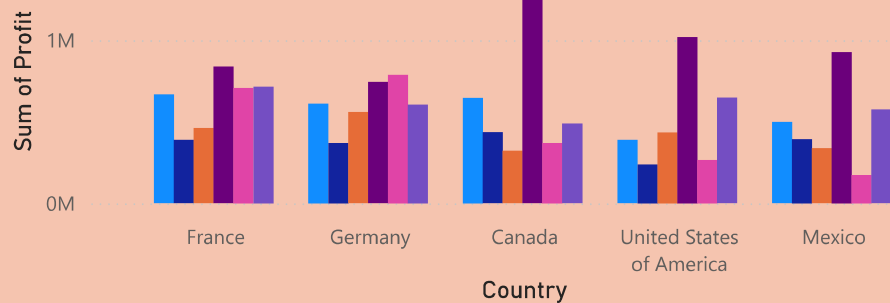
Enterprise



# Global Sales and Profit Analysis by Country,Segment and Product

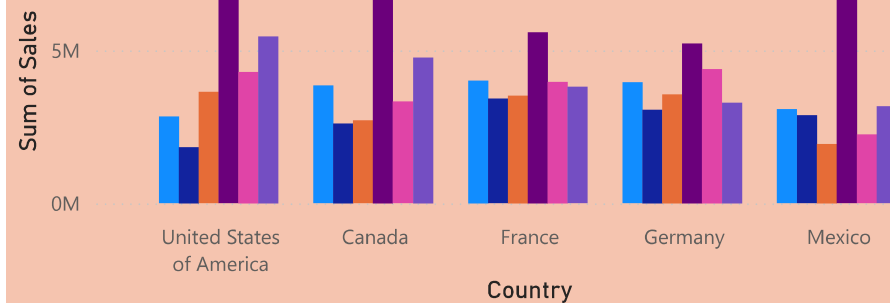
## Sum of Profit by Country and Product

Product Amarilla Carretera Montana Paseo Velo VTT



## Sum of Sales by Country and Product

Product Amarilla Carretera Montana Paseo Velo VTT



## Sum of Profit by Segment and Product

Product Amarilla Carretera Montana Paseo Velo VTT



## Sum of Sales by Segment and Product

Product Amarilla Carretera Montana Paseo Velo VTT

