

[OP-107] [\[Specifications\] The documentation is not clear and complete](#) Created: 08/Mar/23 Updated: 08/Mar/23 Resolved: 08/Mar/23

Status:	Done
Project:	OpenCart
Components:	None
Affects versions:	None
Fix versions:	Release 1 - Place an order

Type:	Bug	Priority:	High
Reporter:	Venera Nicolici	Assignee:	Venera Nicolici
Resolution:	Done	Votes:	0
Labels:	None		
Remaining Estimate:	Not Specified		
Time Spent:	Not Specified		
Original estimate:	Not Specified		

Issue links:	Relates
	relates to OP-1 Place an order In Progress
Rank:	0 i000hj:
Sprint:	OP Sprint 1 - Place an order
Preconditions:	The UI documentation available: http://docs.opencart.com/en-gb/store-front/
Steps to reproduce:	Review the requirements. http://docs.opencart.com/en-gb/store-front/ Expected results: All fields are clearly and completely described: type of field, type of data, length All buttons are clearly and completely described: type of buttons, functionality How to access every page is clearly and completely described: buttons, links, multiple ways Actual results: The documentation does not include these details
Severity:	Major

Description

1. The type of fields and the type of data are not specified in the documentation

Fields: Qty, First Name, Last Name, E-mail, Company, Address 1, Address 2, City, Post Code, Country, Region/State, Password, Shipping Method, Payment Method

2. The documentation does not specify the functionality of the buttons

Buttons: Add to cart, Refresh, Delete Product, Checkout

3. The way to access the pages is not fully described

Pages: Shopping Cart and Checkout

4. Not all fields are described: drop-down lists, check-box, radio buttons

Drop-down:

- Country
- Region / State
- Shipping Method
- Payment Method

Check-box:

- I wish to subscribe to the Your Store newsletter.
- I have read and agree to the [Privacy Policy](#)


Radio button:

- Register Account
- Guest Checkout

[OP-106] [\[Data\] For "Guest checkout" option in the checkout form, the "Continue" button does not save the account when all fields are completed](#) Created: 05/Mar/23 Updated: 31/Mar/23

Status:	In QA
Project:	OpenCart
Components:	None
Affects versions:	None
Fix versions:	Release 1 - Place an order

Type:	Bug	Priority:	Medium
Reporter:	Venera Nicolici	Assignee:	Venera Nicolici
Resolution:	Unresolved	Votes:	0
Labels:	None		
Remaining Estimate:	Not Specified		
Time Spent:	Not Specified		
Original estimate:	Not Specified		

Attachments:	 guest_all_BUG.png
Issue links:	Relates relates to OP-83 [S11] Verify that after entering data... In QA relates to OP-15 [Story 2] Checkout In Progress
Rank:	0 i00018:wzzzi
Sprint:	OP Sprint 2 - Place an order 2
Preconditions:	<ol style="list-style-type: none"> Product in shopping cart Checkout page opened "Guest checkout" radio button selected
Steps to reproduce:	<ol style="list-style-type: none"> Enter data in all fields: ana, meme, ana2@yahoo.com, alta, macilor 3, bloc 3, arad, 255255, Romania, Arad, Delivery address checked Press "Continue" blue button on the bottom of the page <p>Expected results:</p> <p>Validation message that the account has been saved</p> <p>Actual results:</p> <p>No action</p>
Severity:	Moderate


Description

When all data are entered in all fields and the “Guest Checkout” option is selected, the “Continue” button does not save the account

[OP-105] [\[Data\] For "Guest checkout" option in the checkout form, the "Continue" button does not save the account when all mandatory fields are completed](#) Created: 05/Mar/23 Updated: 31/Mar/23

Status:	In QA
Project:	OpenCart
Components:	None
Affects versions:	None
Fix versions:	Release 1 - Place an order

Type:	Bug	Priority:	Medium
Reporter:	Venera Nicolici	Assignee:	Venera Nicolici
Resolution:	Unresolved	Votes:	0
Labels:	None		
Remaining Estimate:	Not Specified		
Time Spent:	Not Specified		
Original estimate:	Not Specified		


Attachments:	 guest_BUG.png
Issue links:	Relates relates to OP-81 [S11] Verify that after entering data... In QA relates to OP-15 [Story 2] Checkout In Progress
Rank:	0 i00018:wzzz
Sprint:	OP Sprint 2 - Place an order 2
Preconditions:	<ol style="list-style-type: none"> Product in shopping cart Checkout page opened "Guest checkout" radio button selected
Steps to reproduce:	<ol style="list-style-type: none"> Enter data in all mandatory fields: ana, meme, ana@yahoo.com, stelelor 1, timisoara, 300255, Romania, Timis, Delivery address checked Press "Continue" blue button on the bottom of the page <p>Expected results:</p> <p>Validation message that the account has been saved</p> <p>Actual results:</p> <p>No action</p>
Severity:	Moderate

Description

When all data are entered in all mandatory fields and the “Guest Checkout” option is selected, the “Continue” button does not save the account

[OP-104] [Data] "Password" field in the checkout form accepts more than 20 characters Created: 05/Mar/23 Updated: 31/Mar/23	
Status:	In QA
Project:	OpenCart
Components:	None
Affects versions:	None
Fix versions:	Release 1 - Place an order

Type:	Bug	Priority:	Medium
Reporter:	Venera Nicolici	Assignee:	Venera Nicolici
Resolution:	Unresolved	Votes:	0
Labels:	None		
Remaining Estimate:	Not Specified		
Time Spent:	Not Specified		
Original estimate:	Not Specified		





Attachments:	 password_21char_BUG.png
Issue links:	Relates
	relates to OP-129 [S8] Verify that "Password" field in ... In QA
	relates to OP-15 [Story 2] Checkout In Progress
Rank:	0 i00018:wzzy
Sprint:	OP Sprint 2 - Place an order 2
Preconditions:	<ol style="list-style-type: none"> Product in shopping cart Checkout page opened
Steps to reproduce:	<ol style="list-style-type: none"> Enter data in "Password" field, 21 characters: (09__00kc ,;daoiwa9k1 Press "Continue" blue button on the bottom of the page
	Expected results:
	Error message under the field, when 21 characters is entered
	Actual results:
	Data accepted , when 21 characters is entered
Severity:	Moderate

Description

The field "Password" accepts more than 20 characters

[OP-103] [Data] "City" field in the checkout form does not accept 128 characters Created: 05/Mar/23 Updated: 31/Mar/23	
Status:	In QA
Project:	OpenCart
Components:	None
Affects versions:	None
Fix versions:	Release 1 - Place an order

Type:	Bug	Priority:	Medium
Reporter:	Venera Nicolici	Assignee:	Venera Nicolici
Resolution:	Unresolved	Votes:	0
Labels:	None		
Remaining Estimate:	Not Specified		
Time Spent:	Not Specified		
Original estimate:	Not Specified		

Attachments:	 city_128char.png  city_128specialChar.png  city_129char.png  city_129specialChar.png		
Issue links:	city_33char.png		
	Relates		
	relates to	OP-61	[S8] Verify that the superior limit f...
	relates to	OP-15	[Story 2] Checkout
Rank:	0 i00018:wzzr		
Sprint:	OP Sprint 2 - Place an order 2		
Preconditions:	<ol style="list-style-type: none">Product in shopping cartCheckout page opened		
Steps to reproduce:	<ol style="list-style-type: none">Enter data in “City” field: 128 characters, containing special characters: Bsbsad7(09__00kc ;,daoiwa9kmMMXvxcnnc7&776[[qwkd fsnku89wqedox.;,DASKnjbgt y&n4521698D45XZCJNWQPress “Continue” blue button on the bottom of the pagePress F5 key (refresh)Enter data in “City” field: 32 characters, containing special characters: Bsbsad7(09__00kc ;,daoiwaPress “Continue” blue button on the bottom of the pagePress F5 key (refresh)Enter data in “City” field: 33 characters, containing special characters: Bsbsad7(09__00kc ;,daoiwaPress “Continue” blue button on the bottom of the page		
	Expected results:		
	The data is accepted, when 128 characters (including spacial characters) is entered		

	The data is accepted, when 32 characters (including spacial characters) is entered
	Error message under the field, when 33 characters (including spacial characters) is entered
	Actual results:
	Error message under the field, when 128 characters (including spacial characters) is entered
	Data accepted , when 32 characters (including spacial characters) is entered
	Error message under the field, when 33 characters (including spacial characters) is entered
Severity:	Moderate

Description

The field "City" accepts only a maximum of 32 characters, instead of 128

[OP-102] [\[Data\] "Address 1" field in the checkout form does not accept 128 characters, containing special characters](#) Created: 04/Mar/23 Updated: 31/Mar/23

Status:	In QA
Project:	OpenCart
Components:	None
Affects versions:	None
Fix versions:	Release 1 - Place an order

Type:	Bug	Priority:	Medium
Reporter:	Venera Nicolici	Assignee:	Venera Nicolici
Resolution:	Unresolved	Votes:	0
Labels:	None		
Remaining Estimate:	Not Specified		
Time Spent:	Not Specified		
Original estimate:	Not Specified		

Attachments:  Address1-120char.png  Address1_char_BUG.png

Issue links:	Relates		
	relates to	OP-57	[S8] Verify that the superior limit f...
	relates to	OP-15	[Story 2] Checkout
Rank:	0 i00018:wzzi		
Sprint:	OP Sprint 2 - Place an order 2		
Preconditions:	<ol style="list-style-type: none">1. Product in shopping cart2. Checkout page opened		
Steps to reproduce:	<ol style="list-style-type: none">1. Enter data in "Address 1" field: 128 characters, containing special characters: Bsbsad7(09__00kc,;daoiwa9kmMMXvxcncnnc7&776[[qwkd fsnku89wqedox.;;,DASKnjbgt y&n4521698D45XZCJNWQPS090AD2. Press "Continue" blue button on the bottom of the page3. Press F5 key (refresh)4. Enter data in "Address 1" field: 120 characters, containing special characters: Bsbsad7(09__00kc,;daoiwa9kmMMXvxcncnnc7&776[[qwkd fsnku89wqedox.;;,DASKnjbgt y&n4521698D45XZCJNWQ5. Press "Continue" blue button on the bottom of the page <p>Expected results:</p> <p>The data is accepted, when 128 characters (including spacial characters) is entered</p> <p>Data accepted , when 120 characters (including spacial characters) is entered</p>		

	Actual results: Error message under the field, when 128 characters (including spacial characters) is entered Data accepted , when 120 characters (including spacial characters) is entered
Severity:	Moderate


Description

The field “Address 1” accepts maximum 128 characters, but when special characters are entered, the maximum number of characters are 120



[OP-101] [UI] The shopping cart black button has invisible text when mouse hover Created: 04/Mar/23 Updated: 31/Mar/23	
Status:	In QA
Project:	OpenCart
Components:	None
Affects versions:	None
Fix versions:	Release 1 - Place an order

Type:	Bug	Priority:	Lowest
Reporter:	Venera Nicolici	Assignee:	Venera Nicolici
Resolution:	Unresolved	Votes:	0
Labels:	None		
Remaining Estimate:	Not Specified		
Time Spent:	Not Specified		
Original estimate:	Not Specified		

Attachments:	 black button_BUG.png
Issue links:	Relates relates to OP-44 [S11] Verify that pressing the "Check... Done
Rank:	0 i00018:wzz
Sprint:	OP Sprint 2 - Place an order 2
Preconditions:	https://demo.opencart.com is opened
Steps to reproduce:	Hover the mouse on the black button with shopping cart Expected results: The button is changing its look, but the writing is still visible Actual results: The writing becomes invisible
Severity:	Low


Description
When the mouse is on the black button for shopping cart, the writing is invisible

[OP-100] [\[Invalid data\] Validation message when "0" value is entered for quantity in a product page](#)

Created: 03/Mar/23 Updated: 31/Mar/23

Status:	In QA
Project:	OpenCart
Components:	None
Affects versions:	None
Fix versions:	Release 1 - Place an order

Type:	Bug	Priority:	Medium
Reporter:	Venera Nicolici	Assignee:	Venera Nicolici
Resolution:	Unresolved	Votes:	0
Labels:	None		
Remaining Estimate:	Not Specified		
Time Spent:	Not Specified		
Original estimate:	Not Specified		

Attachments:	 zero_error_BUG.png
Issue links:	Relates relates to OP-34 [S2] Verify that a product is not add... In QA relates to OP-14 [Story 1] Adding to shopping cart In Progress
Rank:	0 i00018:wzy
Sprint:	OP Sprint 2 - Place an order 2
Preconditions:	A product page is opened (Nikon D300)
Steps to reproduce:	1. Enter "0" in quantity field 2. Press "Add to cart" button Expected results: An error message (red) is displayed on the upper right corner Actual results: A validation message (green) is displayed on the upper right corner
Severity:	Moderate

Description


When "0" value is entered for quantity and the the "Add to cart" button is pressed, a validation message appears (instead of an error message)



[OP-99] [\[Invalid data\] The product is added to cart even when the delivery date is in the past](#) Created: 03/Mar/23 Updated: 31/Mar/23

Status:	In QA
Project:	OpenCart
Components:	None
Affects versions:	None
Fix versions:	Release 1 - Place an order

Type:	Bug	Priority:	Medium
Reporter:	Venera Nicolici	Assignee:	Venera Nicolici
Resolution:	Unresolved	Votes:	0
Labels:	None		
Remaining Estimate:	Not Specified		
Time Spent:	Not Specified		
Original estimate:	Not Specified		

Attachments:	 delivery_date_BUG.png
Issue links:	Relates
	relates to OP-31 [S8] Verify that a product is not add... In QA
	relates to OP-14 [Story 1] Adding to shopping cart In Progress
Rank:	0 i00018:wzx
Sprint:	OP Sprint 2 - Place an order 2
Preconditions:	A product page with delivery date is opened (HP LP3065)
Steps to reproduce:	<ol style="list-style-type: none">1. Enter a date in the past for delivery date: 2011-04-222. Press "Add to cart" button <p>Expected results: An error message (red) is displayed on the upper right corner</p> <p>Actual results: The product is added to cart, with past delivery date</p>
Severity:	Moderate


Description

When on a product page that has an available option regarding delivery date, if the entered delivery date is in the past, though the product is added to the cart



[OP-98] [Invalid data] Validation message when special characters are entered for quantity in a product page Created: 03/Mar/23 Updated: 31/Mar/23	
Status:	In QA
Project:	OpenCart
Components:	None
Affects versions:	None
Fix versions:	Release 1 - Place an order

Type:	Bug	Priority:	Low
Reporter:	Venera Nicolici	Assignee:	Venera Nicolici
Resolution:	Unresolved	Votes:	0
Labels:	None		
Remaining Estimate:	Not Specified		
Time Spent:	Not Specified		
Original estimate:	Not Specified		

Attachments:	 special_qty_BUG.png
Issue links:	Relates
	relates to OP-29 [S2] Verify that a product is not add... In QA
	relates to OP-14 [Story 1] Adding to shopping cart In Progress
Rank:	0 i00018:wzv
Sprint:	OP Sprint 2 - Place an order 2
Preconditions:	A product page is opened (iMac)
Steps to reproduce:	<p>1. Enter special characters in quantity field: &_ 2. Press "Add to cart" button</p> <p>Expected results: An error message (red) is displayed on the upper right corner</p> <p>Actual results: A validation message (green) is displayed on the upper right corner</p>
Severity:	Low

Description

When on a product page, special characters are entered for quantity (instead numbers), a validation message appears




[OP-97] [\[Invalid data\] Validation message when letters are entered for quantity in a product page](#)

Created: 03/Mar/23 Updated: 31/Mar/23

Status:	In QA
Project:	OpenCart
Components:	None
Affects versions:	None
Fix versions:	Release 1 - Place an order

Type:	Bug	Priority:	Low
Reporter:	Venera Nicolici	Assignee:	Venera Nicolici
Resolution:	Unresolved	Votes:	0
Labels:	None		
Remaining Estimate:	Not Specified		
Time Spent:	Not Specified		
Original estimate:	Not Specified		

Attachments:	 letter_quantity_BUG.png
Issue links:	Relates relates to OP-28 [S2] Verify that a product is not add... In QA relates to OP-14 [Story 1] Adding to shopping cart In Progress
Rank:	0 i00018:wzr
Sprint:	OP Sprint 2 - Place an order 2
Preconditions:	A product page is opened (iMac)
Steps to reproduce:	1. Enter letters in quantity field: abc 2. Press "Add to cart" button Expected results: An error message (red) is displayed on the upper right corner Actual results: A validation message (green) is displayed on the upper right corner
Severity:	Low


Description

When on a product page, letters are entered for quantity (instead numbers), a validation message appears



[OP-95] [Invalid data] Validation message of a product added to cart, when a decimal number is entered for quantity Created: 03/Mar/23 Updated: 29/Mar/23	
Status:	In QA
Project:	OpenCart
Components:	None
Affects versions:	None
Fix versions:	Release 1 - Place an order

Type:	Bug	Priority:	Medium
Reporter:	Venera Nicolici	Assignee:	Venera Nicolici
Resolution:	Unresolved	Votes:	0
Labels:	None		
Remaining Estimate:	Not Specified		
Time Spent:	Not Specified		
Original estimate:	Not Specified		

Attachments:	 decimal_BUG.png
Issue links:	Relates relates to OP-26 [S2] Verify that a product is not add... In QA relates to OP-14 [Story 1] Adding to shopping cart In Progress
Rank:	0 i00018:wz
Sprint:	OP Sprint 2 - Place an order 2
Preconditions:	A product page is opened (Nikon D300)
Steps to reproduce:	1. Enter a decimal value in quantity field: 1.3 2. Press "Add co cart" button Expected results: An error message is displayed (red message in the right upper part of the page) Actual results: An validation message appears, that the product was added to cart (green message in the right upper part of the page)
Severity:	Moderate



Description

When a decimal number is entered as quantity for a product (invalid data) and the "Add to cart" button is pressed, a validation message appears

[OP-94] [\[Invalid data\] Product added to cart when a decimal number is entered for quantity](#) Created: 03/Mar/23 Updated: 29/Mar/23

Status:	In QA
Project:	OpenCart
Components:	None
Affects versions:	None
Fix versions:	Release 1 - Place an order

Type:	Bug	Priority:	Medium
Reporter:	Venera Nicolici	Assignee:	Venera Nicolici
Resolution:	Unresolved	Votes:	0
Labels:	None		
Remaining Estimate:	Not Specified		
Time Spent:	Not Specified		
Original estimate:	Not Specified		

Attachments:	 decimal.png  decimal_cart_BUG.png
Issue links:	Relates relates to OP-26 [S2] Verify that a product is not add... In QA relates to OP-14 [Story 1] Adding to shopping cart In Progress
Rank:	0 i00018:wy
Sprint:	OP Sprint 2 - Place an order 2
Preconditions:	A product page is opened (Nikon D300)
Steps to reproduce:	1. Enter a decimal value in quantity field: 1.3 2. Press "Add co cart" button 3. Verify the shopping cart Expected results: The product is not added to cart Actual results: The product is added to cart
Severity:	Moderate

Description


When a decimal number is entered as quantity for a product and the the "Add to cart" button is pressed, the product is actually added to shopping cart, and the decimal number is rounded for quantity

[OP-93] [\[Mandatory field\] No value in "Qty" field on a product page returns a validation message](#)

Created: 02/Mar/23 Updated: 31/Mar/23

Status:	In QA
Project:	OpenCart
Components:	None
Affects versions:	None
Fix versions:	Release 1 - Place an order

Type:	Bug	Priority:	Low
Reporter:	Venera Nicolici	Assignee:	Venera Nicolici
Resolution:	Unresolved	Votes:	0
Labels:	None		
Remaining Estimate:	Not Specified		
Time Spent:	Not Specified		
Original estimate:	Not Specified		

Attachments:	 emptyQty_BUG.png
Issue links:	Relates relates to OP-23 [S9] Verify that quantity field in th... In QA relates to OP-14 [Story 1] Adding to shopping cart In Progress
Rank:	0 i00018:wx
Sprint:	OP Sprint 2 - Place an order 2
Preconditions:	A product page is opened (iPhone)
Steps to reproduce:	<ol style="list-style-type: none">1. Empty the "Qty" field, which by default contains value "1"2. Press "Add to cart" button <p>Expected result:</p> <p>An error message is displayed.</p> <p>Actual result:</p> <p>A validation message appears, to confirm that the product was added to the cart.</p>
Severity:	Low

Description

When the quantity field on a product page is empty and then the product is added to the cart, a validation message appears, indicating that the product is successfully added to cart



Generated at Fri Mar 31 16:12:54 UTC 2023 by Venera Nicolici using Jira 1001.0.0-SNAPSHOT#100221-sha1:57c27f3e28a328c58c8541d13bf49c90e2fbda0e.