

Top 10 Languages Worked With

Respondent (Sum)

Language	Count
JavaScript	8,687.00
HTML/CSS	7,830.00
SQL	7,106.00
Bash/Shell	4,642.00
Python	4,542.00
Java	4,506.00
C#	4,288.00
TypeScript	3,232.00
PHP	2,913.00
C++	1,946.00

Number of Respondents (Count)

DatabaseWorkedWith	Count
MySQL	5,469
PostgreSQL	4,110
Microsoft SQL Server	4,097
SQLite	3,248
MongoDB	3,016
Redis	2,508
Elasticsearch	1,954
Oracle	1,744
MariaDB	1,709
Firebase	1,314

[illegible]

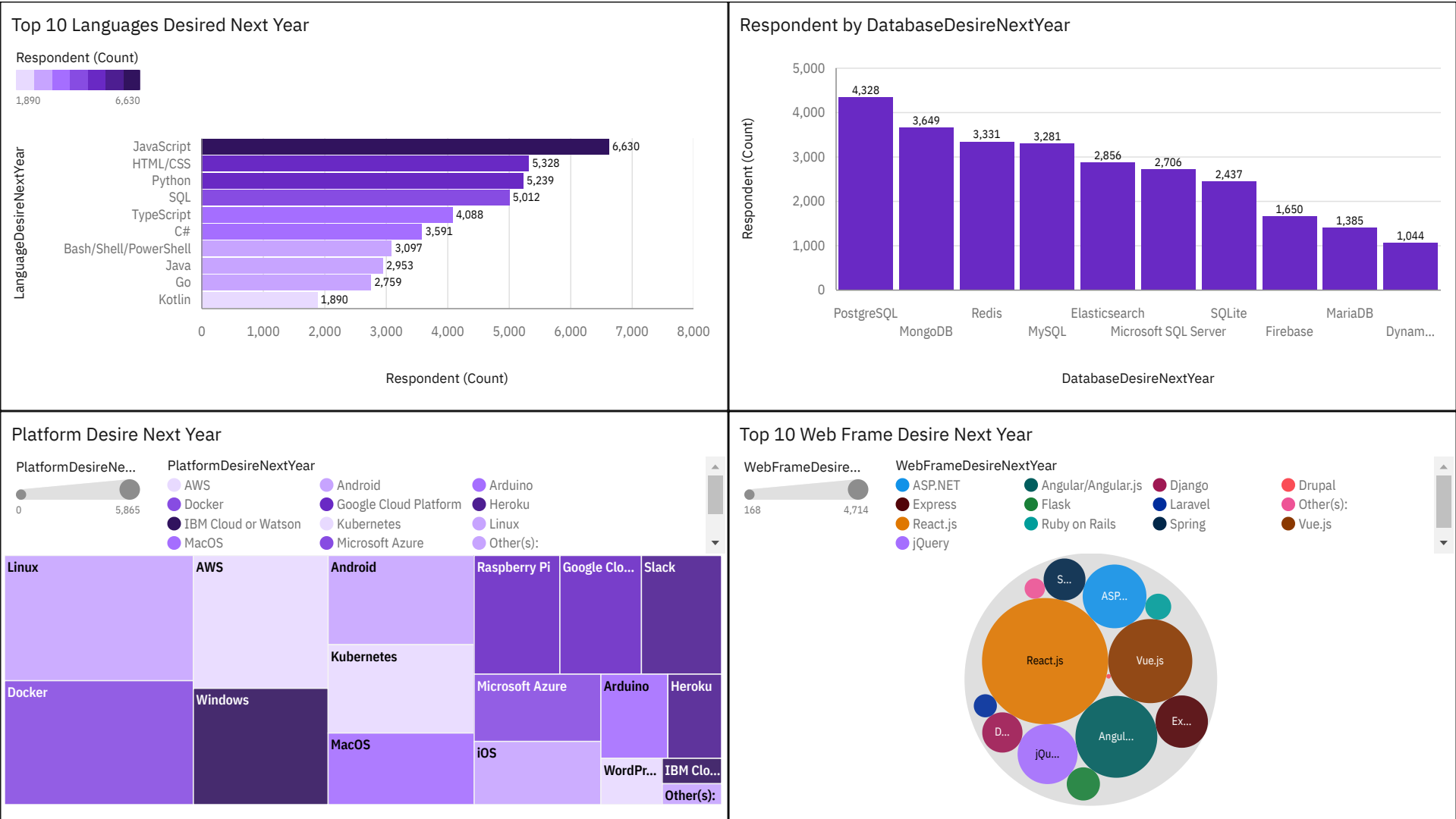
WebFrameWorkedWith

291 4,629

WebFrameWorkedWith

- ASP.NET
- Angular/Angular.js
- Django
- Drupal
- Express
- Flask
- Laravel
- Other(s):
- React.js
- Ruby on Rails
- Spring
- jQuery
- Vue.js

Future Technology Trend



Platform Desire Next Year

PlatformDesireNe...

0

5,865

PlatformDesireNextYear

AWS

Docker

IBM Cloud or Watson

MacOS

Android

Google Cloud Platform

Kubernetes

Microsoft Azure

Arduino

Heroku

Linux

Other(s):

Linux

AWS

Android

Raspberry Pi

Google Clo...

Slack

Docker

Windows

Kubernetes

Microsoft Azure

Arduino

Heroku

iOS

WordPr...

IBM Clo...

Other(s):

Top 10 Web Frame Desire Next Year

WebFrameDesire...

168

4,714

WebFrameDesireNextYear

ASP.NET

Angular/Angular.js

Django

Drupal

Express

Flask

Laravel

Other(s):

React.js

Ruby on Rails

Spring

Vue.js

jQuery

React.js

Vue.js

Angul...

jQuery

ASP...

Express

Django

Flask

Ruby on Rails

Spring

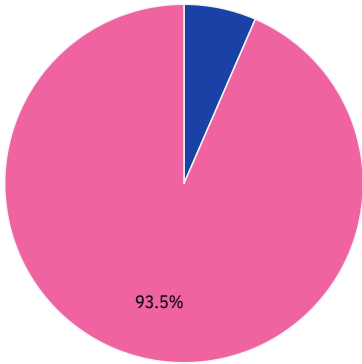
Drupal

Other(s):

Demographics

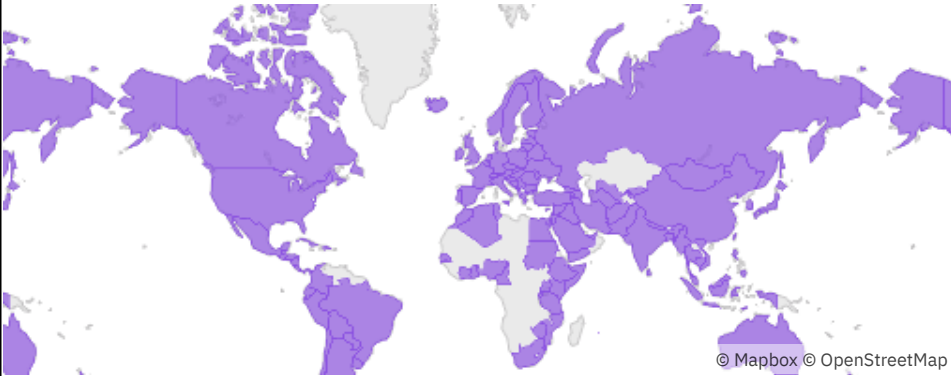
Respondent by Gender

Gender
● Woman ● Man

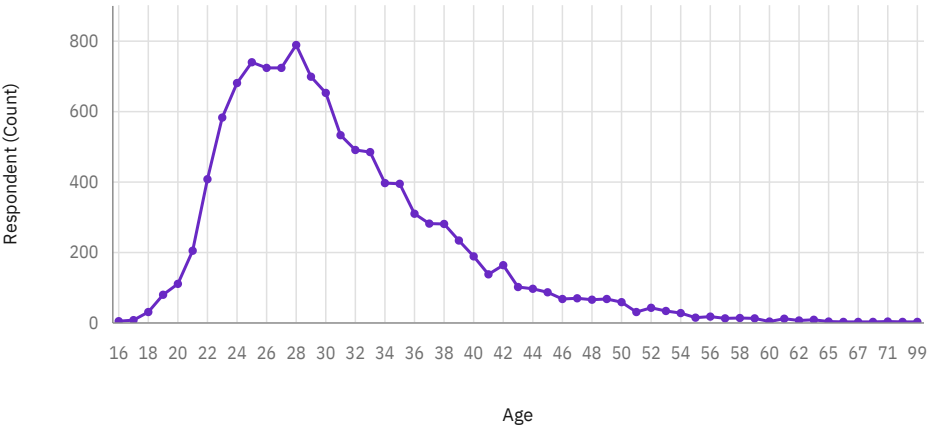


Respondent Count for Countries

Country (Count)



Respondent by Age



Education Level by Gender

