

Sales

Profit

Report



118,73 Mi

Total de Vendas

1,13 Mi

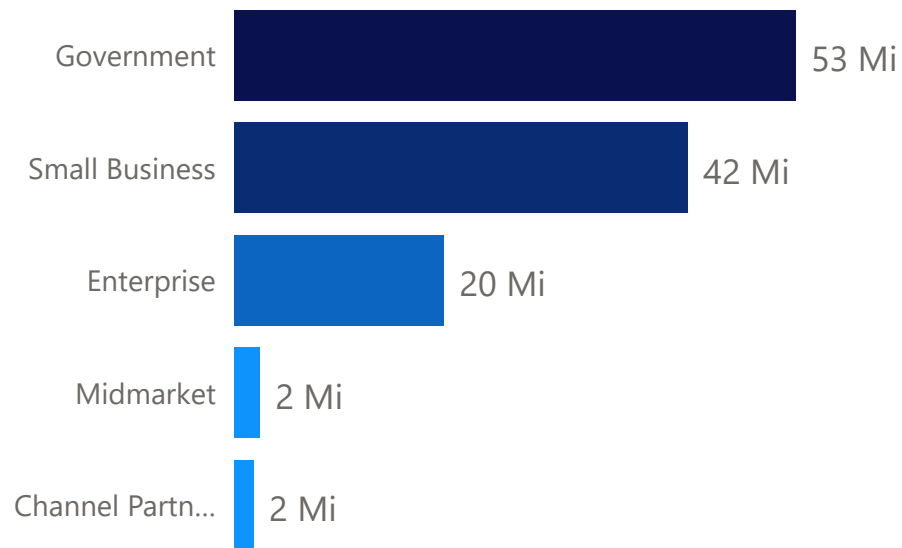
Unidades Vendidas

Visão Segmento

Visão Produto

Sales x Segment

Soma de Sales 1,80 Mi 52,50 Mi



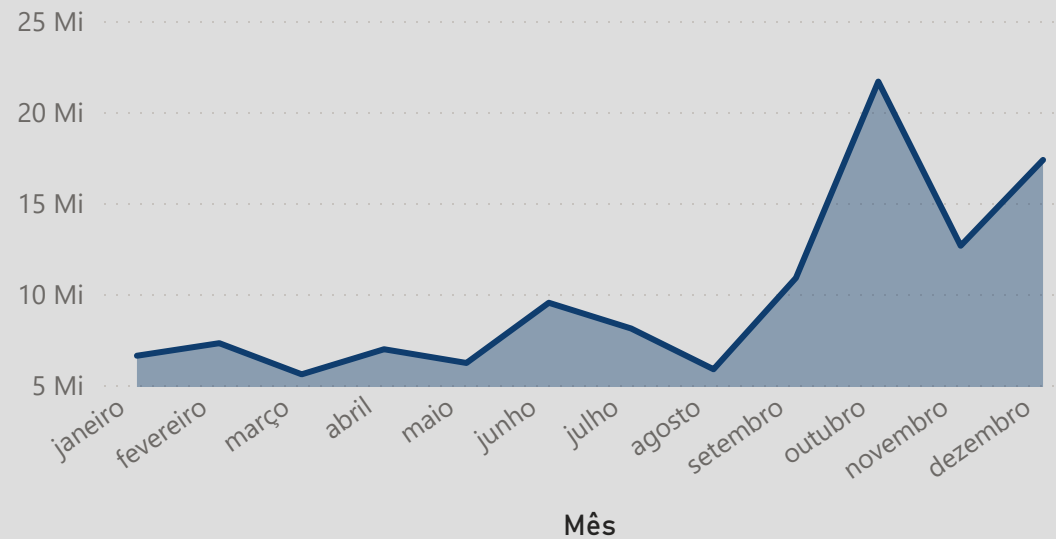
Selecione a

01/09/2013

01/12/2014



Vendas por Período



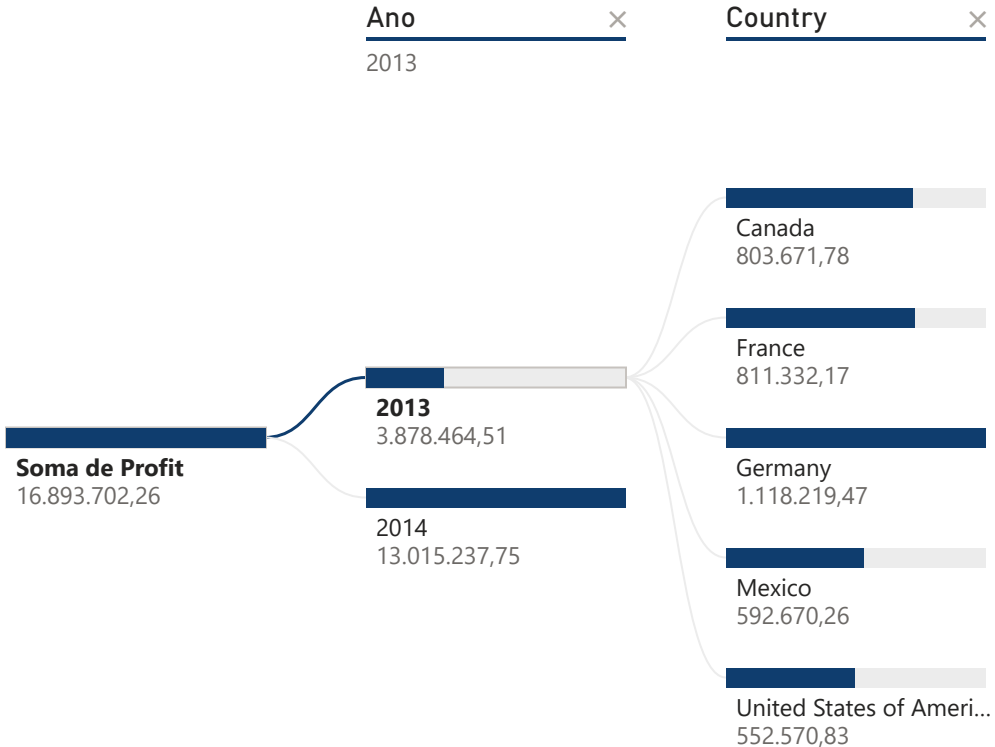
Trimestre	2013	2014	Total
Trim 1		19.492.152,94	19.492.152,94
Trim 2		22.693.879,95	22.693.879,95
Trim 3	4.484.000,03	20.366.239,84	24.850.239,87
Trim 4	21.931.255,48	29.758.822,02	51.690.077,50
Total	26.415.255,51	92.311.094,75	118.726.350,26

Lucro Detalhado


Home Page

2013

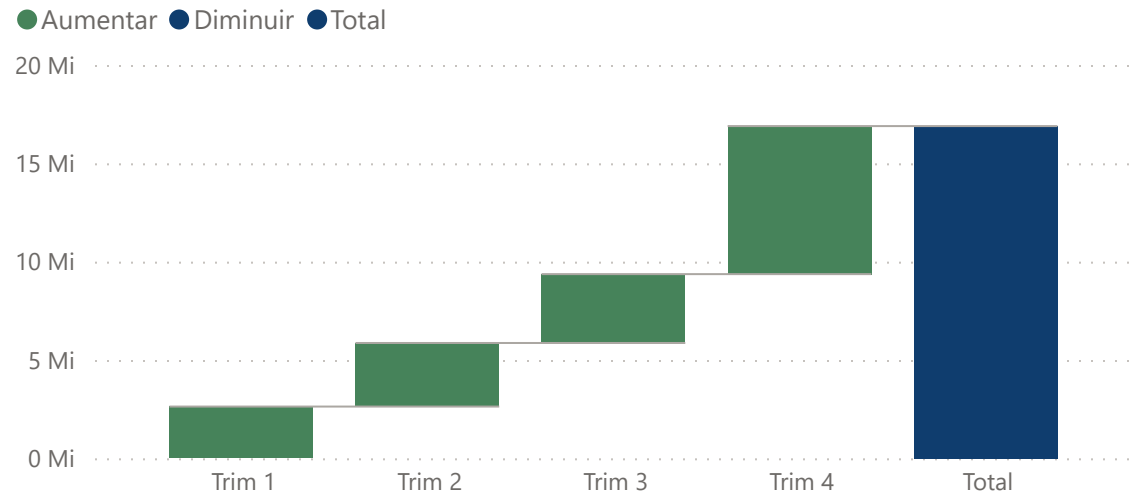
2014



Soma de Profit por Segment

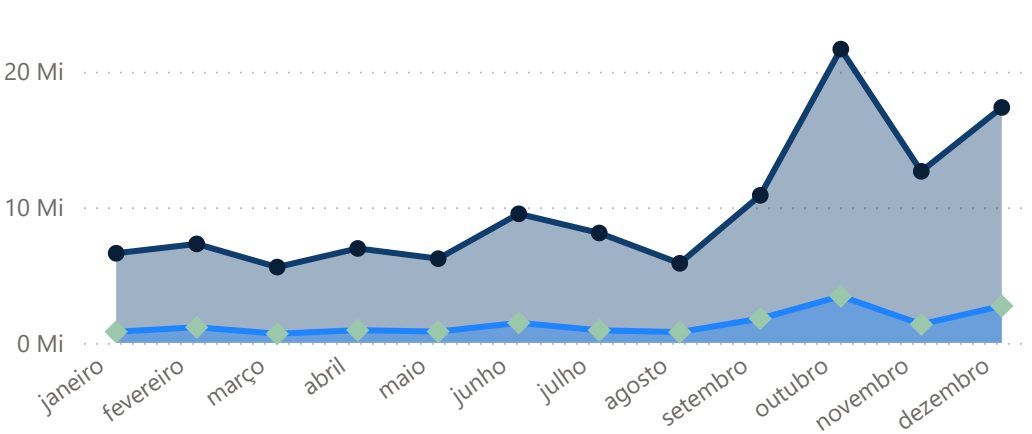


Soma de Profit por Trimestre



Vendas por Período

● Soma de Sales ◆ Soma de Profit



Trimestre	2013	2014	Total
Trim 4	3.114.861,48	4.412.352,02	7.527.213,50
Trim 3	763.603,03	2.738.064,34	3.501.667,37
Trim 2		3.232.378,45	3.232.378,45
Trim 1		2.632.442,94	2.632.442,94
Total	3.878.464,51	13.015.237,75	16.893.702,26

Vendas e Gross x Período

● Soma de Sales ● Soma de Gross Sales

