

PRODUCT CATEGORY PREDICTION ANALYSIS

Average Model Confidence

79.66%

Predicted_Categ...

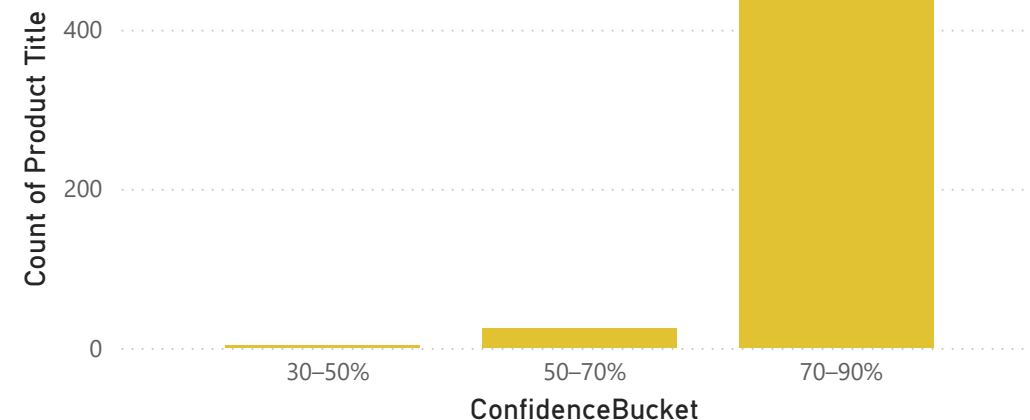
- ☐ Beauty
- ☐ Books
- ☐ Clothing

Most Common Predicted Category

MostCommonCategory

Sports

Prediction Confidence Distribution



Confidence %

Prediction_Confidence

33.63%

89.02%

Review_Flag

- ☐ False
- ☐ True

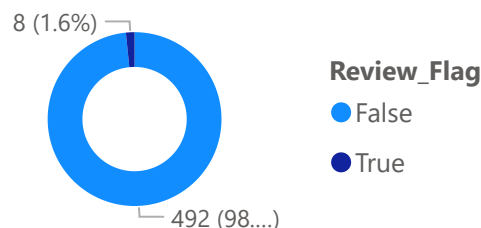
Total Products

500

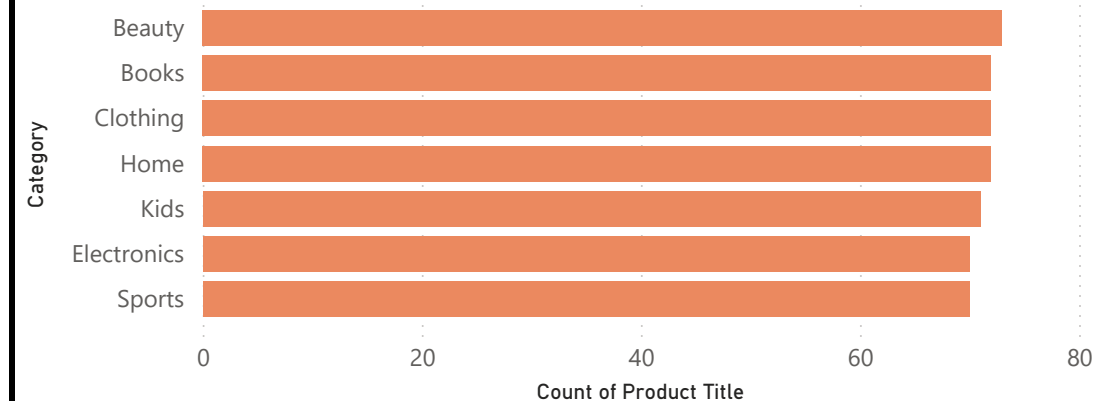
Total Low Confidence Prediction

8

Review Flag Ratio (Confidence < 60%)



No.of Products by Predicted Category



Detail View

Product Title	Predicted_Category	Sum of Prediction_Confidence	Review_Flag
Affordable Bedding for Home	Home	162.79%	False
Affordable Biography for Books	Books	167.55%	False
Affordable Blazer for Clothing	Clothing	160.38%	False
Affordable Camera for Electronics	Electronics	145.95%	False
Affordable Chair for Home	Home	166.95%	False
Total		39,831.03%	